Reel Catalog

Hose, cord and cable reels







Why use hose reels?

Why use hose reels? Because they make hose handling more efficient and safer. Your hoses, cables and cords will last up to five times longer. You will improve hose management, which decreases labor costs. Your chances of injuries from tripping

hazards will decrease, which saves lost work time, medical bills and higher insurance. You also save the expense and time to replace expensive hoses, cables and cords that get run over by fork lifts and other vehicles.



Series 7000 - Photo courtesy of Sage Oil Vac

Five reasons why hose reels add value




Improve efficiencyHoses, cable and cords are where you want/need them.



Increase safetyReduce tripping accidents and lost work time.



Minimize leakages
Reduce costs of air
and water leakages.



Reduce hose wear
Hose and cord on reels can
last up to five times longer.



Increase productivityNo more tangled hoses improves efficiency.



Series 80000 - Photo courtesy of Nealco Equipment, LLC

603 INDOMESTRE

Series 30000 - Photo courtesy of 1st Attack Engineering

OSHA says reduce your trips and falls

"There are many situations that may cause slips, trips and falls. The controls needed to prevent these hazards are usually obvious, but too often ignored, such as... coiling up extension cords, lines and hoses when not in use and keeping electrical and

other wires out of the way." OSHA's "Fall Prevention Tips" include, "Practice good housekeeping. Keep cords, welding leads and air hoses out of walkways or adjacent work areas."

Source: www.osha.gov

Same-day quick ship program offers fastest service

Because we are centrally located in the US and have three North American warehouses, upon request, we can quickly ship our standard products the same day for domestic orders of ten or fewer standard models. Orders must be received by 1:00 pm Eastern Time. Visit Reelcraft.com/quick-ship for a complete list of Quick Ship Reels.



Two Year Limited Warranty and Return Policy

Reelcraft now offers a <u>two</u>-year limited warranty. All reels manufactured by Reelcraft Industries, Inc. are warranted to be free of defects due to faulty material or workmanship for 24 months from date of shipment. Exception: LD, LG, LH cord reels – 1 year; hose and light bulbs – 6 months. Normal wear and tear is not considered a defect in material or workmanship. For complete warranty information, online warranty registration and return information please visit www.reelcraft.com or call Reelcraft's Customer Service Department toll-free at 1-855-634-9109.

*Please refer to the online catalog for the most current and up-to-date product information.



Reelcraft: Better by Design

Reelcraft's reels are better by design because of our lasting commitment to excellence. Our engineering team is well known for designing durable, high quality products. Our standard features include durable, corrosion-resistant powder coat paint, multi-position guide arms for versatile mounting options and heavy-duty, reinforced steel stampings for increased strength. Our reels are permanently factory-lubricated for a long, trouble-free service life. All of these features, and many more, add up to make "The Reelcraft Difference."

Reinforced Steel

The steel-stamped guide arm is reinforced to reduce bending due to angular pull.

Improved Connection

The elongated brass connector and proprietary adhesion process provide a better crimp to the hose.

Stress-Free Swivel

Our full-flow design combines the highest grade seal design with supporting bearing surfaces to insure the longest possible life.

Corrosion-Resistant

Steel components are individually powder coated to virtually eliminate corrosion.

Long Service Life

Field-proven swivel assures long service life.

Kinkless Hose

High quality PVC hose is specially blended for use on reels

Sealed Connection Points

Swivel and hose inlet connections seal against leaks

Adjustable Guide Arm

Multiple guide arm positions provide versatile uses and easier field adjustment

Trouble-Free Performance

Fewer components increase the service life of the reel and improve performance

Long Life Drive Spring

Drive mechanism is enclosed for protection against the environment. Declutching arbor virtually eliminates possibility of spring damage due to reverse winding of reel spool.

Robust Latch

Wide profile combined with special spring assures maximum service life.

Structural Strength

Welded heavy gauge steel frame includes a robotically welded base with stiffening ribs for lighter weight, yet stronger components for ease of handling and installation.

Easy to Mount

Attaches to most structurally sound surfaces. Edges are curved for safety.

Finish with Quality

Our components undergo a special fivestage cleaning process and are individually powder-coated for the highest quality paint adhesion. Excess powder is reclaimed to be environmentally friendly.

To place an order, please advise:

- 1. Model number.
- 2. Product to be handled such as air, oil, water, etc.
- 3. Maximum operating pressure in P.S.I.
- 4. Maximum operating temperature in degrees Fahrenheit.
- Hose inside and outside diameters and length.

 Desired guide arm position by adding one of the suffixes to the model number. Example: 5635 OLP<u>SW</u> for side wind

Additional Considerations:

A flexible connection between the reel and the source of supply is required to prevent possible misalignment and binding. Non-flexible connections will void.

the warranty. The pressure rating of inlet hose must be equal or greater than the rating of the reel.

Shown: 7850 OLP

*Consult Reelcraft for application recommendations if installation height is more than 16'.

Accessories

Reels ordered with hose and bumper are assembled complete and ready to install. Order bumpers separately for reels without hoses.

Additional questions? Please visit our website or call for assistance. For more than 45 years, our specialty is offering hose handling solutions.

COPYRIGHT NOTICE

All rights reserved. No part of the material protected by this copyright may be reproduced or utilized in any form or by any means, electronic or mechanical, including photocopying, recording, broadcasting or by any other information storage and retrieval

system without written permission from Reelcraft Industries, Inc. Reelcraft, Work Smarter, Nordic, Hose Boss, Safe-T-Reel, Better by Design, Built Better to Perform Better, and Rely on Reelcraft are the trademarks and service marks of Reelcraft Industries, Inc. repistered in the United States and/or other jurisdictions. You shall not display, disparage, dilute or taint our trademarks and service marks, or use our marks in such a way that would misrepresent the identity of the owner.

All other trademarks, service marks or registered trademarks appearing on these pages are the trademarks or service marks

of their respective owners. Aflas®, Super Swivel®, Full Circle®, Quiet Speed®, Buna®, Push Lok®, Stubby® and Stubby II® are not owned by Reelcraft Industries. Inc.



Table of Contents

Reel Series		Page	Reel Series		Page
Spring Retra	ctable Hose Reel	S	Specialty Hose	e Reels	
Series RT	1/4", 3/8", 1/2" I.D.	8	Twin Hydraulic - Series TH	1/4", 3/8", 1/2" I.D.	17
Series B3000	1/4", 3/8" I.D.	9	Fuel, DEF & Grounding Reels	3/4", 1", 1¹/4", 1¹/2" I.D.	18
Enclosed Reels	1/4", 3/8" I.D.	9	Stainless Steel Reels	1/4", 3/8", 1/2", 3/4", 1" l.D.	19
Series 4000, 5000 & 5005	1/4", 3/8", 1/2" I.D.	10	Pre-Rinse, Potable Water Reels	3/8", 1/2" I.D.	20
Series 7000	1/4", 3/8", 1/2", 5/8", 3/4" I.D.	11	Medium Duty - Series S	1/4", 3/8", 1/2", 5/8" I.D.	21
Series HD70000	3/8", 1/2", 3/4" I.D.	12	Pressure Wash Reels	1/4", 3/8", 1/2" I.D.	22
Series DP5000 & DP7000	1/4", 3/8", 1/2" I.D.	13	Display stands Three reel tableto Four reel tableto Six reel display	p display	S602155 S602155-1 S602037-2
Series 80000 & D80000	3/8", 1/2", 5/8", 3/4", 1" I.D.	14		lay (1 reel) ys up to eight reels and fe mounting. It is easily ass	
Series SD10000	3/4", 1" I.D.	15	NEW!		0 REELCRAFT
	3/8", 1/2", 3/4", 1",				



1¹/₄", 1¹/₂" I.D.

Series 3000 reel display stand S602815-39

Three reel tabletop display stand S602155

Series 9000

Table of Contents

Reel Series		Page	Reel Series		Page	
Hand Crank &	Motorized Reels		Power & Light Co	ord Reels		
Series CU, CT & CM	3/8", 1/2" I.D.	23	Series LD, LG & LH	Light and medium duty cord reels	36	
Series H	3/8", 1/2", 3/4" I.D.	24	Series L 3000, L 4000, L 5000, L 7000 & L 70000	Heavy duty single, duplex triple tap, quad receptacle and flying lead power and light cord reels	⊕ (
Series 30000	1/2", 3/4", 1" I.D.	24-26	Series L NM400 & LS 5000	Heavy duty NEMA 4 rated and stainless steel power cord reels	⊕ Luster ⑤ B· / 42	
Series 1200	1/2", 3/4", 1" I.D.	29	Series 30000	Heavy duty live power cord and storage cord/ cable reels	43	
Series 2400	1/2", 3/4", 1" I.D.	30	Welding Reels Series TW & BA	Welding hose reels	44-45	
Series 3900	1", 1 ¹ /4", 1 ³ /8", 1 ¹ /2" I.D.	31	Series WC & CEA	Welding cable reels	46	
Liquid Propane Reels	1/2", 3/4", 1", 1 ¹ / ₄ ", 1 ¹ / ₂ ", 2" I.D.	32	Safe-T-Reels	Multiple configurations	47 -	
Series 3700 & 5900	1¹/2", 2", 2¹/2", 3", 4" l.D.	33	Tool Balancers Series TB & TBL	Tool balancers	48	
	11/4", 13/8", 11/2",		Paint Options Special Powder Coa			
Series 3800	2" I.D. 1 ³ / ₈ ", 1 ¹ / ₂ ", 2",	34	Paint Options Parts & Accesso	and large frame reels	49	
Series 6000	2 ¹ / ₂ ", 3" I.D.	35		switches, etc.	50-51	

Online Interactive Catalog

Reelcraft's Online Interactive Catalog

Complete Online Catalog of Products

Reelcraft's interactive catalog gives users the ability to self-select the product they need for their specific application. The products are grouped into categories by application and gives the user the choice to narrow their search by filters such as hose/cord length, drive type, reel grade, in stock items, etc. The individual product pages include all the available information for each product including:

- Product specs and dimensions
- Service manuals
- Tech bulletins
- Videos
- Available inventory
- CAD drawings
- FAQs

- Quote request form
- Available parts and accessories
- 360° images



Easy to use!



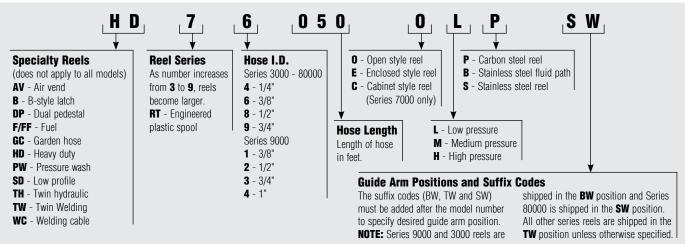
Parts and Accessories

The interactive catalog also contains an extensive listing of parts and accessories. Search the catalog of over 350 hose assemblies by hose I.D., length, pressure rating, or end fitting size. The catalog also contains information for the following items:

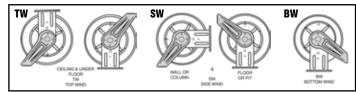
- Replacement hose assemblies
- Inlet hose assemblies
- Bumper stop assemblies
- Roller guide assemblies
- Swing brackets
- Pivot bases
- Swivel assemblies

Visit www.reelcraft.com/catalog to start your search!

Spring Retractable Reels Model Number Chart



Some model series include a revision letter prefix, does not apply to all series. Chart is for reference only. Not all options available in every combination. Reels cannot be ordered by selecting from this chart.



Reel Configurator & Custom Built Reels

Reelcraft's Online Reel Configurator

Large Frame Reels - 1/2" to 2" ID; hose lengths to 610' and more Reelcraft's online reel configurator quickly and accurately quotes large frame reels. Simply answer a few questions about your reel needs, submit your configuration and receive your custom quote within 1 business day. The new configurator allows for shorter lead times for large frame reels and increases the accuracy of the available combinations of reel options.



Series 2400 Reels 1/2", 3/4", 1" Hose I.D.



Series 3900 Reels 1", 1¹/₄", 1¹/₂" Hose I.D.



Series 3700 Reels 2" Hose LD

Fast quote time - receive your quote in approximately 1 business day

More accurate quotes - eliminates incompatibilities and increases the accuracy of available combinations

Reduced product lead time - 2 weeks with most configured products

Now available online!

Don't see what you need? Reelcraft's engineered products group can custom build to your specifications.

Visit www.reelcraft.com/configurator to get started!

Custom Built Reels

Reelcraft's engineered products group custom builds reels to your specifications. Our special engineered products are developed for demanding applications in areas such as marine, military, aviation, hydroseeding, sewer and well cleaning, offshore oil rigs, robotic cable and much

more. We offer flexibility, competitive pricing and a lasting committment to excellence. For more than 25 years, Reelcraft's engineered products group has produced custom products to meet individualized requirements.

in USA





Reelcraft's Capabilities

Very few size and weight constraints

We build to meet most extreme size and weight constraints.

Special finishes/paint options

Options include CARC paint, marine grade epoxy, stainless steel, liquid enamel coat paint and powder coat paint in any color. See page 49 for color options.

Various drive types

Manual crank, motorized, spring driven, hand-over-hand and more.

Wide range of pressures

Wide pressure range from full vacuum to 15,000 PSI.

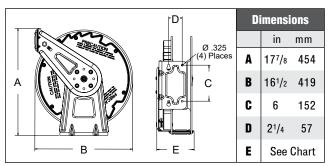
Unique options

Rewind assist, hose tensioning bars, multiple fluid paths, level rewinds, controls, sensors and much more.

Visit www.reelcraft.com/quote to request your custom reel!

Lightweight, Economical Reels | Series RT





Medium Duty Spring Retractable Reels Air/Water/Oil/Grease - 1/4", 3/8", 1/2" I.D.

Series RT is an economical choice for a medium duty, light weight, spring driven hose reel for applications that are less demanding, yet require a product that can withstand industrial and commercial use. To extend service life, the spool is constructed from a rugged engineered plastic and the industrial-grade drive spring is protected from the environment. Guide arm adjusts to seven positions.



Nitrogen Reels RT650-OLPG-20GN Visit www.reelcraft.com/catalog for Series RT nitrogen reels.

Side Mount Reels RT650-OLPSM Visit www.reelcraft.com/catalog for side mount models.



Model with Hose	Ship Wei		Ho I.I		Hos O.D			se gth	**M Press		NPT(M) Hose Outlet	NPT(F) Reel Inlet	Model without hose		ping ight	Press	sure	į	E
WILLI HUSE	lbs	kg	in ı		in n		ft			bar	in	in	or bumper	lbs	kg	psi	bar	in	mm
Low Pressure Air/\	Nater	Ree	s N	/laxir	num Te	mpe	rature	e 150	°F (65	°C) '	**Maximum w	orking press	sure at 70 °F (20	°C)					
RT425-OLP	19	9	1/4	6	.475	12	25	8	300	21	1/4	1/2	RT402-OLP	19	9	300	21	61/4	159
RT435-OLP	21	10	1/4	6	.475	12	35	11	300	21	1/4	1/2	RT403-OLP	19	9	300	21	61/4	159
RT450-OLP	24	11	1/4	6	.475	12	50	15	300	21	1/4	1/2	RT405-OLP	21	10	300	21	$6^{1/4}$	159
RT465-OLP	25	11	1/4	6	.475	12	65	20	300	21	1/4	1/2	RT406-OLP	21	10	300	21	61/4	159
RT625-OLP	20	9	3/8	10	.600	15	25	8	300	21	1/4	1/2	RT602-OLP	19	9	300	21	61/4	159
RT635-OLP	21	10	3/8	10	.600	15	35	11	300	21	1/4	1/2	RT603-OLP	19	9	300	21	61/4	159
RT650-OLP	27	12	3/8	10	.600	15	50	15	300	21	1/4	1/2	RT605-OLP	22	10	300	21	61/4	159
RT825-OLP	26	12	1/2	13	.750	19	25	8	300	21	1/2	1/2	RT802-OLP	23	10	300	21	61/4	159
RT835-OLP	27	12	1/2	13	.750	19	35	11	300	21	1/2	1/2	RT803-OLP	23	10	300	21	61/4	159
RT850-OLP	37	17	1/2	13	.750	19	50	15	300	21	1/2	1/2	RT805-OLP	25	11	300	21	73/4	197
Medium Pressure	Oil Re	els	Max	cimu	n Tem	erati	ure 1	50 °F	(65 °C)									
RT625-OMP	27	12	3/8	10	.710	18	25	8	1000	69	3/8	1/2	RT602-OMP	22	10	1000	69	61/4	159
RT635-OMP	30	14	3/8	10	.710	18	35	11	1000	69	3/8	1/2	RT603-OMP	22	10	1000	69	61/4	159
RT650-OMP	35	16	3/8	10	.710	18	50	15	1000	69	3/8	1/2	RT605-OMP	25	11	1000	69	73/4	197
RT825-OMP	31	14	1/2	13	.820	21	25	8	1000	69	1/2	1/2	RT802-OMP	23	10	1000	69	61/4	159
RT835-OMP	32	15	1/2	13	.820	21	35	11	1000	69	1/2	1/2	RT803-OMP	23	10	1000	69	61/4	159
High Pressure Gre	ase R	eels	Ma	ximu	m Tem	perat	ture 1	50 °F	(65 °C	;)									
RT425-OHP	28	13	1/4	6	.580	15	25	8	5000	345	1/4	1/2	RT402-OHP	22	10	5000	345	61/4	159
RT435-OHP	30	14	1/4	6	.580	15	35	11	5000	345	1/4	1/2	RT403-OHP	22	10	5000	345	61/4	159
RT625-OHP	30	14	3/8	10	.730	19	25	8	4800	331	3/8	1/2	RT602-OHP	22	10	5000	345	61/4	159
RT635-OHP	34	15	3/8	10	.730	19	35	11	4800	331	3/8	1/2	RT603-OHP	22	10	5000	345	61/4	159
RT650-OHP	46	21	3/8	10	.730	19	50	15	4800	331	3/8	1/2	RT605-OHP	25	11	5000	345	73/4	197
Low pressure reels furnish	ned stan	idard v	vith PV0	hose	. Mediun	n press	sure ree	ls furni	shed stan	dard wit	h S.A.E. 100R1-AT	(3/8") or S.A.E.	100R17 (1/2") one wir	e braid	hose o	r equivale	ent. High	pressu	re reels

Low pressure reels furnished standard with PVC hose. Medium pressure reels furnished standard with S.A.E. 100R1-AT (3/8") or S.A.E. 100R17 (1/2") one wire braid hose or equivalent. High pressure reels furnished standard with S.A.E. 100 R2T two wire braid hose. Reference page 6 for guide arm positions.

Prop 65: MWARNING: Cancer and Reproductive Harm www.P65Warnings.ca.gov.



Interactive Reel Catalog

Visit **www.reelcraft.com/catalog** for complete product specifications, available parts and accessories.



Visit reelcraft.com/quick-ship for a complete list of Quick Ship Reels - models that can be shipped same day when the order is received by 1:00 PM Eastern Time for quantities of 10 or fewer.

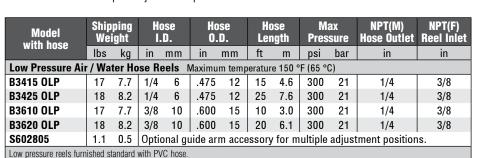


Ultra-Compact & Enclosed Reels | Series B3000 / 5000 / 7000

Premium Duty Spring Retractable Hose Reels

NEW **Series B3000 - Air/Water** - 1/4", 3/8" I.D.

Reelcraft's Series 3000 reels are all-steel, powder coated construction and ultra-compact for a wide range of bench mount or mobile applications with critical space requirements. These compact reels easily fit within a 1 ft. x 1 ft. space. The reels incorporate multiple slotted mounting holes to accommodate many configurations. An optional guide arm accessory is available for multiple adjustment positions of the hose.





Under Bench Mount	D	imensi	ons
		in	mm
	A	11 ³ / ₁₆	284
B (((((((((((((((((((В	11 ¹ / ₁₆	281
	C	6	152
	D	8	203
D -	E	4 ³ /16	106
CE	F	6	152
F-F-	G	21/2	64

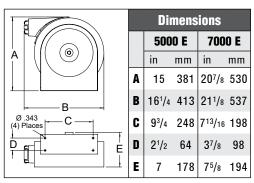
Premium Duty Enclosed Hose Reels

Series 5000/7000 - 1/4", 3/8" I.D.

Enclosed reels feature a steel enclosure that offers an additional level of protection for the hose from potentially harmful foreign debris. These reels are designed such that removing the cover on either side will allow access to the majority of serviceable parts.







Model with Hose		ping ight		ose D.	Ho O.			ose ogth	**N Pres		NPT(M) Hose Outlet	NPT(F) Reel Inlet	Model without hose	Ship Wei	ping ght	Pres	sure
MILII HUSE	lbs	kg	in	mm	in	mm	ft	m	psi	bar	in	in	& bumper	lbs	kg	psi	bar
Low Pressure	Air/W	ater R	eels	Maxir	num ter	nperatı	ire 150	°F (65	°C) *	Maxim	um working pr	essure at 70 °	°F (20 °C)				
5450 ELP	34	15	1/4	6	.475	12	50	15	300	21	1/4	3/8	5400 ELP	25	11	500	35
5635 ELP	33	15	3/8	10	.600	15	35	11	300	21	1/4	3/8	5600 ELP	29	13	500	35
7650 ELP	60	27	3/8	10	.600	15	50	15	300	21	1/4	1/2	7600 ELP	57	26	500	35
Medium Pres	sure 0	il Ree	ls N	laximu	m temp	erature	210°	F (99°	C)								
5630 EMP	39	18	3/8	10	.690	18	30	9	2600	179	3/8	3/8	5600 EMP	32	15	3000	207
7650 EMP	72	33	3/8	10	.690	18	50	15	2600	179	3/8	1/2	7600 EMP	60	27	3000	207
High Pressure	e Grea	se Ree	els l	Maximu	ım temp	eratur	e 210	°F (99	°C)								
5625 EHP	40	18	3/8	10	.730	19	25	8	4800	331	1/4	1/4	5600 EHP	34	15	5000	345
7450 EHP	72	33	1/4	6	.580	15	50	15	5000	345	1/4	1/2	7400 EHP	60	27	5000	345
Low pressure reels	furnished	d standar	d with P	VC hose.	Medium p	ressure r	eels furn	ished sta	ndard with	S.A.E. 10	OR1-AT one wire b	raid hose. High pr	essure reels furnished	d standar	d with S.	A.E. 100 F	12T two

Visit reelcraft.com/quick-ship for a complete list of Quick Ship Reels - models that can be shipped

same day when the order is received by 1:00 PM Eastern Time for quantities of 10 or fewer.



wire braid hose. Models without hose maximum temperature is 210 °F (99 °C). Visit reelcraft.com for additional sizes and capacities.

Interactive Reel Catalog

Visit www.reelcraft.com/catalog for complete product specifications, available parts and accessories. Prop 65: A WARNING:

Cancer and Reproductive Harm www.P65Warnings.ca.gov.



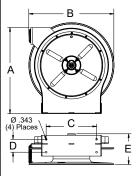
Compact, Versatile Reels | Series 4000 / 5000 / 5005



Premium Duty Spring Retractable Reels

Air/Water/Oil/Grease - 1/4", 3/8", 1/2" I.D.

Series 4000, 5000, and 5005 reels are all-steel construction and compact for a wide range of applications with critical space requirements. A full flow shaft and swivel assures maximum product delivery. Guide arm adjusts to two positions.



		D	imensi	ions - :	Size In	idex		
	1		2	2	3	3	4	1
	in	mm	in	mm	in	mm	in	mm
A	12 ⁷ /8	327	143/8	365	175/8	448	175/8	448
В	125/8 321		14 ¹ / ₄	362	16 ³ / ₄	425	163/4	425
C	8	203	93/4	248	93/4	248	93/4	248
D	21/2	64	21/2	64	21/2	64	21/2	64
E	5 ⁵ /8	143	61/8	156	5 ⁷ /8	149	71/4	184



Air Vend Reels AV4425 OLPBWR Visit www.reelcraft.com/ catalog for air vend reels.

Side Mount Reels 4625 OLPSML Visit www.reelcraft.com/catalog for side mount models.



NOTE: See operating instructions for optimum mounting configuration.

Quiet latch	Ratchet latch with		ping ight	Ho:		Hos O.I		Ho Len	se ath	**M Press		NPT(M) Hose Outlet	NPT(F) Reel Inlet	Quiet latch without hose	Ship Wei		Press	ure	Size Index
with Hose	Hose		kg		nm		nm	ft	_		bar	in	in	or bumper	lbs	•	psi	bar	#
Low Pressure Air/	Water Reels	Max	imun	n tem	perat	ure 15	0°F	65°	C) w	/hose /	210 °	F (99 °C) w/c	hose **	Maximum workin	g pres	ssure	at 70 °	°F (20	°C)
4420 OLP		18	8	1/4	6	.475	12	20	6	300	21	1/4	3/8	4400 OLP	17	8	500	35	1
4425 OLP	B4425 OLP	19	9	1/4	6	.475	12	25	8	300	21	1/4	3/8	4400 OLP	17	8	500	35	1
4435 OLP	B4435 OLP	19	9	1/4	6	.475	12	35	11	300	21	1/4	3/8	4400 OLP	17	8	500	35	1
5450 OLP	B5450 OLP	26	12	1/4	6	.475	12	50	15	300	21	1/4	3/8	5400 OLP	20	9	500	35	2
4617 OLP		19	9	3/8	10	.600	15	17	5	300	21	1/4	3/8	4600 OLP	17	8	500	35	1
4625 OLP	B4625 OLP	20	9	3/8	10	.600	15	25	8	300	21	1/4	3/8	4600 OLP	17	8	500	35	1
5635 OLP	B5635 OLP	25	11	3/8	10	.600	15	35	11	300	21	1/4	3/8	5600 OLP	21	10	500	35	2
5650 OLP	B5650 OLP	36	16	3/8	10	.600	15	50	15	300	21	1/4	3/8	5605 OLP	31	14	500	35	3
A5825 OLP	B5825 OLP	27	12	1/2	13	.750	19	25	8	300	21	1/2	3/8	A5800 OLP	22	10	500	35	2
A5835 OLP	B5835 OLP	39	18	1/2	13	.750	19	35	11	300	21	1/2	3/8	A5805 OLP	32	15	500	35	3
A5850 OLP	B5850 OLP	41	19	1/2	13	.750	19	50	15	300	21	1/2	3/8	A5806 OLP	35	16	500	35	4
Medium Pressure	Oil Reels M	axim	um t	empe	ratur	e 210	°F (9	9 °C											
5435 OMP	B5435 OMP	31	14	1/4	6	.530	13	35	11	2750	190	1/4	3/8	5400 OMP	23	10	3000	207	2
5630 OMP	B5630 OMP	31	14	3/8	10	.690	18	30	9	2600	179	3/8	3/8	5600 OMP	24	11	3000	207	2
A5825 OMP*	B5825 OMP*	34	15	1/2	13	.820	21	25	8	3000	207	1/2	3/8	A5800 OMP	24	11	3000	207	2
A5835 OMP	B5835 OMP	42	19	1/2	13	.820	21	35	11	3000	207	1/2	3/8	A5805 OMP	32	15	3000	207	3
High Pressure Gre	ase Reels N	1axim	num	tempe	ratu	re 210	°F (9	9 °C	:)										
5430 OHP		30	14	1/4	6	.580	15	30	9	5000	345	1/4	1/4	5400 OHP	23	10	5000	345	2
5435 OHP	B5435 OHP	39	18	1/4	6	.580	15	35	11	5000	345	1/4	1/4	5405 OHP	33	15	5000	345	3
5625 OHP	B5625 OHP	32	15	3/8	10	.730	19	25	8	4800	331	1/4	1/4	5600 OHP	26	12	5000	345	2
*Floor tank mount on	ly - do not mount	on oo	ilina	Low n	nccur	n roole fi	rnicho	d oton	dord u	ith DVC F	2000 (omproceed air be	ooo obould no	t he converted to every	on oor	ioo r	nav anuce	ovnloc	nion

*Floor tank mount only - do not mount on ceiling. Low pressure reels furnished standard with PVC hose. Compressed air hoses should not be converted to oxygen service - may cause explosion when 0, mixes with fuel. Medium pressure reels furnished standard with S.A.E. 100R1-AT (1/4" and 3/8") or S.A.E. 100R17 (1/2") one wire braid hose. High pressure reels furnished standard with S.A.E. 100R1-AT (1/4" and 3/8") or S.A.E. 100R17 (1/2") one wire braid hose. High pressure reels furnished standard with S.A.E. 100R1-AT (1/4" and 3/8") or S.A.E. 100R17 (1/2") one wire braid hose. R2T two wire braid hose. Reference page 6 for guide arm positions.

Prop 65: 🗥 WARNING:

Cancer and Reproductive Harm www.P65Warnings.ca.gov.



Interactive Reel Catalog

Visit www.reelcraft.com/catalog for complete product specifications, available parts and accessories.



Visit reelcraft.com/quick-ship for a complete list of Quick Ship Reels - models that can be shipped same day when the order is received by 1:00 PM Eastern Time for quantities of 10 or fewer.

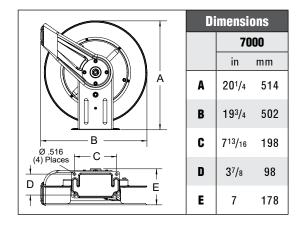


Heavy Duty Spring Retractable Hose Reels

Air/Water/Oil/Grease - 1/4", 3/8", 1/2", 3/4" I.D.

Series 7000 is very robust and ideal for the most demanding applications. The reel's base and guide arm are formed from high-grade steel and engineered with structural forms and gussets to yield the greatest amount of strength. The standard low pressure hose is for air or water service only. The basic reel without hose can be used for air, water or oil. Consult Reelcraft for other products and hoses. Guide arm adjusts to 7 positions.





For all metric thread connections over 1/2" add the suffix number 70 to indicate BSPT threads - example 7900 OLP70.

Applications

- Industrial
- Automotive service centers
- Transmission shops
- Fleet maintenance facilities
- Pneumatic tools
- Aircraft maintenance
- Tire stores
- Agriculture
- Service trucks
- Wash down



Enclosed Reels 7650 ELP See bottom of page 9 or visit www.reelcraft.com/catalog for enclosed reels.

Model with Hose		ping ight		se D.	Hos O.D			se igth	**N Press		NPT(M) Hose Outlet	NPT(F) Reel Inlet	Model without hose	Ship We	ping ight	Pres	sure
MILII UUSG	lbs	kg	in	mm	in n	nm	ft	m	psi	bar	in	in	& bumper	lbs	kg	psi	bar
Low Pressure Air/Wat	ter Re	els	Maxii	mum 1	temperat	ure 1	50 °F	(65 °(C) w/hos	e / 210	°F (99 °C) w/	o hose **M	aximum working _l	oressi	ire at	70 °F (2	(0°C)
7650 OLP	43	20	3/8	10	.600	15	50	15	300	21	1/4	1/2	7600 OLP	40	18	500	35
7670 OLP	47	21	3/8	10	.600	15	70	22	300	21	1/4	1/2	7607 OLP	40	18	500	35
7850 OLP	47	21	1/2	13	.750	19	50	15	300	21	3/8	1/2	7800 OLP	41	19	500	35
7850 OLP121	47	21	1/2	13	.750	19	50	15	300	21	1/2	1/2	7800 OLP	41	19	500	35
7850 OLPSW57	47	21	1/2	13	.750	19	50	15	300	21	3/4 NH	1/2	7800 OLP	41	19	500	35
GC7535 OLP*	55	25	5/8	16	.810	21	35	11	200	14	3/4 NH	3/4 NH	Not available wit				
7925 OLP	47	21	3/4	19	1.075	27	25	8	250	17	3/4	3/4	7900 OLP	44	20	500	35
GC7925 OLP*	53	24	3/4	19	1.075	27	25	8	250	17	3/4 NH	3/4 NH	Not available wit	hout	hose		
Medium Pressure Oil	Reels	s M	aximu	ım ter	nperatur	e 210	°F (9	9 °C)									
7650 OMP	55	25	3/8	10	.690	18	50	15	2600	179	3/8	1/2	7600 OMP	43	20	3000	207
7850 OMP	57	26	1/2	13	.820	21	50	15	3000	207	1/2	1/2	7800 OMP	43	20	3000	207
High Pressure Grease	Reel	s N	/laxim	um te	mperatu	re 210) °F (99 °C)								
7450 OHP	55	25	1/4	6	.580	15	50	15	5000	345	1/4	1/2	7400 OHP	43	20	5000	345
7650 OHP	60	27	3/8	10	.730	19	50	15	4800	331	1/4	1/2	7600 OHP	46	21	5000	345
Low pressure reels furnished s	tandard	with P\	/C hose	Mediu	m nressure	reels fi	ırnisher	t standa	ard with S	A F 100R	1-AT (3/8") or S A	F 100R17 (1/2"	one wire braid bose. H	linh nre	ssure re	els furnish	ned

Low pressure reels furnished standard with PVC hose. Medium pressure reels furnished standard with S.A.E. 100R1-AT (3/8") or S.A.E. 100R17 (1/2") one wire braid hose. High pressure reels furnished standard with S.A.E. 100 R2T two wire braid hose. Consult manufacturer for hydraulic or other applications. Reference page 6 for guide arm positions. *Includes 3/4" x 10' inlet hose and garden hose valve.



Visit reelcraft.com/quick-ship for a complete list of Quick Ship Reels - models that can be shipped same day when the order is received by 1:00 PM Eastern Time for quantities of 10 or fewer.



Interactive Reel Catalog

Visit www.reelcraft.com/catalog for complete product specifications, available parts and accessories. Prop 65: A WARNING:

Cancer and Reproductive Harm www.P65Warnings.ca.gov.

Heavy Duty Mobile Base Hose Reels | series HD70000



Ø .516 (4) Places C D E

]	Dimens	ions - S	Size Ind	dex
	1		2	2
	in	mm	in	mm
A	201/4	514	201/4	514
В	193/4	502	193/4	502
C	7 ¹³ / ₁₆	198	713/16	198
D	37/8	98	37/8	98
E	7	178	81/4	210

Heavy Duty Spring Retractable Reels Air/Water/Oil/Grease - 1/4", 3/8", 1/2", 3/4" I.D.

Reelcraft's Series HD70000 hose reels are designed to accommodate up to 100' of 3/8" I.D. hose or 75' of 1/2" I.D. hose. The heavy duty base design, all steel construction and a baked-on powder coat finish combine to produce a rugged, corrosion-resistant product. A newly redesigned latching mechanism provides longer service life of the latch components. The one piece guide roller design and stainless steel pins offer greater strength and easier serviceability. The high quality, die cast aluminum hub and two sealed ball bearings produce a smoother spool rotation and easier operation.

Features

- **Compact design** Reels are 25% smaller than our heavy duty Series 80000 reels.
- **Drive spring** The containerized drive spring offers easier handling during maintenance (size index 2 models only).
- Versatility The guide arm adjusts to seven different positions for versatile mounting and a wide range of applications.

Model with Hose	Ship Wei	ping ght	Ho I.I		Hos O.C		Ho: Len		**N Press		NPT(M) Hose Outlet	NPT(F) Reel Inlet	Model without hose		ping ight	Pres	sure	Size Index
WILLI HUSE	lbs	kg	in	mm	in n	nm	ft	m	psi	bar	in	in	& bumper	lbs	kg	psi	bar	#
Low Pressure Air/	Water	Reel	s M	axim	um tem	perat	ture 1	50 °F	(65 °C)	w/hose	e / 210 °F (99 °	°C) w/o hose	**Maximum wo	rking	press	ure at	70 °F ((20 °C)
HD76050 OLP	45	20	3/8	10	.600	15	50	15	300	21	1/4	1/2	HD76000 OLP	42	19	500	35	1
HD76070 OLP	49	22	3/8	10	.600	15	70	21	300	21	1/4	1/2	HD76000 OLP	42	19	500	35	1
HD76075 OLP	65	29	3/8	10	.600	15	75	23	300	21	1/4	1/2	HD76005 OLP	56	25	500	35	2
HD76100 OLP	75	34	3/8	10	.600	15	100	30	300	21	1/4	1/2	HD76005 OLP	56	25	500	35	2
HD78050 OLP	49	22	1/2	13	.750	19	50	15	300	21	3/8	1/2	HD78000 OLP	43	20	500	35	1
HD78075 OLP	73	33	1/2	13	.750	19	75	23	300	21	3/8	1/2	HD78005 OLP	58	26	500	35	2
HD79025 OLP	49	27	3/4	19	1.075	27	25	8	250	17	3/4	3/4	HD79000 OLP	46	21	500	35	1
Medium Pressure	Oil Re	els	Max	imum	tempe	ratur	e 210	°F (99 °C)									
HD76050 OMP	57	26	3/8	10	.690	18	50	15	2600	179	3/8	1/2	HD76000 OMP	45	20	3000	207	1
HD76075 OMP	85	39	3/8	10	.690	18	75	23	2600	179	3/8	1/2	HD76005 OMP	60	27	3000	207	2
HD78050 OMP	59	27	1/2	13	.820	21	50	15	3000	207	1/2	1/2	HD78000 OMP	43	20	3000	207	1
HD78065 OMP	78	35	1/2	13	.820	21	65	20	3000	207	1/2	1/2	HD78005 OMP	60	27	3000	207	2
High Pressure Gre	ase R	eels	Max	imun	n temp	eratu	re 21	0 °F (99 °C)									
HD74050 OHP	57	26	1/4	6	.580	15	50	15	5000	345	1/4	1/2	HD74000 OHP	45	20	5000	345	1
HD74075 OHP	80	36	1/4	6	.580	15	75	23	5000	345	1/4	1/2	HD74005 OHP	60	27	5000	345	2
HD74100 OHP						15	100	30	5000	345	1/4	1/2	HD74005 OHP	60	27	5000	345	2
HD76050 OHP	62	28	3/8	10	.730	19	50	15	4800	331	1/4	1/2	HD76000 OHP	48	22	5000	345	1
HD76075 OHP	90	41	3/8	10	.730	19	75	23	4800	331	1/4	1/2	HD76005 OHP	60	27	5000	345	2

Low pressure reels furnished standard with PVC hose. Medium pressure reels furnished standard with S.A.E. 100R1-AT (3/8") or S.A.E. 100R17 (1/2") one wire braid hose. High pressure reels furnished standard with S.A.E. 100 R2T two wire braid hose. Reference page 6 for guide arm positions.

Prop 65: MWARNING: Cancer and Reproductive Harm www.P65Warnings.ca.gov.



Interactive Reel Catalog

Visit **www.reelcraft.com/catalog** for complete product specifications, available parts and accessories.



Visit reelcraft.com/quick-ship for a complete list of Quick Ship Reels - models that can be shipped same day when the order is received by 1:00 PM Eastern Time for quantities of 10 or fewer.



Heavy Duty Compact, Dual Pedestal Reels | Series DP5000 / DP7000

Heavy Duty Spring Retractable Hose Reels

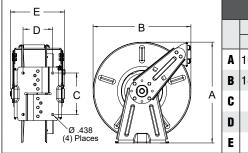
Air/Water/Oil/Grease - 1/4", 3/8", 1/2" I.D.

Reelcraft's new compact dual pedestal Series DP5000 and DP7000 feature an innovative, non-welded, interlocking base. Independent testing to military standards has proven the reel stand up to heavy vibration, which makes them especially strong and ideal for truck-mounted applications. Superbly engineered dual pedestal base and guide arm are structurally reinforced. All-steel construction and a baked-on powder coat finish combine to produce a rugged corrosion-resistant product suitable for a wide variety of heavy duty applications.



Features

- Superior corrosion-resistance -A double adhesive gasket seals the spring case.
- Ease of operation The latch pawl is mounted on the guide arm to prevent latch out at full extension.



			Dim	ensic	ns -	Size	Inde	X	
Г		1		2	2	3	3	4	ı
		in	mm	in	mm	in	mm	in	mm
	A	16 ³ /8	416	16 ³ /8	416	17	432	17	432
ı	В	143/8	365	143/8	365	16 ¹ / ₂	419	16 ¹ / ₂	419
1	C	7	178	7	178	7	178	7	178
ı	D	4	102	5	127	4	102	5	127
	E	8	203	9	229	8	203	9	229

Model		ping ight	Hos 1.0		Hos O.D		Ho Len		**N Press		NPT(M) Hose Outlet	NPT(F) Reel Inlet	Model without hose &	Ship We	ping ight	Pres	sure	Size Index
with Hose	lbs	kg	in r	nm	in m	ım	ft	m	psi	bar	in	in	bumper	lbs	kg	psi	bar	#
Low Pressure Air/W	l ater	Reels	M a	ıximu	m temp	eratu	re 150) °F (65 °C) ι	v/hose	e / 210 °F (99 °	°C) w/o hose	**Maximum wo	rking	press	sure at 7	'0 °F (20 °C)
DP5435 OLP	34	15	1/4	6	.475	12	35	11	300	21	1/4	1/2	DP5400 OLP	29	13	500	35	1
DP5450 OLP	37	17	1/4	6	.475	12	50	15	300	21	1/4	1/2	DP5400 OLP	29	13	500	35	1
DP7450 OLP	46	21	1/4	6	.475	12	50	15	300	21	1/4	1/2	DP7400 OLP	44	20	500	35	3
DP5635 OLP	41	19	3/8	10	.600	15	35	11	300	21	1/4	1/2	DP5600 OLP	37	17	500	35	1
DP5650 OLP	44	20	3/8	10	.600	15	50	15	300	21	1/4	1/2	DP5605 OLP	38	17	500	35	2
DP7650 OLP	50	23	3/8	10	.600	15	50	15	300	21	1/4	1/2	DP7600 OLP	44	20	500	35	3
DP5835 OLP	52	24	1/2	13	.750	19	35	11	300	21	3/8	1/2	DP5800 OLP	38	17	500	35	2
DP7850 OLP	53	24	1/2	13	.750	19	50	15	300	21	3/8	1/2	DP7800 OLP	45	20	500	35	4
DP7850 OLP121	53	24	1/2	13	.750	19	50	15	300	21	1/2	1/2	DP7800 OLP	45	20	500	35	4
Medium Pressure (Dil Re	els	Maxir	num	tempera	ature	210°	F (99	°C)							•		
DP7650 OMP	55	25	3/8	10	.690	18	50	15	2600	179	3/8	1/2	DP7600 OMP	45	20	3000	207	3
DP5835 OMP	54	24	1/2	13	.820	21	35	11	3000	207	1/2	1/2	DP5800 OMP	40	18	3000	207	2
DP7850 OMP	64	29	1/2	13	.820	21	50	15	3000	207	1/2	1/2	DP7800 OMP	45	20	3000	207	4
High Pressure Grease Reels Maximum temperatu								°F (9	9 °C)									
DP7450 OHP	27	1/4	6	.580	15	50	15	5000	345	1/4	1/2	DP7400 OHP	44	20	5000	345	3	
DP5635 OHP	43	20	3/8	10	.730	19	35	11	4800	331	3/8	1/2	DP5600 OHP	40	18	5000	345	2
DP7650 OHP	65	29	3/8	10	.730	19	50	15	4800	331	1/4	1/2	DP7600 OHP	46	21	5000	345	3

Low pressure reels furnished standard with PVC hose. Medium pressure reels furnished standard with S.A.E. 100R1-AT (3/8") or S.A.E. 100R17 (1/2") one wire braid hose. High pressure reels furnished standard with S.A.E. 100 R2T two wire braid hose. Reference page 6 for guide arm positions



Visit reelcraft.com/quick-ship for a complete list of Quick Ship Reels - models that can be shipped same day when the order is received by 1:00 PM Eastern Time for quantities of 10 or fewer.



Interactive Reel Catalog

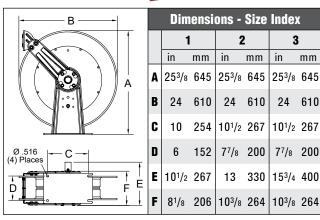
Visit www.reelcraft.com/catalog for complete product specifications, available parts and accessories. Prop 65: A WARNING:

Cancer and Reproductive Harm www.P65Warnings.ca.gov.



Heavy Duty Dual Pedestal Hose Reels | Series 80000 / D80000





Heavy Duty Spring Retractable Reels Air/Water/Oil/Grease - 3/8", 1/2", 3/4", 1" I.D.

Reelcraft's Series 80000 and D80000 spring retractable reels incorporate the most current design and manufacturing techniques to increase service life and performance. The all-steel construction and a baked-on powder coat finish combine to produce a rugged, corrosion-resistant product suitable for a wide variety of heavy duty applications. Series D80000 reels are also supplied with Reelcraft's ball-bearing style swivel.

For all metric thread connections over 1/2" add the suffix number 70 to indicate BSPT threads - example 83050 OLP70.

Features

mm

- Dual pedestal base and guide arm design are structurally reinforced.
- Five-in-one, heat-treated aluminium casting incorporates main shaft, ratchet, spring arbor and inlet/outlet plumbing in one-piece casting.
- Containerized spring assembly provides safer and easier handling during maintenance.
- Two sealed ball bearings for smooth rotation of main shaft.

Model	Ship Wei			se D.	Ho: O.I		Ho Len	se gth	**N Press		NPT(M) Hose Outlet	NPT(F) Reel Inlet	Model without hose	Ship Wei		Press	sure	Size Index
with Hose	lbs	kg	in	mm	in	mm	ft	m	psi	bar	in	in	& bumper	lbs	kg	psi	bar	#
Low Pressure Air/	Water	Ree	ls 1	Vlaxim	um ten	nperat	ure 15	0 °F (65 °C) ι	v/hose	e / 210 °F (99 °	°C) w/o hos	e **Maximum wor	king p	ressi	ıre at 7	0 °F (2	20 °C)
81075 OLP	76	34	3/8	10	.600	15	75	23	300	21	3/8	1/2	81000 OLP	77	35	500	35	1
81100 OLP	82	37	3/8	10	.600	15	100	30	300	21	3/8	1/2	81000 OLP	77	35	500	35	1
82075 OLP	87	39	1/2	13	.750	19	75	23	300	21	1/2	1/2	82000 OLP	82	37	500	35	1
82100 OLP	95	43	1/2	13	.750	19	100	30	300	21	1/2	1/2	82000 OLP	82	37	500	35	1
GCD85100 OLP*	95	43	5/8	16	1.000	25	100	30	250	17	3/4 NH	3/4 NH	Not available with	out ho	ose			3
83050 OLP	88	40	3/4	19	1.075	27	50	15	250	17	3/4	3/4	83000 OLP	77	35	500	35	1
GC83050 OLP*	89	41	3/4	19	1.075	27	50	15	250	17	3/4 NH	3/4 NH	Not available with	out ho	ose			1
D83075 OLP	102	46	3/4	19	1.075	27	75	23	250	17	3/4	3/4	D83000 OLP	83	38	500	35	2
D84035 OLP	97	44	1	25	1.375	35	35	11	250	17	3/4	1	D84000 OLP	91	41	500	35	3
D84050 OLP	103	47	1	25	1.375	35	50	15	250	17	3/4	1	D84000 OLP	91	41	500	35	3
Medium Pressure	Oil Ro	eels	Max	ximun	ı tempe	eratur	e 210 °	°F (99	°C)									
82075 OMP	101	46	1/2	13	.850	22	75	23	2000	138	1/2	1/2	82000 OMP	82	37	3000	207	1
82100 OMP	109	49	1/2	13	.850	22	100	30	3000	207	1/2	1/2	82000 OMP	82	37	3000	207	1
83050 OMP	98	44	3/4	19	1.188	30	50	15	1250	86	3/4	3/4	83000 OMP	84	38	1500	103	1
D84050 OMP	122	55	1	25	1.400	36	50	15	1275	88	1	1	D84000 OMP	86	39	1500	103	3
High Pressure Gre	ase R	eels	Ma	aximu	m temp	eratu	e 210	°F (9	9 °C)									
81075 OHP	111	50	3/8	10	.730	19	75	23	4800	331	3/8	3/8	81000 OHP	85	39	5000	345	1
81100 OHP	127	58	3/8	10	.730	19	100	30	4800	331	3/8	3/8	81000 OHP	85	39	5000	345	1
Low pressure reels furnish													1-AT (3/4"), or S.A.E. 100					gh

Prop 65: A WARNING: Cancer and Reproductive Harm www.P65Warnings.ca.gov.



Interactive Reel Catalog

Visit www.reelcraft.com/catalog for complete product specifications, available parts and accessories.



Visit reelcraft.com/quick-ship for a complete list of Quick Ship Reels - models that can be shipped same day when the order is received by 1:00 PM Eastern Time for quantities of 10 or fewer.



Heavy Duty Low Profile Hose Reels | Series SD10000

Spring Retractable Low Profile Reels Air/Water/Oil/Vacuum Recovery - 3/4", 1" I.D.

Series SD10000 hose reels are designed to facilitate larger diameter 3/4" and 1" hose up to 50 ft. They feature a high quality external drive spring and a heavy gauge all-bolted together frame. The containerized external drive spring assembly offers easier handling during maintenance. This is the most compact reel in its class, making it ideal for mounting in truck cabinets or other areas where space is limited.

Features

- Reel features extreme space saving design, ideal for applications with minimal space constraints.
- Reel is built with high quality industrial grade components for superior strength and design.







- High impact UHMW guide rollers
- Corrosion resistant powder coat paint
- 13/8" solid main shaft
- Four 5/8" tie rods maintain reel integrity and provide added support
- Ultra low profile design for mounting in cabinetry
- Ductile iron fluid path parts
- Stainless latch spring and widened aluminum ratchet/pawl
- Torsion spring for longer service life

E		S	ize In	dex	
 F - 		1	l	2	2
		in	mm	in	mm
	A	18 ¹ / ₄	464	18 ¹ / ₄	464
	В	19 ¹ /8	486	191/8	486
	C	14	356	14	356
	D	11 ¹ / ₄	286	13 ¹ / ₄	337
Ø 500	E	183/4	476	203/4	527
	F	8	203	10	254

All models are bottom wind unless otherwise specified. Additional bracket required for other guide arm positions.

Model with Hose	Ship Wei		Ho I.I	se D.	Hos O.D			se igth	**N Pres		NPT(M) Hose Outlet	NPT(F) Reel Inlet	Model without hose	Ship We	ping ight	Press	sure	Size Index
MIIII HUSE	lbs	kg	in	mm	in n	ım	ft	m	psi	bar	in	in	& bumper	lbs	kg	psi	bar	#
Low Pressure A	Air/Wa	iter R	leels	Ma	ximum 1	temp	eratu	re 150	°F (65°	°C) w/hc	ose / 210 °F (9	9 °C) w/o h	ose **Maximum	worki	ing pr	essure at	t 70 °F	(20 °C)
SD13035 OLP	95	43	3/4	19	1.188	30	35	11	250	17	3/4	1	SD13000 OLP	85	39	500	35	1
SD13050 OLP	105	48	3/4	19	1.188	30	50	15	250	17	3/4	1	SD13000 OLP	85	39	500	35	1
SD14035 OLP	102	46	1	25	1.375	35	35	11	250	17	3/4	1	SD14000 OLP	85	39	500	35	1
SD14050 OLP	125	57	1	25	1.375	35	50	15	250	17	3/4	1	SD14005 OLP	92	42	500	35	2
Medium Pressi	ure Oi	l Ree	ls	Maxir	num ten	npera	ture	210°	F (99 °C	:)								
SD13035 OMP	95	43	3/4	19	1.188	30	35	11	1250	86	3/4	1	SD13000 OMP	85	39	3000	207	1
SD13050 OMP	105	48	3/4	19	1.188	30	50	15	1250	86	3/4	1	SD13000 OMP	85	39	3000	207	1
Vacuum Recov	ery Re	eels	Max	ximur	n tempe	ratur	e 210) °F (99 °C)									
SD13035 OVP	95	43	3/4	19	1.260	32	35	11	28 Hg~	300 psi	3/4	1	SD13000 OVP	85	39	28 Hg~5	00 psi	1
SD13050 OVP	105	48	3/4	19	1.260	32	50	15	28 Hg~	300 psi	3/4	1	SD13000 OVP	85	39	28 Hg~5	00 psi	1
SD14035 OVP	102	46	1	25	1.496	38	35	11	28 Hg~	250 psi	1	1	SD14000 OVP	85	39	28 Hg~5	i00 psi	1
SD14050 OVP	125	57	1	25	1.496	38	50	15	28 Hg~	250 psi	1	1	SD14005 OVP	92	42	28 Hg~5	00 psi	2
NOTE: Vacuum recove	ery reel	capacit	ies bas	ed on u	ising SAE	100 R4	hose	or equi	velant. Max	imum 0.D	. is 1.500".							

Visit reelcraft.com/quick-ship for a complete list of Quick Ship Reels - models that can be shipped same day when the order is received by 1:00 PM Eastern Time for quantities of 10 or fewer.



Interactive Reel Catalog

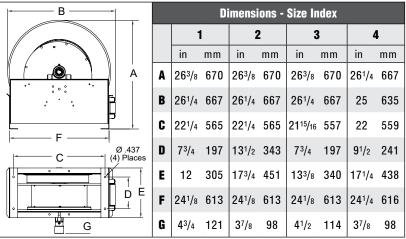
Visit www.reelcraft.com/catalog for complete product specifications, available parts and accessories.

Prop 65: A WARNING: Cancer and Reproductive Harm www.P65Warnings.ca.gov.

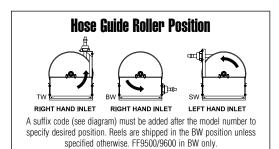
Vehicle-Mount Hose Reels | series 9000

Ultimate Duty Spring Retractable Reels Air/Water/Oil/Grease - 3/8", 1/2", 3/4", 1", 11/4", 11/2" I.D.

Series 9000 mobile base reels offer the greatest amount of stability for high volume air, water, oil, and grease. Ideal for portable service trucks, permanent service or plant work areas. A durable baked-on powder coat finish produces a rugged corrosion resistant product suitable for a wide variety of heavy duty applications. Basic reels without hose will handle air, water or oil; consult Reelcraft for other applications.







**Series G9000 reels have an external drive spring and a removable gooseneck.

Model with Hose	Ship _l Wei		Ho I.I		Hos O.D		Ho: Len		**M Press		NPT(M) Hose Outlet	NPT(F) Reel Inlet	Model without hose	Ship Wei		Press	ure	Size Index
WILLI HUSE	lbs	kg	in	mm	in r	nm	ft	m	psi	bar	in	in	& bumper	lbs	kg	psi	bar	#
Low Pressure A	\ir/Wat	ter Re	eels	Maxi	mum ter	npera	ture 1	50 °F	(65 °C)	w/hos	se / 210 °F (99	°C) w/o ho:	se **Maximum wor	king p	ressi	ure at 7	0 °F (20 °C)
E9275 OLP	122	55	1/2	13	.750	19	75	23	300	21	1/2	1/2	E9200 OLP	115	52	500	35	1
E9299 OLP	127	58	1/2	13	.750	19	100	30	300	21	1/2	1/2	E9205 OLP	115	52	500	35	1
E9350 OLP	140	64	3/4	19	1.075	27	50	15	250	17	3/4	3/4	E9300 OLP	115	52	500	35	1
E9375 OLP	152	69	3/4	19	1.075	27	75	23	250	17	3/4	3/4	E9300 OLP	115	52	500	35	1
E9399 OLPBW	143	65	3/4	19	1.075	27	100	30	250	17	3/4	3/4	E9305 OLPBW	115	52	500	35	3
E9450 OLP	157	71	1	25	1.375	35	50	15	250	17	3/4	1	E9400 OLP	115	52	500	35	1
D9465 OLPBW*	164	74	1	25	1.375	35	65	20	250	17	3/4	1	D9405 OLPBW*	115	52	500	35	3
Not available v	vith ho	se	1 1/4	32	1.750	44	50	15				1 1/2	FF9500 OLPBW	125	57	600	41	2
Not available v	vith ho	se	1 1/2	38	2.000	51	50	15				1 1/2	FF9600 OLPBW	135	61	600	41	2
Medium Pressu	ıre Oil	Reel	s M	aximu	ım temp	eratu	re 210	°F (9	9 °C)									
E9275 OMP	131	59	1/2	13	.820	21	75	23	3000	207	1/2	1/2	E9200 OMP	117	53	3000	207	1
E9350 OMP	142	64	3/4	19	1.188	30	50	15	1250	86	3/4	3/4	E9300 OMP	117	53	3000	207	1
Not available v	vith ho	se	3/4	19	1.188	30	75	23				3/4	G9300 OMPBW**	160	73	3000	207	4
E9450 OMP	160	73	1	25	1.480	38	50	15	3000	207	1	1	E9400 OMP	120	54	3000	207	1
Not available v	vith ho	se	1	25	1.480	38	75	23				1	G9400 OMPBW**	159	72	3000	207	4
High Pressure	Grease	Ree	is N	laxim	um tem	peratu	re 210) °F (9	99 °C)									
E9175 OHP	153	69	3/8	10	.730	19	75	23	4800	331	3/8	1/2	E9100 OHP	118	54	5000	345	1
Low pressure reels fur furnished standard wit													S.A.E. 100R1-AT (3/4") one ons.	wire bra	aid hos	e. High p	ressure	reels

Prop 65: MARNING: Cancer and Reproductive Harm www.P65Warnings.ca.gov.



Interactive Reel Catalog

Visit **www.reelcraft.com/catalog** for complete product specifications, available parts and accessories.



Visit reelcraft.com/quick-ship for a complete list of Quick Ship Reels - models that can be shipped same day when the order is received by 1:00 PM Eastern Time for quantities of 10 or fewer.

Twin Hydraulic Hose Reels | Series TH

Twin Hose, Spring Retractable Reels Dual Hydraulic - 1/4", 3/8", 1/2" I.D.

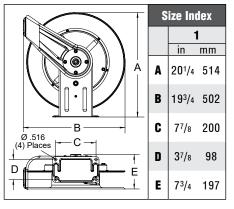
Reelcraft's hydraulic reels are used for medium pressure dual hydraulic hose applications and are ideal for operating hydraulic cylinders, tools and equipment. All twin hydraulic models include a full flow, high volume swivel for maximum product delivery. Series TH reels incorporate contemporary engineering and manufacturing techniques for high quality performance. Reels are all-steel construction and compact for applications with critical space requirements.

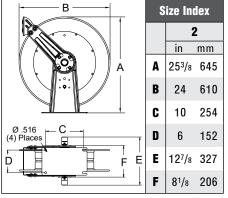
TH7445 OMP

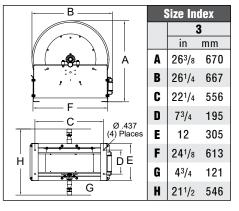
Applications

- Cranes
- Construction equipment
- Hydraulic tools
- Vehicle extraction tools
- Aerial device

- Hydraulic cylinders
- Tree cutters
- Digger derricks
- Railroad maintenance tools







Model	Ship Wei	ping ght	Hos 1.0		Hos O.I		_	se gth	Press	sure	NPT(M) Hose Outlet	NPT(F) Reel Inlet	Model without hose	Ship Wei		Press	sure	Size Index
with Hose	lbs	kg	in	mm	in ı	mm	ft	m	psi	bar	in	in	& bumper	lbs	kg	psi	bar	#
Medium Pressur	e Hyd	raulio	: Hose	Rec	els N	Maxin	num	temp	erature	210°	F (99 °C)							
TH5425 OMP	34	15	1/4	6	.530	13	25	8	2000	138	1/4	1/4	TH5400 OMP	24	11	3000	207	pg. 10
TH7445 OMP	60	27	1/4	6	.530	13	45	14	2000	138	1/4	1/4	TH7400 OMP	44	20	3000	207	1
THA7630 OMP	53	24	3/8	10	.660	17	30	9	2000	138	3/8	3/8	THA7600 OMP	44	20	3000	207	1
TH86050 OMP	99	45	3/8	10	.710	18	50	15	2000	138	3/8	3/8	TH86000 OMP	88	40	3000	207	2
THA7825 OMP	57	26	1/2	13	.850	22	25	8	2000	138	3/4 JIC(F)	1/2	THA7800 OMP	50	23	3000	207	1
TH88050 OMP	104	47	1/2	13	.850	22	50	15	2000	138	1/2	1/2	TH88000 OMP	88	40	3000	207	2
TH9265 OMPBW	155	70	1/2	13	.910	24	65	20	2000	138	1/2	1/2	TH9200 OMPBW	120	54	3000	207	3
Reference page 6 for gui	de arm	positio	ns. Hose	e spec	ifications	- poly	ester e	astom	er tube wi	th propr	ietary polyurethan	e blend, perfora	ted black cover.					

QS'

Visit **reelcraft.com/quick-ship** for a complete list of Quick Ship Reels - models that can be shipped same day when the order is received by 1:00 PM Eastern Time for quantities of 10 or fewer.



Interactive Reel Catalog

Visit **www.reelcraft.com/catalog** for complete product specifications, available parts and accessories.

Prop 65: 🗥 WARNING:

Cancer and Reproductive Harm www.P65Warnings.ca.gov.

Fuel Delivery & Grounding Reels | Series F / Series G



Spring Retractable Fuel Reels

3/4", 1", 11/4", 11/2" I.D.

Reelcraft's spring retractable fuel delivery reels, equipped with fuel compatible seals, incorporate metal forms to insure the greatest possible strength and are ideal for mobile and permanent-mount applications. These rugged, corrosion-resistant reels are suitable for a wide variety of fuel applications including E85. Series F/FD/FE/FSD reels are all supplied with our ball-bearing style swivel.

Diesel Exhaust Fluid (DEF) Dispensing Reels also available

Visit www.reelcraft.com/catalog for all available models.

Model with Hose	Ship _l Wei		Ho I.I		Hos O.D		Ho Len		Pres	sure	NPT(M) Hose Outlet	NPT(F) Reel Inlet	Model without hose	Ship Wei		Press	sure	Size Index	Size Index
WILLI NUSC	lbs	kg	in	mm	in m	ım	ft	m	psi	bar	in	in	& bumper	lbs	kg	psi	bar	Page	#
Low Pressure Fue	el Ree	ls	Maxin	num 1	tempera	ture	150 °	F (6	5 °C)	w/ho	se / 210 °F (9	9°C) w/o h	ose						
F7925 OLP	47	21	3/4	19	1.188	30	25	8	*50	3	3/4	3/4	F7900 OLP	45	20	500	35	11	
F83050 OLP	89	40	3/4	19	1.188	30	50	15	*50	3	3/4	3/4	F83000 OLP	74	34	500	35	14	1
FD83075 OLP	115	52	3/4	19	1.188	30	75	23	*50	3	3/4	3/4	FD83000 OLP	82	37	500	35	14	2
FD84035 OLP	94	43	1	25	1.500	38	35	11	*50	3	1	1	FD84000 OLP	84	38	500	35	14	3
FD84050 OLP	115	52	1	25	1.500	38	50	15	*50	3	1	1	FD84000 OLP	84	38	500	35	14	3
FE9350 OLP	140	64	3/4	19	1.188	30	50	15	*50	3	3/4	3/4	FE9300 OLP	115	52	500	35	16	1
FE9450 OLP	157	71	1	25	1.500	38	50	15	*50	3	1	1	FE9400 OLP	115	52	500	35	16	1
FD9350 OLP	140	64	3/4	19	1.188	30	50	15	*50	3	3/4	3/4	FD9300 OLP	114	52	500	35	16	1
FD9450 OLP	157	71	1	25	1.500	38	50	15	*50	3	1	1	FD9400 OLP	113	51	500	35	16	1
Not available with h	iose		1 1/4	32	1.750	44	50	15			1 1/4	1 1/2	FF9500 OLPBW	125	57	600	41	16	2
Not available with h	iose		1 1/2	38	2.000	51	50	15			1 1/2	1 1/2	FF9600 OLPBW	135	61	600	41	16	2
FSD13035 OLP	102	46	3/4	19	1.188	30	35	11	*50	3	3/4	1	FSD13000 OLP	85	39	500	35	15	1
FSD13050 OLP	110	50	3/4	19	1.188	30	50	15	*50	3	3/4	1	FSD13000 OLP	85	39	500	35	15	1
FSD14035 OLP	105	48	1	25	1.500	38	35	11	*50	3	1	1	FSD14000 OLP	85	39	500	35	15	1
FSD14050 OLP	127	58	1	25	1.500	38	50	15	*50	3	1	1	FSD14005 OLP	92	42	500	35	15	2

*Models equipped with UL330 and cUL Nitrile synthetic rubber (ORS) hose. 250 psi minimum burst (17 Bar). Flow rates of fuel hose are reduced by 30% with addition of internal spring type bend restrictors. For example, flow rate of F7925 OLP with internal bend restrictors is 9.0 GPM at 40 psi, flow without internal bend restrictors is 13.0 GPM at 40 psi. See page 6 for guide arm positions.

Prop 65: **MWARNING:** Cancer and Reproductive Harm www.P65Warnings.ca.gov.



Static Discharge / Grounding Reels Series G 3000

Static discharge reels are used to ground equipment operating in hazardous atmospheres. When properly clamped to ground, the static discharge reel dissipates static electrical buildup, reducing the chances of sparking and the potential for explosion.

Model	Cal Exte	ble nded	Clamp	Ma Tei		Cable Notes	Ship Wei	ping ght
	ft	m	Rating	°F	°C		lbs	kg
G 3050	50	15	100 AMP	150	66	Single 7 x 7 stranded steel*	12	5
GS3050**	50	15	100 AMP	150	66	Single 7 x 7 stranded stainless steel*	12	5
G 3050 Y	50	15	100 AMP	150	66	35' (9.2m) plus dual 15' (4.6m) for Y* Total extension 50' (15m)	12	5
G 3050 N	50	15	100 AMP	150	66	Hi-vis orange nylon covered cable^	12	5
GA3100 N	100	30	100 AMP	125	52	Hi-vis orange nylon covered cable^	16	7
GHC3100 N	100	30	100 AMP	125	52	Hi-vis orange nylon covered cable^	12	5
*3/32" OD aircraft cab ^Nylon covered cable						50 ft. of cable. **304 stainless steel housing and hardwa	re.	

QS*

Visit Reelcraft.com/quick-ship for a complete list of Quick Ship Reels - models that can be shipped same day when the order is received by 1:00 PM Eastern Time for quantities of 10 or fewer.



Stainless Steel Spring Retractable Reels

Air/Water/Oil - 3/8", 1/2", 3/4", 1" I.D.

Reelcraft's stainless steel hose reels are ideal for food processing, pre-rinse, wash down, chemical transfer and industrial-solvent handling. Also suitable for coastal, offshore and on-board ship in marine applications where the harsh environment of salt water spray requires the use of stainless steel hose reels. Swivels include Viton® O-rings. Buna seals are available for water applications by adding a -B at the end of the model number.



7800 OLS

D9300 OLSBW

Note: Standard latch parts are made from aluminium. Series 80000 and D80000 stainless reels have an aluminum fluid path. Stainless latch parts and fluid path are available as a standard option by placing a -S at the end (example: OLS-S). Carbon steel reels with stainless steel fluid path are available as standard. *Stainless swivel not available on Series LC reels.

Features

- Full-flow stainless steel shaft and swivel assures maximum product delivery. **Exception:** Series 80000 only on OLS-S models.
- Heavy duty brackets eliminate bending due to angular hose pull.
- Nylon guide rollers reduce hose drag and abrasion.
- Vibration-proof selflocking fasteners assures assembly integrity.
- · 304L stainless steel

Model without hose	Model without hose & bumper	Ship Wei		Ho I.I		Hos O.D		Ho Len	se gth	Press	ure	NPT(F) Outlet		Index	Size Index
& bumper	SS Latch Parts	lbs	kg	in	mm	in r	nm	ft	m	psi	bar	in	in	Page	#
Low and Mediu	m Pressure Reels	Max	imun	n ten	npera	ture 21	0°F	(99°	°C)						
5600 OLS	5600 OLS-S	22	10	3/8	10	.600	15	35	11	500	35	3/8	3/8	10	2
5600 OMS	5600 OMS-S	24	11	3/8	10	.710	18	30	9	3000	207	3/8	3/8	10	2
LC607 OLS*		35	16	3/8	10	.600	15	70	21	300	21	1/4	1/4	refe	er to
LC800 OLS*		33	15	1/2	13	.750	19	50	15	300	21	1/2	1/2	reelcra	ft.com
7800 OLS	7800 OLS-S	41	19	1/2	13	.750	19	50	15	500	35	1/2	1/2	11	
7600 OMS55	7600 OMS-S55	42	19	3/8	10	.710	18	66	20	3000	207	3/8	3/8	11	
7800 OMS	7800 OMS-S	43	20	1/2	13	.850	22	50	15	3000	207	1/2	1/2	11	
82000 OLS	82000 OLS-S	81	37	1/2	13	.750	19	100	30	500	35	1/2	1/2	14	1
82000 OMS	82000 OMS-S	83	38	1/2	13	.850	22	75	23	1500	103	1/2	1/2	14	1
83000 OLS	83000 OLS-S	81	37	3/4	19	1.188	30	50	15	500	35	3/4	3/4	14	1
83000 OMS	83000 OMS-S	83	38	3/4	19	1.188	30	50	15	1250	86	3/4	3/4	14	1
D83000 OLS	D83000 OLS-S	84	38	3/4	19	1.188	30	75	23	500	35	3/4	3/4	14	2
D84000 OLS	D84000 OLS-S	92	42	1	25	1.375	35	50	15	500	35	1	1	14	3
D9200 OLSBW	D9200 OLSBW-S	115	52	1/2	13	.750	19	75	23	500	35	1/2	1/2	16	1
D9300 OLSBW	D9300 OLSBW-S	116	53	3/4	19	1.188	30	75	23	500	35	3/4	3/4	16	1
D9400 OLSBW	D9400 OLSBW-S	117	53	1	25	1.375	35	50	15	500	35	1	1	16	1
D9200 OMSBW	D9200 OMSBW-S	118	54	1/2	13	.850	22	75	23	3000	207	1/2	1/2	16	1
D9300 OMSBW	D9300 OMSBW-S	118	54	3/4	19	1.188	30	50	15	3000	207	3/4	3/4	16	1
For all metric thread co	nnections over 1/2" add	the suff	ix nun	nber 70) to inc	dicate BSF	T thre	ads - e	exampl	le D8300	OLS7	0. Referen	ice page 6	for guid	e arm

Model without	Ship Wei	ping ight	Pres	sure	NPT(F) Outlet	NPT(F) Inlet	I.D.	1/4	6	3/8	10	1/2	13	3/4	19	1	25	Size Index #
Hose	lbs	kg	psi	bar	in	in	0.D.	.530	13	.710	18	.850	22	1.188	30	1.375	35	(see pg. 24)
Manual Crank	Mediu	m Pres	ssure Re	els N	laximum te	mperature	210 °F	(99 °C	C)									
HS18000 M	36	16	3000	207	1/2	1/2		425	130	300	91	200	61					1
HS28000 M	35	16	3000	207	1/2	1/2	Length	625	191	450	137	300	91					2
HS19000 M	38	17	3000	207	3/4	3/4	Len	425	130	300	91	200	61	75	23			1
HS29000 M	36	16	3000	207	3/4	3/4	Hose	625	191	450	137	300	91	125	38			2
HS37000 L	47	21	500	35	1 (M)	1	HC									100	30	refer to reelcraft.com

positions. *Maximum temperature 150 °F (65 °C); includes Buna seals and brass swivel

Visit reelcraft.com/quick-ship for a complete list of Quick Ship Reels - models that can be shipped same day when the order is received by 1:00 PM Eastern Time for quantities of 10 or fewer.



Interactive Reel Catalog

Visit www.reelcraft.com/catalog for complete product specifications, available parts and accessories. Prop 65: A WARNING:

Cancer and Reproductive Harm www.P65Warnings.ca.gov.

Pre-Rinse and Potable Water | Series 4000 / 5000



Spring Retractable Pre-Rinse Reels - 3/8" | D

Engineered for use in environments such as restaurants, institutions, and home and garden applications. Reelcraft's pre-rinse reels include a standard lever-operated spray valve. Available in stainless or powder-coat finish. Rated for hot water up to 180 °F (82 °C).

Hot water washdown and food prep

Commercial use, restaurants, schools, home/garden and more

Spring Retractable Potable (Drinking) Water Reel - 1/2" I.D.

Designed for potable water systems, the A5835 OLBSW23 is suitable for use as a drinking water system component though does not include the NSF/ANSI 61 Certification. Fluid path is stainless steel and CPVC material

Drinking Water

Boats, RVs, buses and much more

						_	0010	,	o, ou	000 0		
Model with Hose		ping ight	Ho: I.L		Hos 1.0			se igth	Pres	sure	NPT(F) Reel Inlet	Size Index
WILLI HUSE	lbs	kg	in	mm	in	mm	ft	m	psi	bar	in	#
Pre-Rinse Hose Re	els	Maxii	mum t	empe	rature 1	80 °F	(82°	C)				
4625 OLPSW5	22	10	3/8	10	.640	16	25	8	125	9	3/8	1
5635 OLPSW5	27	12	3/8	10	.640	16	35	11	125	9	3/8	2
5635 ELPSW5	37	17	3/8	10	.640	16	35	11	125	9	3/8	3
Pre-Rinse Stainles	s Ste	el Hos	e Ree	ls	Maximu	m tem	perat	ure 1	80 °F (82 °C)		
5635 OLSSW5	28	13	3/8	10	.640	16	35	11	125	9	3/8	2
5635 ELSSW5	38	17	3/8	10	.640	16	35	11	125	9	3/8	3
Potable (Drinking)	Wate	r Hose	Reel	s (arden h	ose fi	ting 3	3/4" N	/H thr	eads (I	F)	
A5835 OLBSW23*	28	13	1/2	13	.781	20	35	11	150	10	1/2 male	2
Pressure rating for reel with Reference page 6 for guide			is 250	psi (17	bar). *Max	kimum o	peratin	g tempe	rature is	73 °F (2	23 °C).	

Prop 65: MWARNING: Cancer and Reproductive Harm www.P65Warnings.ca.gov.



A5835 OLBSW23

Interactive Reel Catalog

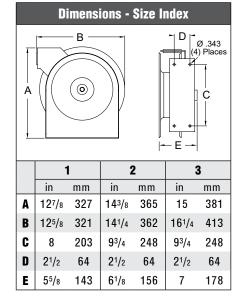
Visit **www.reelcraft.com/catalog** for complete product specifications, available parts and accessories.

Pre-Rinse Reel Features

- Lever-operated spray valve is included
- Optional 360° rotating swivel (600248) offers 20° of angular motion
- Push-Lok®, field replaceable, hoseend fittings
- Reels can be mounted on the wall, ceiling, or under a counter, making water conveniently available

Potable Water Reel Features

- Stainless steel, full flow shaft and PVC swivel
- Convenient fast hook-up and disconnect
- Drain and standard female garden hose outlet fitting are standard
- Maximum operating temperature 73 °F (23 °C)







Spring Retractable Composite Reels Air/Water/Chemical Delivery/Welding

1/4", 3/8", 1/2", 5/8" I.D.

Series S reels are economical, lighter weight, easy to handle and meet the demands of a medium-duty industrial grade reel for continuous operation. Made of corrosion-proof, tough polypropylene, extensive tests have shown it to be highly resistant to the vast majority of acids, alkalis and UV rays. The design protects the hose and allows easy cleaning of both hose and reel. Wall, ceiling or floor mount.

A unique combination of composites and metals

The tough composite polypropylene outer case houses solid brass swivel and fluid path, a steel main shaft and high quality spring steel motor.

Corrosion-resistant, durable

The tough composite polypropylene outer case is UV stabilized and resistant to most acids and alkalis with excellent impact resistance.

Positive latching system

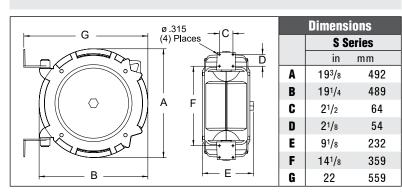
The design of the latching system ensures positive latching in any mounting position.

Unique mounting

The bracket supplied with the reel allows mounting in any position.

Lighter weight

The Series S offers distinct weight advantages due to the composite case construction.







Applications

- Combination air/water
- Water service
- · Hot water wash
- Chemical delivery
- Oxygen acetylene

Model with Hose	Ship Wei			ose D.	Ho O.			se igth	**N Pres		NPT(M) Hose Outlet	NPT(F) Reel Inlet
WILLI HUSE	lbs	kg	in	mm	in	mm	ft	m	psi	bar	in	in
Air* & Water* Hose	Reels	Wo	rking t	tempera	ture 15	0 °F (65	5 °C)					
SGA3650 OLP	21	10	3/8	10	.621	16	50	15	240	17	3/8	3/8
SGA3665 OLP	25	11	3/8	10	.621	16	65	20	240	17	3/8	3/8
SGA3850 OLP	23	10	1/2	13	.781	20	50	15	240	17	1/2	1/2
Water Hose Reel	Garder	ı-style	hose e	end. Wo	rking te	mperat	ure 15	0 °F (6	5 °C)			
SWA3850 OLP	23	10	5/8	16	.750	19	50	15	100	7	3/4 NH	1/2
Hot Water Wash Re	el W	orking	tempe	erature	185 °F ((85 °C).	**Ma	ximum	workin	g press	ure at 86 °F (3	0 °C)
SHA3850 OLP	22	10	1/2	13	.781	20	50	15	240	17	1/2	1/2
Chemical Delivery H	lose R	eel \	Workir	ng temp	erature	140 °F	(60°C)				
SCA3650 OLP	19	9	3/8	10	.621	16	50	15	240	17	3/8	3/8
SCA3850 OLP	22	10	1/2	13	.781	20	50	15	240	17	1/2	1/2
Oxygen/Acetylene H	lose Re	eel \	Norkin	ıg temp	erature	150 °F	(65 °C)				
STW3450 OLP	27	12	1/4	6	.530	13	50	15	300	21	9/16" 18(F) LH-RH	9/16" 18(F) LH-RH
STW3450 OLP E dimension	= 11.25"	/ 286 mr	m. *Air h	ose can b	e used for	water on	these mo	dels.				



Visit us at www.reelcraft.com/catalog

for complete product specifications, available parts and accessories.

Prop 65: MWARNING:

Cancer and Reproductive Harm www.P65Warnings.ca.gov.



Visit Reelcraft.com/quick-ship for a complete list of Quick Ship Reels - models that can be shipped same day when the order is received by 1:00 PM Eastern Time for quantities of 10 or fewer.





Spring Retractable, Hand Crank, Motor Driven

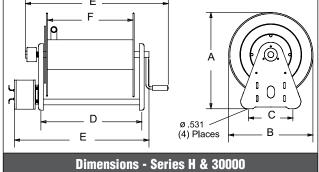
Air/Water - 1/4", 3/8", 1/2" I.D.

Compact design and quality steel construction are incorporated into Reelcraft's full line of pressure wash reels, rated up to 5000 psi. Series PW, H18006 and 30000 reels are able to carry 50 to 425 feet of tangle-free hose and are complete with a high pressure water swivel for maximum product delivery. The high pressure water swivel is designed to handle a broad range of pressures, temperatures and chemicals; perfect for agricultural/marine, equipment cleaning and pressure washing applications.

Applications

- Agriculture
- Equipment cleaning
- Marine
- Pressure washing





			Dimen	sions	- Ser	ies H	& 300	000		
	1	ı	2	2	3	3	4	1	Ę	5
	in	mm	in	mm	in	mm	in	mm	in	mm
A	201/8	413	201/4	514	201/4	514	201/4	514	201/4	514
В	173/4	425	173/4	425	173/4	425	173/4	425	173/4	425
C	10	254	9	229	9	229	9	229	9	229
D	63/8	162	93/4	248	15 ³ / ₄	400	93/4	248	15 ³ / ₄	400
E	133/4	349	193/4	502	253/4	654	17 ⁷ /8	454	237/8	606
F	5	127	6	152	12	305	6	152	12	305
"B"	is overa	ıll lengtl	1.							

1/4 .530	6 13	3/8 .730	10 19	1/2 .850	13 22	Ship Wei		Size Index						
		Hose L	ength					#						
ft	m	ft	m	ft	m	lbs	kg							
Hand Crank Pressure 5000 psi / 345 bar														
H18006 M 150 46 100 30 31 14 1														
200	61	140	43	100	30	41	19	2						
425	130	300	91	200	61	46	21	3						
riven	Press	ure 50	00 psi	/ 345 l	oar									
EA38106 M12D 200 61 140 43 100 30 63 29 4														
425	130	300	91	200	61	71	32	5						
Max temperature 212 °F (100 °C). PSI rating based upon 2.4 to 1 safety factor.														
֡	ft ssure 5 150 200 425 iven 200 425	ft m ssure 5000 ps 150 46 200 61 425 130 iven Press 200 61 425 130	Hose L ft m ft ssure 5000 psi / 345 150 46 100 200 61 140 425 130 300 riven Pressure 500 200 61 140 425 130 300	Hose Length ft m ft m ssure 5000 psi / 345 bar 150 46 100 30 200 61 140 43 425 130 300 91 riven Pressure 5000 psi 200 61 140 43 425 130 300 91	Hose Length ft m ft ssure 5000 psi / 345 bar 150 46 100 30 200 61 140 43 100 425 130 300 91 200	Hose Length ft m	Hose Length ft m ft m ft m lbs	Hose Length ft m ft m lbs kg						

CA38106 M

Model with Hose	Ship Wei		Ho:		Hos O.D		Ho: Len		Pres	sure	NPT(M) Hose Outlet	NPT(F) Reel Inlet	Model without hose	Ship Wei	ping ght	Press	sure	Size Index	Size Index
WILLI HUSE	lbs	kg	in n	nm	in n	ım	ft	m	psi	bar	in	in	& bumper	lbs	kg	psi	bar	Page	#
Spring Driven Reels	Ma	aximı	ım te	mp	eratur	e 21	0°F	(99	°C)										
PW7650 OHP	60	27	3/8	10	.730	19	50	15	4800	331	1/4	1/2	PW7600 OHP	43	20	5000	345	11	
PWD76075 OHP	90	41	3/8	10	.730	19	75	23	4800	331	1/4	1/2	PWD76005 OHP	60	27	5000	345	12	2
PW81100 OHP	119	54	3/8	10	.730	19	100	30	4800	331	3/8	1/2	PW81000 OHP	86	39	5000	345	14	1
PSI rating based upon 2.4 to	1 safet	y facto	r. Refe	rence	page 6	for g	uide ar	m po	sitions.										

Prop 65: MWARNING: Cancer and Reproductive Harm www.P65Warnings.ca.gov.



Interactive Reel Catalog

Visit www.reelcraft.com/catalog for complete product specifications, available parts and accessories.



Visit reelcraft.com/quick-ship for a complete list of Quick Ship Reels - models that can be shipped same day when the order is received by 1:00 PM Eastern Time for quantities of 10 or fewer.

CU6050LN

Light Industrial Hand Crank Hose Reels

Reelcraft's Series C hose reels are designed for lighter-duty applications that require longer lengths of hose. The Series C incorporates a balanced brass swivel, brass inlet, lighter weight components and forwardthinking design. Reels in this family benefit from a tough, corrosionresistant powder coat paint. All reels feature a drag break to prevent de-spooling when reel is not in use.



Series CU features our most rigid base design in this series and supports the reel on either side.

Series CT Air/Water/Pressure Wash - 3/8", 1/2" I.D.

The Series CT frame features a tubular design. The inlet is fed through the center of the tube frame, protecting the inlet hose and creating a cleaner look over all.

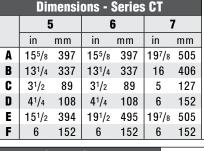
Series CM Pressure Wash - 3/8" I.D.

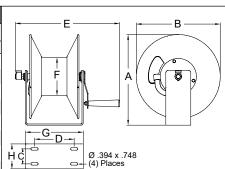
Series CM reels offer the greatest amount of flexibility in this series by featuring a modular mounting platform. Reelcraft can configure custom mounts upon request or the customer may

choose to supply their own.



	Dimensions - Series CT													
	5	5	(;	7	7								
	in	mm	in	mm	in	mm								
A	15 ⁵ /8	397	15 ⁵ /8	397	197/8	505								
В	13 ¹ / ₄	337	13 ¹ / ₄	337	16	406								
C	31/2	89	31/2	89	5	127								
D	41/4	108	41/4	108	6	152								
E	15 ¹ / ₂	394	19 ¹ / ₂	495	197/8	505								
F	6	152	6	152	6	152								





CT6100HN

		Di	mensi	ons -	Serie	s CU		
	1		2	2	3	3	4	ļ
	in	mm	in	mm	in m		in	mm
A	11 ¹ / ₂	292	11 ¹ / ₂	292	143/8	365	143/8	365
В	10 ¹ / ₂	267	10 ¹ / ₂	267	13 ¹ / ₄	337	13 ¹ / ₄	337
C	2	51	2	51	23/8	60	23/8	60
D	65/8	168	11 ¹ /8	283	61/4	159	10 ¹ / ₄	260
E	163/4	425	21 ¹ /8	537	163/4	425	207/8	530
F	4	102	4	102	6	152	6	152
G	93/8 238		13 ⁷ /8	352	91/4	235	13 ¹ / ₄	337
Н	33/8 86		33/8	86	4	102	4	102

Model w/o hose		ping ight		ose D.	Hos 0.0		Ho Len	se gth	Pres	sure	NPT(F) Reel Outlet	NPT(F) Reel Inlet	Size Index
W/U IIUSE	lbs	kg	in	mm	in	mm	ft	m	psi	bar	in	in	#
Low Pressure Ai	r/Wat	er Re	els	Maxim	ıum ter	npera	ture 1	50 °F ((65 °C)				
CU6050LN	12	5	3/8	10	.600	15	50	15	300	21	3/8	3/8	1
CU6100LN	16	7	3/8	10	.600	15	100	100 30 300 21 3/8		3/8	2		
CU8050LN	13	6	1/2	13	.750	19	50	15	300	21	1/2	1/2	3
CU8100LN	20	9	1/2	13	.750	19	100	30	300	21	1/2	1/2	4
CT6050LN	13	6	3/8	10	.600	15	50	15	300	21	1/2	1/2	5
CT6100LN	17	7.5	3/8	10	.600	15	100	30	300	21	1/2	1/2	6
CT8050LN	13	6	1/2	13	.750	19	50	15	300	21	1/2	1/2	5
CT8100LN	17	7.5	1/2	13	.750	19	100	30	300	21	1/2	1/2	6
High Pressure W	lash F	Reels	Ma	ximum	tempe	rature	210°	F (99	°C)				
CT6050HN	13	6	3/8	10	.730	19	50	15	5000	345	3/8	1/2	5
CT6100HN	17	7.5	3/8	10	.730	19	100	30	5000	345	3/8	1/2	6
CTJ6200HN	28	13	3/8	10	.730	19	200	61	5000	345	3/8	1/2	7
CM6050HN	14	6.5	3/8	10	.730	19	50	15	5000	345	3/8	1/2 (M)	8
CM6100HN	18	8	3/8	10	.730	19	100	30	5000	345	3/8	1/2 (M)	9
Reels are supplied without	out hose	Э.											

S Series CM S S S S S S S S S														
in mm in mm B 143/8 365 183/8 467 C 21/2 64 21/2 64 D 31/2 89 31/2 89 E 163/8 416 201/2 521	D	Dimensions - Series CM												
B 143/8 365 183/8 467 C 21/2 64 21/2 64 D 31/2 89 31/2 89 E 163/8 416 201/2 521			3)									
C 21/2 64 21/2 64 D 31/2 89 31/2 89 E 163/8 416 201/2 521			mm	in	mm									
B 31/2 89 31/2 89 E 163/8 416 201/2 521		14 ³ /8	365	18 ³ /8	467									
B 163/8 416 201/2 521	C	2 ¹ / ₂	64	2 ¹ / ₂	64									
B 6" (152) D C Ø .335	D	31/2	89	31/2	89									
13 ¹ / ₄ " 6" (152) D C Ø .335	E	16 ³ /8	416	201/2	521									
		o ç 🖺	E -	5										

Prop 65: 🗥 WARNING: Cancer and Reproductive Harm www.P65Warnings.ca.gov.


Visit Reelcraft.com/quick-ship for a complete list of Quick Ship Reels - models that can be shipped same day when the order is received by 1:00 PM Eastern Time for quantities of 10 or fewer.

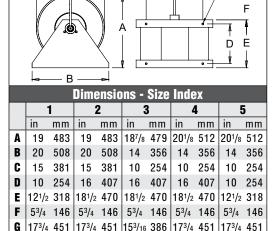
Hand Crank / Motor Driven Reels | series H / 30000

Medium Duty Hand Crank Reels Series H - Air/Water/Oil/Grease - 3/8", 1/2", 3/4" I.D.

Series H is an economical reel designed for medium duty applications requiring long lengths of hose. It is equally suited for plant or field use such as turf care, pest control, steam cleaning and more. Shipped completely assembled, ready to install.

Model without		ping ight	Ho I.I		Ho: 0.1		Ho: Len		Press	sure	NPT(F) Reel Outlet	NPT(F) Reel Inlet	Size Index	
hose	lbs	kg	in	mm	in	mm	ft	m	psi	bar	in	in	#	
Low Pressure	e Air/	Wate	er Ho	se R	eels	Max	tempe	eratu	re 150	°F (6	5 °C)			
H16000	32	15	3/8	10	.600	15	300	91	500	35	1/4	3/8	1	
H26000	34	15	3/8	10	.600	15	450	137	500	35	1/4	3/8	2	
H18005	33	15	1/2	13	.750	19	175	53	1000	69	1/2	1/2	5	
H18000 34 15 1/2 13 .750 19 200 61 1000 69 1/2 1/2 1														
H28005 34 15 1/2 13 .750 19 300 91 1000 69 1/2 1/2 4														
H28000	37	17	1/2	13	.750	19	300	91	1000	69	1/2	1/2	2	
H19000	33	15	3/4	19	1.075	27	105	32	1000	69	3/4	3/4	1	
H29005	36	16	3/4	19	1.075	27	100	30	1000	69	3/4	3/4	3	
H29000	41	19	3/4	19	1.075	27	150	46	1000	69	3/4	3/4	2	
Medium Pres	sure	Oil I	lose	Ree	ls Ma	x ten	npera	ure	210 °F	(99°(C)			
H16000 M	32	15	3/8	10	.710	18	300	91	3000	207	3/8	1/2	1	
H18000 M	34	15	1/2	13	.850	22	200	61	3000	207	1/2	1/2	1	
H19000 M	38	17	3/4	19	1.188	30	80	24	3000	207	3/4	3/4	1	
H29000 M	35	16	3/4	19	1.188	30	150	46	3000	207	3/4	3/4	2	
High Pressur	e Gre	ease	Hose	Ree	els M	ax te	mpera	ture	210 °F	(99°	C)			
H16000 H	35	16	3/8	10	.730	19	250	76	5000	345	3/8	3/8	1	
Hose assemblies carewind on the reel.								nt drur	n damage	fully e	xtend and press	surize hose ar	nd	







Heavy Duty Hand Crank and Motor Driven Reels

Drum diameter 8".

Series 30000 - Air/Water/Oil - 1/4",1/2", 3/4", 1" I.D.

Reelcraft's Series 30000 reels are designed for rugged, heavy duty applications requiring long lengths of hose and large storage capacity. All-bolted unitized construction, full flow swivel and heavy gauge steel frame, spool and drum ensure longest service life. Series 30000's vibration-proof, self-locking fasteners are ideal for industrial or field use such as turf care or pest control.

- ✓ Adjustable spool rotation drag that eliminates hose backlash
- ✓ Nickel-plated swivel with four O-ring options: AFLAS® (standard), Buna, Viton®, FKM or -EPR seals
- ✓ Motor mounting at either end of
- ✓ Optional lock pin to prevent spool rotation when the reel is not in use, S600874

Prop 65: MWARNING: Cancer and Reproductive Harm www.P65Warnings.ca.gov.

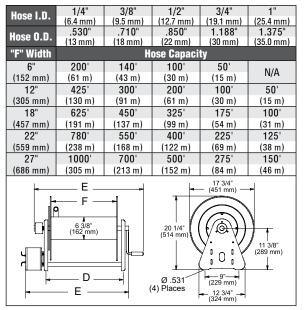


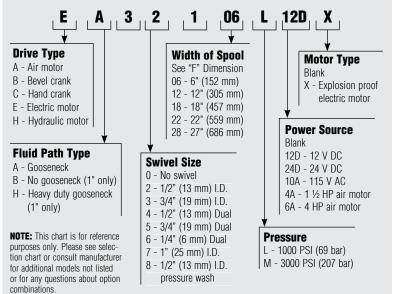
Visit reelcraft.com/quick-ship for a complete list of Quick Ship Reels - models that can be shipped same day when the order is received by 1:00 PM Eastern Time for quantities of 10 or fewer.



EA33112 L12D

Long Hose Lengths | Series 30000





Model without hose		ping ight	Ho 1.1		Hos O.D		Capa	city	Pres	sure	NPT(F) Reel Outlet	NPT(F) Reel Inlet	D			E		F
Without hose	lbs	kg	in	mm		nm	ft	m	psi	bar	in	in	in	mm	in	mm	in	mm
Hand Crank Hose F	Reels	Max	kimum	temp	erature 21	0 °F (99 °C)											
CA32106 L	40	18	1/2	13	.750	19	100	30	1000	69	1/2	1/2	93/4	248	19 ³ / ₄	502	6	152
CA32112 L	46	21	1/2	13	.750	19	200	61	1000	69	1/2	1/2	15 ³ / ₄	400	25 ³ / ₄	654	12	305
CA32118 L	51	23	1/2	13	.750	19	325	99	1000	69	1/2	1/2	21 ³ / ₄	552	31 ³ / ₄	806	18	457
CA32122 L	65	29	1/2	13	.750	19	400	122	1000	69	1/2	1/2	25 ³ / ₄	654	35 ³ / ₄	908	22	559
CA32128 L	69	31	1/2	13	.750	19	500	152	1000	69	1/2	1/2	303/4	781	40 ³ / ₄	1035	27	686
CA32106 M	42	19	1/2	13	.850	22	100	30	3000	207	1/2	1/2	93/4	248	193/4	502	6	152
CA32112 M	46	21	1/2	13	.850	22	200	61	3000	207	1/2	1/2	$15^{3}/_{4}$	400	25 ³ / ₄	654	12	305
CA32118 M	52	24	1/2	13	.850	22	325	99	3000	207	1/2	1/2	213/4	552	31 ³ / ₄	806	18	457
CA33106 L	41	19	3/4	19	1.075	27	50	15	1000	69	3/4	3/4	93/4	248	19 ³ / ₄	502	6	152
CA33112 L	46	21	3/4	19	1.075	27	100	30	1000	69	3/4	3/4	15 ³ / ₄	400	25 ³ / ₄	654	12	305
CA33118 L 51 23 3/4 19 1.075 27 175 53 1000 69 3/4 3/4 21 ³ / ₄ 552 31 ³ / ₄ 806 18 457 CA33112 M 47 21 3/4 19 1.188 30 100 30 3000 207 3/4 3/4 15 ³ / ₄ 400 25 ³ / ₄ 654 12 305																		
CA33112 M 47 21 3/4 19 1.188 30 100 30 3000 207 3/4 3/4 15 ³ / ₄ 400 25 ³ / ₄ 654 12 305																		
CA33118 M 51 23 3/4 19 1.188 30 175 53 3000 207 3/4 3/4 21 ³ / ₄ 552 31 ³ / ₄ 806 18 457																		
CH37118 L*	64	29	1	25	1.375	35	100	30	1000	69	1	1	213/4	552	31 ³ / ₄	806	18	457
CH37122 L*	73	33	1	25	1.375	35	125	38	1000	69	1	1	25 ³ / ₄	654	35 ³ / ₄	908	22	559
CH37128 L*	77	35	1	25	1.375	35	150	46	1000	69	1	1	303/4	781	403/4	1035	27	686
Bevel Crank Hose	Reels	Ma	ximum	temp	erature 2	10 °F (99 °C)											
BA36112 L	57	26	1/4	6	Twin We	elding	250	76	200	14	1/4	1/4	15 ³ / ₄	400	25 ³ / ₄	654	12	305
BA34112 M	54	24	1/2	13	Twin Hyd	Iraulic	100	30	3000	207	1/2	1/2	$15^{3}/_{4}$	400	25 ³ / ₄	654	12	305
Electric Motor Driv	ven Ho	ose Ro	eels	Maxir	num tem	peratu	re 210	°F (99	°C)									
EA32106 L10A	61	28	1/2	13	.750	19	100	30	1000	69	1/2	1/2	93/4	248	19 ⁵ /8	498	6	152
EA32112 L12D	64	29	1/2	13	.750	19	200	61	1000	69	1/2	1/2	15 ³ / ₄	400	237/8	606	12	305
EA32118 L12D	68	31	1/2	13	.750	19	325	99	1000	69	1/2	1/2	213/4	552	295/8	752	18	457
EA33112 L12D	68	31	3/4	19	1.075	27	100	30	1000	69	3/4	3/4	15 ³ / ₄	400	237/8	606	12	305
EA33118 L12D	68	31	3/4	19	1.075	27	175	53	1000	69	3/4	3/4	213/4	552	295/8	752	18	457
EA33112 M12D	71	32	3/4	19	1.188	30	100	30	3000	207	3/4	3/4	15 ³ / ₄	400	23 ⁷ /8	606	12	305
EA33128 M12D	91	41	3/4	19	1.188	30	275	84	3000	207	3/4	3/4	303/4	781	385/8	981	27	686
EA33112 M24D	71	32	3/4	19	1.188	30	100	30	3000	207	3/4	3/4	15 ³ / ₄	400	237/8	606	12	305
EH37118 L12D*	82	37	1	25	1.375	35	100	30	300	21	1	1	213/4	552	31	787	18	457
Air Motor Driven H	ose R	eels	Filter,	regula	ator, lubri	cator	require	d. Max	kimum t	emper	ature 210 °F	(99 °C)						
AA32112 L4A	62	28	1/2	13	.750	19	200	61	1000	69	1/2	1/2	15 ³ / ₄	400	231/4	591	12	305
AA33106 L4A	59	27	3/4	19	1.075	27	50	15	1000	69	3/4	3/4	93/4	248	17 ¹ / ₄	438	6	152
AA33112 L6A	68	31	3/4	19	1.075	27	100	30	1000	69	3/4	3/4	15 ³ / ₄	400	23 ¹ / ₄	591	12	305
Hose assemblies can be qu to indicate BSPT threads -											e and rewind on	the reel. For met	tric thread	connectio	ns over 1/	'2" add the	suffix n	umber 70

Many more reel models available in addition to chart. Please contact manufacturer for details.

Prop 65: 🗥 WARNING:

 $Cancer\ and\ Reproductive\ Harm\ -\ www.P65Warnings.ca.gov.$

Hose Reel Cart and Trailer | series 30000

Portable Hose Reel and Cart



	Hose Reel and Cart Packages
Package	Items Included
600965	12" hand crank hose reel (CA32112 L); 12" hand cart with pneumatic tires (600741-1); 10' inlet hose (600962)
600966	12" hand crank hose reel (CA32112 L); 12" hand cart with semi-pneumatic tires (600741-2); 10' inlet hose (600962)
600967	12" hand crank hose reel (CA33112 L); 12" hand cart with pneumatic tires (600741-1); 10' inlet hose (600963)
600968	18" hand crank hose reel (CB37118 L); 18" hand cart with pneumatic tires (600885-1); 10' inlet hose (S600982-10)

Additional Accessories

Battery box (battery not included): \$600812 Battery cable connector: 600814

Chain guard: S600518

Hose: 1" ID x 100', 1" NPT x 1" NPSH: S600982-100 Hose: 3/4" ID x 150', 3/4" NPT x 1" NPSH: 601044-150 Inlet hose: 1" ID x 10', 1" NPT x 1" NPSH: S600982-10

Operating switch: S600808

Garden Fitting Conversion Kit

1/2" NPTM x 3/4" NH: 260729 3/4" NPTM x 3/4" NH: 261702

Note: Refer to pages 24 and 25 for Series 30000 hose reel dimensions and specifications.

diameter mounting holes.



	Pneumatic	6007	41-1	6008	85-1					
	Semi-Pneumatic	6007	41-2	6008	85-2					
	Reel Size	12	<u>-</u> "	18	3"					
		in	mm	in	mm					
	A		Adjus	able*						
	В	233/4	603	283/4	730					
C 181/4 464 181/4 464										
*Handle height of cart is adjustable to 355	5/8", 38 ⁵ /8", 41 ¹ /2"	or 44 ¹ /2"	. Eight	7/16" (8m	m)					

Hose Reel and Trailer

Reelcraft's rugged, self-contained hose reel trailer easily attaches to most off-road vehicles or carts and is pre-drilled 12" or 18" for Series 30000 hose reels. Reels hold up

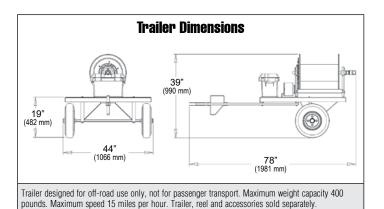
to 100' of 1" I.D. water hose.

Makes spot watering easier, quicker and more convenient. Applications include golf courses, athletic fields, sports turfs, grounds main-

tenance, parks and rec, agriculture and nurseries.

600910

	Hose Reel and Trailer Packages
Package	Items Included
600911	Trailer (600810); Hand rewind hose reel (CB37118 L); 10' lead hose (S600982-10); Roller bracket, top wind (S602133-3)
600910	Trailer (600810); 12 V DC Motor driven hose reel (EB37118 L12D); Switch, complete (S600808); Battery box, battery not included (S600812); Chain guard (S600518); Roller bracket, top wind (S602133-3); Roller bracket, bottom wind (S602132-3); 10' lead hose with 1" I.D. (S600982-10)
600810	Trailer only - does not include hose or reel. Reels designed for trailer include motor driven EB37118 L12D and hand crank CB37118 L. Trailer weight 154 lbs / 70 kg.





Additional Series 30000 Accessories S600812 Battery Box

Battery not included. Supplied with mounting hardware.

Inside dimensions = 9" height x 14" width x $7^{1}/2$ " depth

600814 Battery Cable Connector

Battery not included.

See page 50 for switches, motors and chain guards; refer to reelcraft.com for replacement hoses

Prop 65: MWARNING:

Cancer and Reproductive Harm - www.P65Warnings.ca.gov.

600814

Reelcraft's Reel Configurator

Large Frame Reels

1/2" to 3" I.D.; hose lengths to 610' and more

Reelcraft's new reel configurator guickly and accurately guotes large frame reels. Simply answer a few questions about your reel needs and the configurator can instantly quote your reel. It will also create a 3D model from which a sales drawing and bill of material can be generated that can be sent out for your review. The new configurator allows for shorter lead times for large frame reels and increases the accuracy of the available combinations of reel options.

Improved response time

The configurator has greatly improved our response time to the customer. The traditional 2-3 day quote time has been reduced to only 20 minutes.

More accurate quotes

The configurator's rules based system eliminates incompatibilities and increases the accuracy of the available combinations of reel options. It will also create a 3D model from which a sales drawing and bill of material can be generated that can be sent out for your review.

Reduced product lead time

The improved response time and quote procedure have also decreased the product lead time. The standard 4-6 week product lead time can be reduced to a mere 2-3 weeks with most configured products.

Current capacity

The configurator currently covers 85% of the standard large frame reels sold and manufactured by Reelcraft with hose I.D.'s ranging from 1/2" to 3". More sizes will become available as released.

For an accurate quote, please advise:

- 1. Product to be handled such as air, oil, water, etc.
- 2. Maximum operating pressure in PSI.
- 3. Hose inside diameter (I.D.) and length.
- 4. Desired drive type such as hand crank, electric motor, air motor, etc.
- 5. Any special or additional accessories needed.

NOTE: Not all options are available in every combination. All large frame reels are supplied without hose. Reelcraft's configured reels and custom reels are built to order and not returnable.

Contact Reelcraft to configure a reel for your application!

Custom Capabilities

Don't see what you need? Reelcraft's engineered products group custom builds to your specifications.

- Very few size and weight constraints
- Special finishes / paint options
- Various drive types
- Wide range of pressures



Series 1200 - 1/2", 3/4", 1" I.D.



Series 2400 - 1/2", 3/4", 1" I.D.

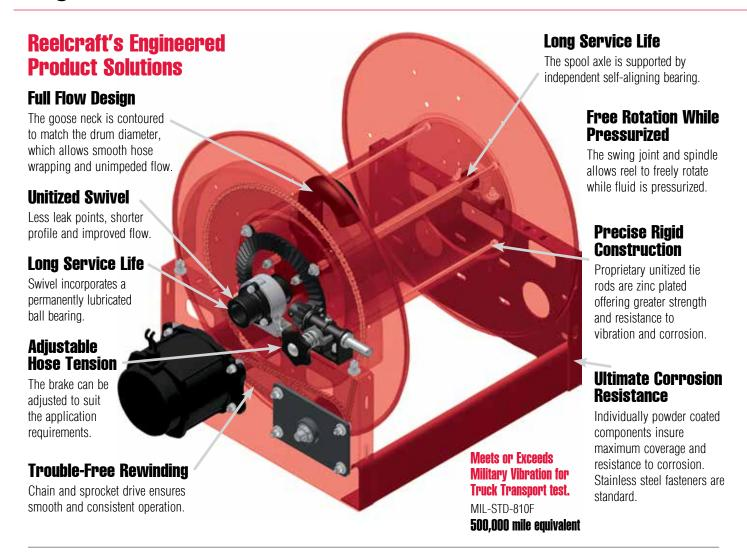


Series 3900 - 1", 1¹/₄", 1¹/₂" I.D. **Series 3700 / 5900 - 2". 3" I.D.**



Series 6000 - 11/2", 2", 21/2", 3" I.D.

Large Frame Reels | Heavy Duty Solutions



Available Ontions and Accessories

Drive Options	Head Diameter	Drum Length	Thread Size	Inlet/Outlet Thread	Thread Style	Fluid Path Material	Pressure (PSI)	Inlet Style	Fluid Path Location/ Direction	Colors
E 12 V DC	19"	6"-36"	1/2"	Female In/	NPT	Aluminum	0-600	Straight	Left Hand Top Wind	Red
NJ 24 V DC	21"	in 2"	3/4"	Male Out	BSPP	Ductile Iron	600-1000	90°	Left Hand Bottom Wind	Black
EP *12 V DC Exp	23"	increments	1"	Female In/Out	BSPT	Stainless	1000-3000	1" LPG**	Right Hand Top Wind	White
EA *115 V AC Exp	25"		11/4"	Male In/			3001-5000	11/2" LPG**	Right Hand Bottom Wind	Gray
EX *230 V AC Exp	28"		11/2"	Female Out			5001-6000	**LPG =		Silver
EJ *24 V DC Exp	31"		2"	Male In/Out				Liquid	Additional Options	Gray Primer
HD Hydraulic	36"		21/2"	Grooved fitting				propane gas	Idler	Yellow
AF 11/2 HP Air	39"		3"	In/Male Out					Chain Guard	Green
AR 4 HP Air	46"		4"	Grooved fitting					Roller Bracket (Top)	Hunter Green
BC Bevel Crank				In/ Female Out					Roller Bracket (Bottom)	Forrest Green
HC Hand Crank		l Options/							Inboard Motor	High Gloss Black
S Storage		e Size							Brake	Burgundy
CR Cable Reel	1/2" Pitch (5/8" Pitch (NOT	E: Not all option	ons availa	ble in every	combination	n. Actual	Auxiliary Bevel Crank	Orange
*Exp = Explosion	3/4" Pitch (ned part numb		•			Hose Boss (Guide)	Bronze
proof motor	Gear Driver		_	and availabilit		ary. I loudo (Jonitade Hoor	orait ioi	Junction Box	See page 49 for
proor motor		Frame/Spool	price	anu avanabini	ly.				Explosion Proof Switch	color options.
	304 S.S. Fr								Solenoid	
	316 S.S. Fr								Circuit Breaker	
		.,							Control Valve	

Sewer Cleaning Reel Twin Hose

Control Valve

Large Frame Hose Reels | Series 1200

Heavy Duty Large Frame Reels Series 1200

1" fluid path for 1/2" through 1" I.D. hose

Rewind: Direct crank rewind or chain and sprocket drive powered by A.C. or D.C. electric motor, compressed air motor, or hydraulic motor. Crank is not supplied on power rewind models. A pin lock assembly is optional on manual rewind reels. A 3/8" pitch chain is standard.

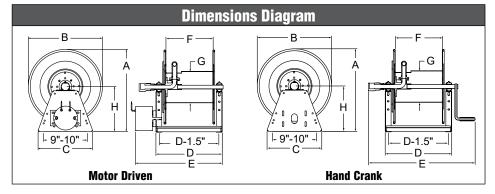
Inlet: 1/2" up to 1" female/male NPT 90° swivel joint. Straight swivel joint may be specified at extra cost.

Gooseneck: 1/2", 3/4", 1" female NPT. Other sizes and/or threads, including garden hose thread, can be furnished when specified.

The standard color for this series is red. See page 49 for color options.



Shown with optional three-way roller bracket.



Fluid Path Material: Ductile iron with E-Coat standard: carbon steel and stainless steel available.

Seal Material: Buna-N standard: AFLAS®, Viton®, FKM, EPR, and lowtemperature Buna-N available. Standard temperatures range from -20 °F (-29 °C) to 225 °F (107 °C). Standard pressures to 3000 psi.

Series 1200 Standard Models

Don't see what you need? See page 27 to configure a reel for your needs. Available options and accessories listed on page 28.

Hose I.D.	in mm	1/2 13	3/4 19	1 25		Sp	eci	ficatio	ons - I	lose C	apaci	ity and	d Reel	Dime	nsion	s	Retraction
Hose O.D.	in mm	0.875 22	1.28 33	1. 563 40	HC =	= Hand	Crank;	; E = Nor	n-Explosi	on Proof	12 V DC	Motor; E	EP = Exp	losion Pr	oof 12 V	DC Motor	Time*
Model without Hose		Hose	Length		We	eight		A	В	C	D	E	F	G	Н	Spool RPM	min:sec
HC1200-19-6-10FF	ft m	120 37	40 12	35 11	lb kg	41 19	in mm	21.1 536	19 483	14 356	11 279	24.5 622	6 152	8 203	11.6 295	N/A	N/A
HC1200-19-12-10FF	ft m	250 76	95 29	80 24	lb kg	43 20	in mm	21.1 536	19 483	14 356	17 432	30.5 775	12 305	8 203	11.6 295	N/A	N/A
EP1200-19-18-10FF	ft m	395 120	145 44	125 38	lb kg	61 28	in mm	21.1 536	19 483	14 356	23 584	31.3 795	18 457	8 203	11.6 295	44.64	1:00
EP1200-19-22-10FF	ft m	395 120	155 47	80 24	lb kg	62 28	in mm	21.1 536	19 483	14 356	27 686	35.3 897	22 559	11.25 286	11.6 295	44.64	0:45
E1200-23-6-10FF	ft m	145 44	70 21	40 12	lb kg	66 30	in mm	25.1 638	23 584	15.4 391	11 279	17.6 447	6 152	11.25 286	13.6 345	44.64	0:15
EP1200-23-12-10FF	ft m	320 98	160 49	100 30	lb kg	68 31	in mm	25.1 638	23 584	15.4 391	17 432	25.3 643	12 305	11.25 286	13.6 345	44.64	0:45
EP1200-21-18-10FF	ft m	400 122	185 56	105 32	lb kg	120 54	in mm	24.1 612	21 533	15.4 391	23 584	31.3 795	18 457	11.25 286	13.6 345	44.64	0:45
EP1200-21-22-10FF	ft m	500 152	225 69	135 41	lb kg	125 57	in mm	24.1 612	21 533	15.4 391	27 686	35.3 897	22 559	11.25 286	13.6 345	44.64	1:00

Built to order, not returnable.

*Hose retraction times, based on largest size hose listed, are approximate and will vary depending on how hose piles on drum. Speed control options also available.

Prop 65: **MWARNING**: Cancer and Reproductive Harm www.P65Warnings.ca.gov.



Large Frame Hose Reels | Series 2400

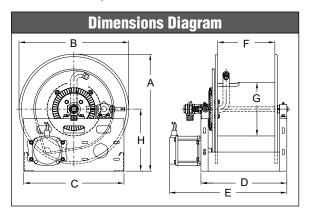
Heavy Duty Large Frame Reels Series 2400

1/2", 3/4" or 1" fluid path for 1/2" through 1" I.D. hose

Rewind: Gear-drive rewind or chain and sprocket drive powered by A.C. or D.C. electric motor, compressed air motor or hydraulic motor.

Inlet: 1/2" up to 1" female/male NPT 90° swivel joint. Straight swivel joint may be specified at extra cost.

Gooseneck: 1/2" up to 1" female/male NPT. Other sizes and/or threads, including male NST and male garden hose thread, can be furnished when specified.





Fluid Path Material: Ductile iron with E-Coat standard; carbon steel and stainless steel available.

Seal Material: Buna-N standard; AFLAS®, Viton®, FKM, EPR, and low-temperature Buna-N available. Standard temperatures range from -20 °F (-29 °C) to 225 °F (107 °C). Standard pressures to 3000 psi.

The standard color for this series is red. See page 49 for color options.

Series 2400 Standard Models

Don't see what you need? See page 27 to configure a reel for your needs. Available options and accessories listed on page 28.

Hose I.D.	in mm	1/2 13	3/4 19	1 25		Sp	ecií	ficatio	ns - F	lose C	apaci	ity and	d Ree	Dime	nsion	S	Retraction
Hose O.D.	in mm	0.875 22	1.28 33	1.563 40				HC = H	and Cra	nk; EP =	Explosi	on Proo	f 12 V [C Motor			Time*
Model without Hose		Hose	Length		We	eight		A	В	C	D	E	F	G	Н	Spool RPM	min:sec
HC2400-19-16-10FF	ft	285	110	60	lb	70	in	22.5	21	21	22	34	16	11.25	13	N/A	N/A
	m	87	34	18	kg	32	mm	572	533	533	559	864	406	286	330		,,, .
HC2400-23-14-10FF	ft	365 111	175 53	100 30	lb ka	74 34	in	24.5 622	23 584	21 533	20 508	32 813	14 356	11.25 286	13 330	N/A	N/A
	m ft	490	250	155	kg Ib	7 8	mm in	24.5	23	21	24	30.5	18	11.25	13		
EP2405-23-18-10FF	m	149	230 76	47	ka	35	mm	24.3 622	23 584	533	610	775	457	286	330	13.39	3:15
	ft	540	265	170	lb	80	in	24.5	23	21	26	32.5	20	11.25	13		
EP2405-23-20-10FF	m	165	203 81	52	kg	36	mm	622	584	533	660	826	508	286	330	13.39	3:30
	ft	660	320	210	lb	84	in	24.5	23	21	30	36.5	24	11.25	13		
EP2405-23-24-10FF	m	201	98	64	kg	38	mm	622	584	533	762	927	610	286	330	13.39	4:30
EP2405-25-8-10FF	ft	265	135	95	lb	72	in	26.5	25	21	14	20.5	8	11.25	14	40.18	0:45
EPZ4U3-Z3-8-1UFF	m	81	41	29	kg	33	mm	673	635	533	356	521	203	286	356	40.10	0.45
EP2405-25-14-10FF	ft	440	225	150	lb	74	in	26.5	25	21	20	26.5	14	11.25	14	12.05	3:45
LI 2400-20-14-10FF	m	134	69	46	kg	34	mm	673	635	533	508	673	356	286	356	12.00	3.40
EP2405-31-8-10FF	ft	465	205	155	lb	74	in	32.5	31	26	14	20.5	8	11.25	17	12.05	3:00
LI 2400-31-0-10FF	m	142	62	47	kg	34	mm	826	787	610	356	521	203	286	432	12.00	3.00
EP2405-31-10-10FF	ft	570	240	185	lb	76	in	32.5	31	24	16	22.5	10	11.25	17	12.05	3:30
LI 2400-31-10-10FF	m	174	73	56	kg	34	mm	826	787	610	406	572	254	286	432	12.00	3.30
EP2405-31-16-10FF	ft	930	405	305	lb	80	in	32.5	31	24	22	28.5	16	11.25	17	12.05	5:45
2. 2.00 01 10 1011	m	283	123	93	kg	36	mm	826	787	610	559	724	406	286	432	12.00	0.40

Prop 65: 🗥 WARNING:

Cancer and Reproductive Harm www.P65Warnings.ca.gov.

Built to order, not returnable.

*Hose retraction times, based on largest size hose listed, are approximate and will vary depending on how hose piles on drum.

Speed control options also available.



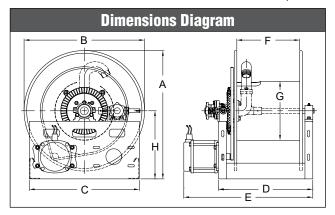
Heavy Duty Large Frame Reels Series 3900

 $1^{1/2}$ " fluid path for 1" through $1^{1/2}$ " I.D. hose

Rewind: Gear-drive rewind or chain and sprocket drive powered by A.C. or D.C. electric motor, compressed air motor or hydraulic motor.

Inlet: 2" straight grooved fitting with 1¹/₂" female NPT straight swivel joint is standard. 2" 90° grooved fitting with 11/2" NPT female available at extra cost.

Gooseneck: 1", 1¹/₄" and 1¹/₂" female/male NPT outlet. Other sizes and/or threads can be furnished and must be specified.





Fluid Path Material: Aluminum standard; ductile iron, carbon steel and stainless steel available.

Seal Material: Low temperature Buna-N standard; Viton®, FKM and EPR also available. Standard temperatures range from -50 °F (-45 °C) to 225 °F (107 °C). Standard pressures to 3000 psi.

The standard color for this series is red. See page 49 for color options.

Series 3900 Standard Models

Don't see what you need? See page 27 to configure a reel for your needs. Available options and accessories listed on page 28.

Hose I.D.	in mm	1 25	1 1/4 32	1 1/2 38		Sp								l Dime		S	Retraction
Hose O.D.	in mm	1.563	1. 813 46	2.063 52				HC = H	and Cra	nk; EP =	Explosi	on Proo	f 12 V E	OC Motor			Time*
Model without Hose		Hose	Length		We	eight		A	В	C	D	E	F	G	Н	Spool RPM	min:sec
HC3900-19-16-15FF	ft	60	50	45	lb	90	in	22.5	21	21	22	31.7	16	11.25	13	N/A	N/A
	m	18	15	14	kg	41	mm	572	533	533	559	805	406	286	330	,,,	
HC3900-19-20-15FF	ft	70 21	65 20	55 17	lb kg	93 42	in	22.5 572	21 533	21 533	26 660	35.7 907	20 508	11.25 286	13 330	N/A	N/A
	ft	100	60	50	kg Ib	87	mm in	24.5	21	21	18	24.5	12	11.25	13		
EP3905-23-12-15FF		30	18	15	kg	39	mm	622	533	533	457	622	305	286	330	40.18	0:30
	ft	155	90	85	lb	93	in	24.5	21	21	24	30.5	18	11.25	13		
EP3905-23-18-15FF	m	47	27	26	kg	42	mm	622	533	533	610	775	457	286	330	40.18	0:45
	ft	225	140	125	lb	100	in	24.5	21	21	32	38.5	26	11.25	13		
EP3905-23-26-15FF	m	69	43	38	kg	45	mm	622	533	533	813	978	660	286	330	13.39	2:45
EP3905-23-28-15FF	ft	240	150	135	lb	103	in	24.5	21	21	34	40.5	28	11.25	13	40.18	1:00
EF3909-23-20-19FF	m	73	46	41	kg	47	mm	622	533	533	864	1029	711	286	330	40.10	1.00
EP3905-25-12-15FF	ft	135	90	50	lb	89	in	26.5	21	21	18	24.5	12	11.25	14	40.18	0:30
EF3303-23-12-13FF	m	41	27	15	kg	40	mm	673	533	533	457	622	305	286	356	40.10	0.30
EP3905-25-20-15FF	ft	230	160	95	lb	97	in	26.5	21	21	26	32.5	20	11.25	14	13.39	2:00
FI 2202-50-10LL	m	70	49	29	kg	44	mm	673	533	533	660	826	508	286	356	13.33	2.00
EP3905-31-12-15FF	ft	215	155	105	lb	92	in	32.5	24	24	18	24.5	12	11.25	17	13.39	2:00
FI 2300-21-15-10LL	m	66	47	32	kg	42	mm	826	610	610	457	622	305	286	432	13.33	2.00
EP3905-31-20-15FF	ft	365	290	190	lb	100	in	32.5	24	24	26	32.5	20	11.25	17	40.18	1:15
	m	111	88	58	kg	45	mm	826	610	610	660	826	508	286	432		

Built to order, not returnable.

*Hose retraction times, based on largest size hose listed, are approximate and will vary depending on how hose piles on drum. Speed control options also available.

Prop 65: MARNING: Cancer and Reproductive Harm www.P65Warnings.ca.gov.



Liquid Propane Reels | Series 3900 LPG / 80000 / D80000

Heavy Duty Large Frame Reels Series 3900 LPG

11/2" or 2" fluid path for 1" through 2" I.D. hose

Rewind: Gear-drive or chain and sprocket drive powered by explosion proof A.C. or D.C. electric motor, compressed air motor or hydraulic motor.

Inlet: Full Circle® UL approved swivels available in 1", $1^{1}/2$ " and 2" as standard. **Available in** polished aluminum

Fluid Path Material: Aluminum **Hose Boss:** (optional accessory):

to choose a flange/end plate material.


The Hose Boss Rewind Assist consists of a rewind switch mounted in an extended arm with two hose rollers.

Heavy Duty Spring Retractable Reels

Series 80000/D80000 - 1/2", 3/4", 1" I.D.

OPTIONS Choose a reel model from the chart below, then use the suffix codes below







Model	Hose	I.D.	Hose C).D.	Capa	city	Pres	sure	Wei	ight	P	\		В	C	;	I	D				:
without hose	in	mm	in r	nm	ft	m	psi	bar	lbs	kg	in	mm	in	mm	in	mm	in	mm	in	mm	in	mm
Series 80000 / D80	0000:	Spring	g Driven	Reel	S																	
LP82000 OL□*	1/2	13	.845	21	100	30	300	21	82	37	25 ³ /8	645	24	610	10	254	6	152	15 ³ /8	391	81/8	206
LP83000 OL□*	3/4	19	1.188	30	50	15	350	24	82	37	253/8	645	24	610	10	254	6	152	153/8	391	81/8	206
LPD83000 OL□*	3/4	19	1.188	30	75	23	350	24	77	35	25 ³ /8	645	24	610	10 ¹ / ₂	267	77/8	200	173/4	451	10 ³ /8	264
LPD84000 OL□*	1	25	1.500	38	50	15	350	24	77	35	25 ³ /8	645	24	610	10 ¹ / ₂	267	77/8	200	17 ⁷ /8	454	10 ³ /8	264
*Choose flange/end plate	materia	I from cl	narts above	. Refer	to page	14 for d	dimensio	n chart.														

Series 3900 LPG model numbers are representative. Final part number assigned upon quote.

Don't see what you need? See page 27 to configure a reel for your needs. Available options and accessories listed on page 28.

Hose I.D. Hose O.D.	in mm in mm	1 25 1. 563 40	1 1/4 32 1.813 46	1 1/2 38 2.063 52			S		ation - Ho chart on p					s	
Model		Hos	e Length			Est. Weight		A	В	C	D	E	F	G	Н
3900-19-20	ft	70	65	55	lb	103	in	22.5	21	21	26	33	20	11.25	13
	m	21	20	17	kg	47	mm	572	533	533	660	838	508	286	330
3900-23-16	ft	140	80	75	l b	100	in	24.5	23	21	22	29	16	11.25	13
	m	43	24	23	kg	45	mm	622	584	533	559	737	406	286	330
3900-23-20	ft	170	110	95	Ib	105	in	24.5	23	21	26	33	20	11.25	13
	m	52	34	29	kg	48	mm	622	584	533	660	838	508	286	330
3900-23-24	ft	210	130	115	lb	110	in	24.5	23	21	30	37	24	11.25	13
	m	64	40	35	kg	50	mm	622	584	533	762	940	610	286	330
3900-25-14	ft	150	105	65	Ib	102	in	26.5	25	21	20	27	14	11.25	14
	m	46	32	20	kg	46	mm	673	635	533	508	686	356	286	356
3900-25-18	ft	210	135	85	l b	105	in	26.5	25	21	24	31	18	11.25	14
	m	64	41	26	kg	48	mm	673	635	533	610	787	457	286	356
3900-23-26	ft m			95 29	lb kg	112 51	in mm	24.5 622	23 584	21 533	32 813	39 991	26 660	15 381	13 330
3900-31-12	ft m			95 29	l b kg	102 46	in mm	32.5 826	31 787	24 610	18 457	25 635	12 305	15 381	17 432
3900-31-22	ft m			185 56	Ib kg	115 52	in mm	32.5 826	31 787	24 610	28 711	35 889	22 559	15 381	17 432

Prop 65: MARNING:

Cancer and Reproductive Harm www.P65Warnings.ca.gov.





Large Frame Hose Reels | series 3700 / 5900

Heavy Duty Large Frame Reels Series 3700 & 5900

2", 3" or 4" fluid path for $1^{1}/2$ " through 4" I.D. hose

Rewind: Gear-drive crank rewind or chain and sprocket drive powered by A.C. or D.C. electric motor, compressed air motor or hydraulic motor.

Inlet: 2" (3700) / 3" (5900) straight grooved fitting is standard. 4" (5900) 90° grooved fitting and 24" diameter drum is standard. 90° grooved fitting swivel joint available at extra cost.

Gooseneck: 2" (3700) / 3" (5900) / 4" (5900) female NPT. Other sizes and/or threads can be furnished and must be specified.

Fluid Path Material: Aluminum standard; carbon steel and stainless steel available.

The standard color for this series is red. See page 49 for color options.

Standard 3700 & 5900 Models



Seal Material: Low temperature Buna-N standard. Temperature range from -50 °F (-45 °C) to 225 °F (107 °C).

Reference page 31 for dimensional drawings.

Don't see what you need? See page 27 to configure a reel for your needs. Available options and accessories listed on page 28.

Hose I.D. Hose O.D.	in mm in mm	2 51 2.563 65	2 1/2 64 3.188 81	3 76 3.75 95		Spe						ty and on Proof				S	Retraction Time*
Model without Hose		Hose	Length		We	eight		A	В	C	D	E	F	G	Н	Spool RPM	min:sec
HC3700-23-20-20VF	ft m	25 8			lb kg	114 52	in mm	24.5 622	23 584	21 533	26 660	35.7 907	20 508	15 381	13 330	N/A	N/A
EP3705-25-20-20VF	ft m	55 17			lb kg	124 56	in mm	26.5 673	25 635	21 533	26 660	32.5 826	20 508	15 381	14 356	13.39	1:00
EP3705-25-24-20VF	ft m	75 23			lb kg	128 58	in mm	26.5 673	25 635	21 533	30 762	36.5 927	24 610	15 381	14 356	13.39	1:30
EP3705-25-32-20VF	ft m	100 30			lb kg	136 62	in mm	26.5 673	25 635	21 533	38 965	44.5 1130	32 813	15 381	14 356	40.18	0:45
EP3705-31-12-20VF	ft m	55 17			lb kg	134 61	in mm	32.5 826	31 787	24 610	18 457	24.5 622	12 305	15 381	17 432	13.39	1:00
EP3705-31-20-20VF	ft m	95 29			lb kg	142 64	in mm	32.5 826	31 787	24 610	26 660	32.5 826	20 508	15 381	17 432	13.39	1:30
EP3705-39-16-20VF	ft m	165 50			lb kg	182 83	in mm	40.5 1029	39 991	24 610	22 559	28.5 724	16 406	15 381	21 533	13.39	2:15
EP3705-39-24-20VF	ft m	250 76			Ib kg	190 86	in mm	40.5 1029	39 991	24 610	30 762	36.5 927	24 610	15 381	21 533	10.04	4:30
HC5900-31-16X15-30VF	ft m		45 14	35 11	lb kg	140 64	in mm	32.5 826	31 787	24 610	22 559	33.8 859	16 406	15 381	17 432	N/A	N/A
EP5905-31-24X15-30VF	ft m		60 18	55	lb kg	150 68	in mm	32.5 826	31 787	24 610	30 762	36.5 927	24 610	15 381	17 432	10.04	1:15
EP5905-31-32X15-30VF	ft m		85 26	70 21	Ib kg	160 73	in mm	32.5 826	31 787	24 610	38 965	44.5 1130	32 813	15 381	17 432	13.39	1:15
EP5905-36-12-30VF	ft m		30 9	35 11	Ib kg	146 66	in mm	37.5 953	36 914	24 610	18 457	24.5 622	12 305	20 508	21 533	13.39	0:30
EP5905-36-16-30VF	ft m		55 17	45 14	Ib kg	150 68	in mm	37.5 953	36 914	24 610	22 559	28.5 724	16 406	20 508	21 533	13.39	0:30
EP5905-39-12-30VF	ft m		55	35 11	lb kg	180 82	in mm	40.5 1029	39 991	24 610	18 457	24.5 622	12 305	20 508	21 533	13.39	0:30
EP5905-39-16-30VF	ft m		90 27	45 14	lb kg	200 91	in mm	40.5 1029	39 991	24 610	22 559	28.5 724	16 406	20 508	21 533	10.04	0:45
EP5905-39-24-30VF	ft m		125 38	65 20	lb kg	210 95	in mm	40.5 1029	39 991	24 610	30 762	36.5 927	24 610	20 508	21 533	10.04	1:15

Built to order, not returnable.

*Hose retraction times, based on largest size hose listed, are approximate and will vary depending on how hose piles on drum. Speed control options also available.

Prop 65: MARNING: Cancer and Reproductive Harm www.P65Warnings.ca.gov.



Large Frame Hose Reels | Series 3800

Heavy Duty Large Frame Reels Petroleum Service

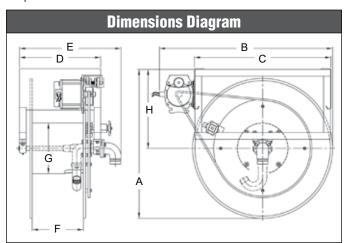
 $1^{1/2}$ " or 2" fluid path for $1^{1/4}$ " through 2" I.D. hose

Rewind: Chain and sprocket drive powered by A.C. or D.C. electric motor, compressed air motor or hydraulic motor. 30° manual rewind assembly available at extra cost.

Inlet: 90° 2" grooved fitting is standard. Straight swivel joints may be specified at no extra cost.

Gooseneck: $1^{1}/4^{"}$, $1^{1}/2^{"}$ or $2^{"}$ female/male NPT is available. Specify male or female fitting and hose size when ordering.

Brakes and locks: Manual friction brake and air operated caliper brake are standard.





Fluid Path Material: Aluminum standard; ductile iron, carbon steel and stainless steel available.

Seal Material: $(1^{1}/4 - 1^{1}/2^{"} \text{ I.D.})$ Low temperature Buna-N standard; Viton®, FKM and EPR also available. (2" I.D.) Buna-N only. Standard temperatures range from -50 °F (-45 °C) to 225 °F (107 °C). Standard pressures to 300 psi.

The standard color for this series is red or gray. See page 49 for color options.

Model numbers are representative. Final part number assigned upon quote.

Don't see what you need? See page 27 to configure a reel for your needs. Available options and accessories listed on page 28.

Hose I.D. Hose O.D.	in mm in mm	1 1/4 32 1.813 46	1 3/8 35 2.000 51	1 1/2 38 2.063 52	2 51 2.563 65			Spec	cificatio	on - Hos	e Capac	ity and	l Reel Di	imensio	ns	
Model			Hose Ler	ıgth			Est. Weight		A	В	C	D	E	F	G	Н
3800-31-10	ft m	130 40	105 32	85 26		lb kg	174 79	in mm	33 838	38.5 978	30 762	16 406	20.25 514	10 254	11.25 286	17.5 445
3800-31-12	ft m	155 47	125 38	105 32		lb kg	176 80	in mm	33 838	38.5 978	30 762	18 457	22.25 565	12 305	11.25 286	17.5 445
3800-31-16	ft m	210 64	170 52	150 46		lb kg	180 82	in mm	33 838	38.5 978	30 762	22 559	26.25 667	16 406	11.25 286	17.5 445
3800-39-7	ft m	120 37	105 32	105 32		lb kg	212 96	in mm	41 1041	43.5 1105	32 813	13 330	17.25 438	17 432	11.25 286	21.5 546
3800-39-9	ft m	160 49	140 43	140 43		lb kg	214 97	in mm	41 1041	43.5 1105	32 813	15 381	19.25 489	9 229	11.25 286	21.5 546
3800-39-11	ft m	240 73	175 53	175 53		lb kg	216 98	in mm	41 1041	43.5 1105	32 813	17 432	21.25 540	11 279	11.25 286	21.5 546
3800-31-13	ft m	170 52	110 34	110 34	70 21	lb kg	178 81	in mm	33 838	38.5 978	30 762	19 483	24.5 622	13 330	15 381	17.5 445
3800-39-12	ft m	230 70	195 59	165 50	110 34	lb kg	218 99	in mm	41 1041	43.5 1105	32 813	18 457	23.5 597	12 305	15 381	21.5 546
3800-39-16	ft m	305 93	255 78	230 70	165 50	lb kg	224 102	in mm	41 1041	43.5 1105	32 813	22 559	27.5 699	16 406	15 381	21.5 546

Prop 65: **MWARNING:** Cancer and Reproductive Harm www.P65Warnings.ca.gov.

Built to order, not returnable.



Heavy Duty Single Wrap Reels Petroleum / Aviation Fuel Service

 $1^{1/2}$ ", 2" or 3" fluid path for $1^{3/8}$ " through 3" I.D. hose

Rewind: Chain and sprocket drive powered by A.C. or D.C. electric motor, compressed air motor or hydraulic motor.

Inlet: 2" grooved fitting is standard for 13/8" through 3" ID hose. 3" grooved fitting is standard for $2^{1/2}$ " and 3" ID hose. $1^{1/2}$ ", 2" and 3" NPT or BSPP available. 90° inlets available.

Gooseneck: 11/2", 2" and 3" NPT or BSPP. Specify male or female threads for gooseneck.

Brakes and locks: Air operated caliper brake and idler assembly is standard. Manual friction brake optional.

Materials: Standard frame and spool assembly are made of heavy duty steel construction. Also available in aluminum. The standard color for this series is red or gray. See page 49 for color options.

Fluid Path Material: Aluminum standard; ductile iron, carbon steel and stainless steel available.

Seal Material: (1³/₈ - 1¹/₂" I.D.) Low temperature Buna-N standard; Viton®, FKM and EPR also available. (2 - 3" I.D.) Buna-N only. Standard temperatures range from -50 °F (-45 °C) to 225 °F (107 °C). Standard pressures to 300 psi.

Model numbers are representative. Final part number assigned upon quote. Don't see what you need? See page 27 to configure a reel for your needs. Available options and accessories listed on page 28.

	P O					p3	,	-			
Hose I.D.	in mm	1 3/8 35	1 1/2 38	2 51	2 1/2 64	3 76		Doo	l Dimo	noiono	
Hose O.D.	in mm	2.000 51	2.063 52	2.563 65	3.063 81	3.750 95		nee	l Dime	IISIUIIS	
Model		31		Length		30		A	В	C	Н
6000-47	ft m	55 17	50 15	30 9	25 8	20 6	in mm	48.5 1232	47 1194	38.5 978	25 635
6000-55	ft m	80 24	75 23	50 15	40 12	35 11	in mm	55.75 1416	55 1397	38.5 978	28.25 718
6000-62	ft m	100 30	100 30	70 21	50 15	50 15	in mm	62.75 1594	62 1575	38.5 978	31.75 806
6000-68	ft m	125 38	120 37	85 26	70 21	60 18	in mm	68.75 1746	68 1727	38.5 978	34.75 883
6000-72	ft m	150 46	140 43	100 30	80 24	70 21	in mm	72.75 1848	72 1829	38.5 978	36.75 933

Hose			R	eel Din	nensio	ns			
I.D.		D		E		F	(. *	1
1.5.	in	mm	in	mm	in	mm	in	mm]
1 3/8"	12	305	18.5	470	2.5	64	18	457	1
1 1/2"	12	305	18.5	470	2.5	64	18	457	
2"	12	305	18.5	470	3.5	89	24	610	1
2 1/2"	13	330	19.5	495	3.5	89	24	610	
3"	14	356	20.5	521	4.5	114	24	610	1

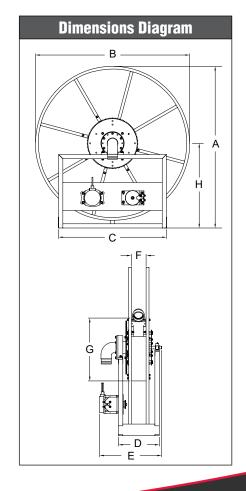
*Drum diameter conforms to API 1529 Appendix A.

Built to order, not returnable.

Prop 65: MARNING: Cancer and Reproductive Harm www.P65Warnings.ca.gov.



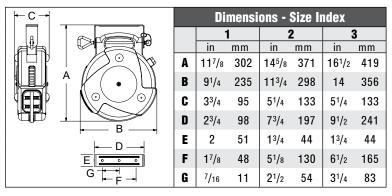






Light/Medium Duty Cord Reels | Series LD / LG / LH

Light/Medium Duty Cord Reels



Series LD Cord Reels

Designed for overhead mounting, these reels are compact, feature a powder coated steel housing, adjustable cable stop and a resettable circuit breaker.

Model	Cord		Cord	Specifi	catio	ons		Volte	Amne	Wei	ght	Size Index
with Cord	Ending	AWG	mm	# Cond	ft	m	Туре	VUILS	viiihə	lbs	kg	#
LD2030 163 9	#9	16	1.33	3	30	9	SJTW	125	10	8	4	1
LD2030 143 9	#9	14	2.08	3	30	9	SJTW	125	13	9	4	1
*Requires a minimum of 5	' hanging ca	ble (outs	ide reel)	. Designed	for ceil	ling r	nount. 2' r	oigtail wi	th 3 pror	ng pluc	inclu	ded.

Series LG Cord Reels

The medium duty Series LG cord reels are constructed from high-impact resistant composite materials to be lighter and compact. They feature an adjustable cable stop, detachable mounting bracket, and a circuit breaker that can be reset.

Model	Cord			d Specif	ficat	ions	;	Volte	Amps	Wei	ght	Size Index
with Cord	Ending	AWG	mm	# Cond	ft	m	Type	Tolts	Milipo	lbs	kg	#
LG3050 143 10	#10	14	2.08	3	50	15	SJTOW	125	12	13	6	2
LG3050 143 9	#9	14	2.08	3	50	15	SJTW	125	13	14	6	2
LG3075 143 9Q	#9Q	14	2.08	3	75	23	SJTOW	125	10	20	9	3
LG3040 123 9	#9	12	3.32	3	40	12	SJTW	125	15	14	6	2
LG3065 123 9Q	#9Q	12	3.32	3	65	20	SJTOW	125	15	24	11	3
*Requires a minimum of fiv	e feet hand	ing cabl	e (outsic	le reel), 3'	piatai	l with	3 prona plu	ua inclu	ded.			

Series LH Hand Crank Reels

Designed with the contractor in mind, Series LH medium-duty hand crank reels are portable and deliver power where and when it is necessary. They feature four circuit breaker protected outlets and a corrosion resistant powder coating.

Model	Cord		Co	rd Spec	ificat	ions		Volte	Amps	Wei	ght
with Cord*		AWG	mm	# Cond	ft	m	Type	Voits	viiihə	lbs	kg
LH2080 143	4 Outlets	14	2.08	3	80	24	SJTW	125	10	15	7
LH3100*	4 Outlets	10	5.37	3	100	30	STW	125	15	13	6
*Does not include cord	d. See Reelcraf	t.com for	dimens	ional infor	mation.						

Products on this page are warranted for 1 year.

Prop 65: A WARNING: Cancer and Reproductive Harm www.P65Warnings.ca.gov.



Interactive Reel Catalog

Visit www.reelcraft.com/catalog for complete product specifications, available parts and accessories.

Cord End Specifications



#2 - Fluorescent Light

13 watt fluorescent light with shock-resistant lamp holder and shatter-resistant tube with switch. (models are UL listed in United States)



#9 - Triple Outlet

Triple outlet with grounded receptacles. For maximum ratings, consult manufacturer. (models are UL listed in United States and Canada)



#9Q - Quad Outlet

Circuit breaker protected, fanned guad 4 grounded NEMA5-15 outlets with LED power "on" indicator light. (models are ETL listed)



#10 - LED Light

1300 Lumen LED with bright COB illumination; grounded 12 amp outlet and on-off switch on handle. (models are ETL listed)





LG3050 143 10









LH2080 143 c(VL)US LISTED

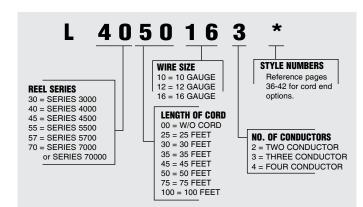






Visit reelcraft.com/quick-ship for a complete list of Quick Ship Reels - models that can be shipped same day when the order is received by 1:00 PM Eastern Time for quantities of 10 or fewer.

Heavy Duty Power Cord Reels | Series L 3000 / L 4000 / L 5000 / L 70000



Model Number Significance

This chart is for reference purposes only. Due to third party listings, reels cannot be ordered by selecting from this chart. Please refer to available model charts on pages 36-42 or consult Reelcraft for any questions about option combinations.

UL / CSA Standard Definitions



UL 355 - UL Standard for Safety Cord Reels GFCI models meet UL requirements for portable GFCI's with open neutral protection.



CSA - C22.2 NO. 21-95 - Cord Sets and Power Supply Cords

Series L 3000 Cord Reels

Reelcraft's Series 3000 reels are all-steel construction and ultra-compact for a wide range of bench mount or mobile applications with critical space requirements. These compact reels easily fit within a 1 ft. x 1 ft. space.



L 3030 123 7Q

, , , , , , ,		-			_						
Model	Cord		Core	l Speci		Volte	Amps	Weight			
with Cord	with Cord Ending		mm²	# Cond	ft	m	Type	70110	Allipo	lbs	kg
L 3030 123 3	Single receptacle NEMA 5-15R, Inlet straight blade plug NEMA 5-15P	12	3.32	3	30	9	SJT0	125	15	23	10
L 3030 123 7Q	Quad box outlet NEMA 5-20R, Inlet straight blade plug NEMA 5-20P	12	3.32	3	30	9	SJT0	125	20	25	11
L 3030 123 X	Flying Lead both ends	12	3.32	3	30	9	SJT0	125	20	24	11
For indoor, non-weathertight applications only. All models UL listed at 125 Volt 60 HZ single phase. Models supplied with 4 ft. inlet cord.											

Under Bench Mount	D	imensi	ons
		in	mm
	A	11 ³ / ₁₆	284
₿ (🕲)	В	11 ¹ / ₁₆	281
	С	9 ¹ / ₄	235
D	D	8	203
G	E	4 ³ / ₁₆	106
CE	F	6	152
- F -	G	2 ¹ / ₂	64

Triple Tap Power Cord Reels

Model	Cord	Cord Specifications					Volte	Amps	Shipping Weight		Size Index	
with Cord	Ending	AWG	WG mm ² [#] Cond ft m Type		Туре	roits	лшрэ	lbs	kg	#		
L 4050 163 9	Triple tap outlet	16	1.33	3	50	15	SJE00W	125	13	26	12	1
L 4545 123 9	NEMA 5-15R, Inlet	12	3.32	3	45	14	SJE00W	125	15	28	13	1
L 70075 123 9	straight blade plug	12	3.32	3	75	23	SEOOW	125	15	71	32	5
L 70100 123 9	NEMA 5-15P 1	12	3.32	3	100	30	SEOOW	125	15	75	34	5
L 4545 123 9G*	Triple tap outlet w/	12	3.32	3	45	14	SJE00W	125	15	29	13	1
L 70075 123 9G*	GFCI NEMA 5-15R, Inlet straight blade	12	3.32	3	75	23	SEOOW	125	15	72	33	5
L 70100 123 9G*	plug NEMA 5-15P	12	3.32	3	100	30	SEOOW	125	15	76	34	5
L 4545 123 9C	Triple tap outlet	12	3.32	3	45	14	SJE00W	125	15	28	13	1
L 70075 123 9C	NEMA 5-15R, Inlet twist lock plug	12	3.32	3	75	23	SEOOW	125	15	71	32	5
L 70100 123 9C	NEMA L5-15P	12	3.32	3	100	30	SEOOW	125	15	75	34	5
L 4545 123 9GC*	Triple tap outlet w/	12	3.32	3	45	14	SJEOOW	125	15	29	13	1
L 70075 123 9GC*	GFCI NEMA 5-15R Inlet twist lock plug	12	3.32	3	75	23	SEOOW	125	15	72	33	5
L 70100 123 9GC*	NEMA L5-15P	12	3.32	3	100	30	SEOOW	125	15	76	34	5

For indoor non-weathertight applications only. All models UL listed at 125 Volt 60 HZ single phase. See page 6 for guide arm positions. Swing brackets or pivot bases should be used if cords are pulled at more than 45°, see page 51. *The GFCI Receptacle is designed to protect from line-to-ground shock hazards. It does not protect against short circuits or overloads; this is the function of the fuse or circuit breaker



Cord End Specifications



#9/9G/9C/9GC - Triple Tap

15 Amp molded triple tap. GFCI protection on #9G only. NEMA 5-15R

Refer to page 41 for dimensional drawings.



Visit reelcraft.com/quick-ship for a complete list of Quick Ship Reels - models that can be shipped same day when the order is received by 1:00 PM Eastern Time for quantities of 10 or fewer.



Interactive Reel Catalog

Visit www.reelcraft.com/catalog for complete product specifications, available parts and accessories. Prop 65: A WARNING:

Cancer and Reproductive Harm www.P65Warnings.ca.gov.

Heavy Duty Power Cord Reels | Series L 4000 / L 5000 / L 70000

Single Receptacle Power Cord Reels

Cord

Ending





- Compact for critical space requirements
- Wall, ceiling or bench
- Adjustable cord stop

Model

with Cord

L 4035 163 3

All models supplied with cord are complete with a 4-5 foot pigtail and three-prong plug (except flying lead reels)

Cord Specifications

ft

m

11

Type

SJTOW

Cond

AWG mm²

- Engineered for industrial/ commercial use
- Durable abrasion and corrosion resistant baked-on powder coat finish

Volts Amps

13 25

125

lbs

kg

1









Cord End Specifications

$\begin{bmatrix} \bigcirc^G \\ \mathbb{I} & \mathbb{I} \\ \mathbb{W} \end{bmatrix}$	#3 - Single Receptacle Single 15 AMP with clamp type strain relief for 16 and 12 AWG cord. NEMA 5-15R
O I W	#3A/3AC - Single Receptacle Single 20 AMP. NEMA 5-20R
GC D	#15B/15BC - Twist Lock Receptacle Single 15 AMP with twist lock connector. NEMA L5-15R
G W	#3B/3BC - Twist Lock Receptacle Single 20 AMP with twist lock connector. NEMA L5-20R

Prop 65: A WARNING: Cancer and Reproductive Harm www.P65Warnings.ca.gov.



Interactive Reel Catalog

L 70100 123 3BC

Visit www.reelcraft.com/catalog for complete product specifications, available parts and accessories.

Refer to page 41 for dimensional drawings.

L 4050 163 3 16 1.33 3 50 15 **SJTOW** 125 13 26 12 Single receptacle L 4525 123 3 12 3.32 3 25 8 **SJEOOW** 125 15 24 11 1 NEMA 5-15R, Inlet 27 L 4545 123 3 12 3.32 3 45 14 SJEOOW 125 15 12 1 straight blade plug L 5550 123 3 12 3.32 3 15 **SJEOOW** 125 44 20 3 50 15 **NEMA 5-15P** L 70075 123 3 12 3.32 3 75 23 **SEOOW** 125 15 70 32 5 L 70100 123 3 12 3.32 100 30 **SEOOW** 125 15 74 34 5 L 4525 123 3A 12 3.32 3 25 8 **SJEOOW** 125 20 25 11 1 Single receptacle L 4545 123 3A 12 3.32 3 45 14 **SJEOOW** 125 20 28 13 NEMA 5-20R, Inlet L 5550 123 3A 12 3.32 3 50 15 SJEOOW 125 20 44 20 3 straight blade plug 12 3.32 75 23 **SEOOW** 125 20 70 32 L 70075 123 3A 3 5 **NEMA 5-20P** L 70100 123 3A 12 3.32 3 100 30 | SEOOW | 125 20 74 34 5 L 4525 123 3AC 12 3.32 8 SJE00W 125 25 11 Single receptacle L 4545 123 3AC 12 3.32 3 45 14 SJEOOW 125 20 28 13 1 NEMA 5-20R, Inlet L 5550 123 3AC 12 3.32 3 50 15 **SJEOOW** 125 20 44 20 3 twist lock plug SEOOW L 70075 123 3AC 12 3.32 3 75 23 125 20 70 32 5 NEMA L5-20P 3.32 **SEOOW** L 70100 123 3AC 12 3 100 30 125 20 74 34 5 L 4525 123 15B 12 3.32 3 8 **SJEOOW** 125 24 25 15 11 1 Twist lock single L 4545 123 15B 12 3.32 3 45 14 SJE00W 125 15 27 12 receptacle NEMA 5-15R, Inlet straight L 5550 123 15B 12 3.32 3 50 15 **SJEOOW** 125 15 44 20 3 blade plug NEMA L 70075 123 15B 12 3.32 3 75 23 **SEOOW** 125 15 70 32 5 5-15P L 70100 123 15B 12 3.32 3 100 30 **SEOOW** 125 15 74 34 5 3.32 3 8 15 24 L 4525 123 15BC 12 25 **SJEOOW** 125 11 1 Twist lock single L 4545 123 15BC 3.32 3 45 14 **SJEOOW** 125 27 12 receptacle NEMA L 5550 123 15BC L5-15R, Inlet twist 12 3.32 3 50 15 **SJEOOW** 125 15 44 20 3 L 70075 123 15BC lock plug NEMA 12 3.32 3 75 23 **SEOOW** 125 15 70 32 5 L5-15P L 70100 123 15BC 12 3.32 3 100 30 **SEOOW** 125 15 74 34 5 L 4525 123 3B 12 3.32 3 25 8 **SJEOOW** 125 20 25 11 Twist lock single L 4545 123 3B 12 3.32 3 45 14 **SJEOOW** 125 20 28 13 receptacle NEMA L 5550 123 3B 5-20R, Inlet straight 12 3.32 3 50 15 **SJEOOW** 125 20 44 20 3 blade plug NEMA L 70075 123 3B 12 3.32 3 75 23 **SEOOW** 125 20 70 32 5 5-20P L 70100 123 3B 12 3.32 3 100 30 **SEOOW** 125 20 74 34 5 L 4525 123 3BC 12 3.32 3 25 8 **SJEOOW** 125 20 25 11 1 Twist lock single L 4545 123 3BC 12 3.32 3 45 14 SJE00W 125 20 28 13 receptacle NEMA 1 L 5550 123 3BC L5-20R, Inlet twist 12 3.32 3 50 15 **SJEOOW** 125 20 44 20 3 lock plug NEMA L 70075 123 3BC 12 3.32 3 75 23 SEOOW 125 20 70 32 5 L5-20P

3.32 For indoor non-weathertight applications only. All models UL listed at 125 Volt 60 HZ single phase. See page 6 for guide arm positions. Swing brackets or pivot bases should be used if cords are pulled at more than 45°, see page 51

12

3

100 30 SEOOW

Visit reelcraft.com/quick-ship for a complete list of Quick Ship Reels - models that can be shipped same day when the order is received by 1:00 PM Eastern Time for quantities of 10 or fewer.

125

20 74



Heavy Duty Power Cord Reels | Series L 4000 / L 5000 / L 70000

Duplex and Quad Box Power Cord Reels

Model	Cord		Cor	d Spec	eifica	atio	ns			Ship Wei	ping aht	SIZE
with Cord	Ending	۸۱۸/۵	mm²	# .	ft	m	Туре	Volts	Amps		kg	Index #
1 4505 400 74				Cond				405	4.5			
L 4525 123 7*	Duplex box outlet	12	3.32	3	25	8	SJEOOW	125	15	27	12	1
L 4545 123 7*	with GFCI NEMA	12	3.32	3	45	14	SJEOOW	125	15	29	13	1
L 5550 123 7*	5-15R, Inlet straight	12	3.32	3	50	15	SEOOW	125	15	45	20	3
L 70075 123 7*	blade plug NEMA	12	3.32	3	75	23	SEOOW	125	15	72	33	5
L 70100 123 7*	5-15P	12	3.32	3	100	30	SEOOW	125	15	76	34	5
L 4525 123 7C*	Duplex box outlet	12	3.32	3	25	8	SJEOOW	125	15	27	12	1
L 4545 123 7C*	with GFCI NEMA	12	3.32	3	45	14	SJE00W	125	15	29	13	1
L 5550 123 7C*	5-15R, Inlet twist	12	3.32	3	50	15	SJEOOW	125	15	45	20	3
L 70075 123 7C*	lock plug NEMA	12	3.32	3	75	23	SEOOW	125	15	72	33	5
L 70100 123 7C*	L5-15P	12	3.32	3		30	SEOOW	125	15	76	34	5
L 4525 123 7A*	Duplex box outlet	12	3.32	3	25	8	SJEOOW	125	20	27	12	1
L 4545 123 7A*	with GFCI NEMA	12	3.32	3	45	14	SJEOOW	125	20	29	13	1
L 5550 123 7A*	5-20R, Inlet straight		3.32	3	50	15	SEOOW	125	20	45	20	3
L 70075 123 7A*	blade plug NEMA	12	3.32	3	75	23	SEOOW	125	20	72	33	5
L 70100 123 7A*	5-20P	12	3.32	3	_	30	SEOOW	125	20	76	34	5
L 4525 123 7AC*	Duplex box outlet	12	3.32	3	25	8	SJE00W	125	20	27	12	1
L 4545 123 7AC*	with GFCI NEMA	12	3.32	3	45	14	SJE00W	125	20	29	13	1
L 5550 123 7AC*	5-20R, Inlet twist	12	3.32	3	50	15	SJE00W	125	20	45	20	3
L 70075 123 7AC*	lock plug NEMA	12	3.32	3	75	23	SEOOW	125	20	72	33	5
L 70100 123 7AC*	L5-20P	12	3.32	3	_	30	SEOOW	125	20	76	34	5
L 4525 123 7B	Duplex box outlet	12	3.32	3	25	8	SJE00W	125	20	27	12	1
L 4545 123 7B	NEMA 5-20R, Inlet	12	3.32	3	45	14	SJE00W	125	20	29	13	1
L 5550 123 7B	straight blade plug	12	3.32	3	50	15	SEOOW	125	20	45	20	3
L 70075 123 7B	NEMA 5-20P	12	3.32	3	75	23	SEOOW	125	20	72	33	5
L 70100 123 7B	NEIWING EGI	12	3.32	2	100		SEOOW	125	20	76	34	5
L 4525 123 7BC	Duplex box outlet	12	3.32	3	25	8	SJEOOW	125	20	27	12	1
L 4545 123 7BC	NEMA 5-20R, Inlet	12	3.32	3	45	14	SJE00W	125	20	29	13	1
L 5550 123 7BC	twist lock plug	12	3.32	3	50	15	SJE00W	125	20	45	20	3
L 70075 123 7BC	NEMA L5-20P	12	3.32	3	75	23	SEOOW	125	20	72	33	5
L 70100 123 7BC	142111111 20 201	12	3.32	3	100	30	SEOOW	125	20	76	34	5
L 4525 123 7P	Quad box outlet	12	3.32	3	25	8	SJE00W	125	15	27	12	1
L 4545 123 7P	NEMA 5-15R, Inlet	12	3.32	3	45	14	SJE00W	125	15	29	13	1
L 5550 123 7P	straight blade plug	12	3.32	3	50	15	SJE00W	125	15	45	20	3
L 70075 123 7P	NEMA 5-15P	12	3.32	3	75	23	SE00W	125	15	72	33	5
L 70100 123 7P		12	3.32	3	100	30	SEOOW	125	15	76	34	5
L 4525 123 7PC	Quad box outlet	12	3.32	3	25	8	SJEOOW	125	15	27	12	1
L 4545 123 7PC	NEMA 5-15R, Inlet	12	3.32	3	45	14	SJEOOW	125	15	29	13	1
L 5550 123 7PC	twist lock plug	12	3.32	3	50	15	SJE00W	125	15	45	20	3
L 70075 123 7PC	NEMA L5-15P	12	3.32	3	75	23	SEOOW	125	15	72	33	5
L 70100 123 7PC		12	3.32	3	100		SE00W	125	15	76	34	5
L 4525 123 7Q	Quad box outlet		3.32	3		8	SJEOOW		20	27		1
L 4545 123 7Q	NEMA 5-20R, Inlet		3.32	3			SJEOOW		20	29		1
L 5550 123 7Q	straight blade plug		3.32	3		15	SJEOOW		20	45	20	3
L 70075 123 7Q	NEMA 5-20P		3.32	3		23	SEOOW	125	20	72	33	5
L 70100 123 7Q		12		3	100		SEOOW	125	20	76	34	5
L 4525 123 7QC	Quad box outlet	12		3	25	8	SJEOOW	125	20	27	12	1
L 4545 123 7QC	NEMA 5-20R, Inlet		3.32	3	45		SJEOOW		20	29	13	1
L 5550 123 7QC	twist lock plug		3.32	3	50		SJEOOW		20	45	20	3
L 70075 123 7QC	NEMA L5-20P		3.32	3	75		SEOOW	125	20	72	33	5
L 70100 123 7QC			3.32	3	100			125	20	76	34	5
For indoor non-weatherti	ght applications only. Al	I mode	els UL lis	sted at 12	25 Vol	t 60 H	IZ single pha	se. See	page 6 f	or gui	de arr	n

For indoor non-weathertight applications only. All models UL listed at 125 Volt 60 HZ single phase. See page 6 for guide arm positions. Swing brackets or pivot bases should be used if cords are pulled at more than 45°, see page 51. *The GFCI Receptacle is designed to protect from line-to-ground shock hazards. It does not protect against short circuits or overloads; this is the function of the fuse







Cord End Specifications

#7/7C - Duplex Outlet Box 15 AMP duplex outlet box with GFCI protection. Includes flip cover. NEMA 5-15R
#7A/7AC/7B/7BC - Duplex Outlet Box 20 AMP duplex outlet box. GFCI protection on #7A/7AC. Includes flip cover. NEMA 5-20R
#7P - Quad Box 15 AMP quad outlet box. Four receptacles. Does not include flip cover. NEMA 5-15R
#7Q - Quad Box 20 AMP quad outlet box. Four receptacles. Does not include flip cover. NEMA 5-20R

Refer to page 41 for dimensional drawings.



Visit reelcraft.com/quick-ship for a complete list of Quick Ship Reels - models that can be shipped same day when the order is received by 1:00 PM Eastern Time for quantities of 10 or fewer.



Interactive Reel Catalog

Visit www.reelcraft.com/catalog for complete product specifications, available parts and accessories.

Prop 65: MWARNING:

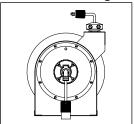
Cancer and Reproductive Harm www.P65Warnings.ca.gov.

Heavy Duty Power Cord Reels | Series L 4000 / L 5000 / L 7000 / L 70000



Ideal for mobile applications, including carts.

Reverse Plug









Cord End Specifications



X - Flying Lead Flying leads on inlet and outlet and conduit box.

Prop 65: MWARNING: Cancer and Reproductive Harm www.P65Warnings.ca.gov.

Refer to page 41 for dimensional drawings. **Interactive Reel Catalog**

Visit www.reelcraft.com/catalog for complete product specifications, available parts and accessories.

Reverse Plug Power Cord Reels

Model	Cord			d Spec	ific	ns	Volts	Δmne	Shipping Weight		Size Index	
with Cord	Ending	AWG	mm²	# Cond.	ft	m	Туре	10163	лшрэ	lbs	kg	#
L 4035 163 3-RP		16	1.33	3	35	11	SJTOW	125	13	25	11	1
L 4050 163 3-RP	Outlet straight	16	1.33	3	50	15	SJE00W	125	13	26	12	1
L 4545 123 3-RP	blade plug NEMA 5-15P,	12	3.32	3	45	14	SJE00W	125	15	28	13	1
L 5550 123 3-RP	Inlet single receptacle	12	3.32	3	50	15	SJE00W	125	15	44	20	3
L 70075 123 3-RP	NEMA 5-15R	12	3.32	3	75	23	SEOOW	125	15	70	32	5
L 70100 123 3-RP		12	3.32	3	100	30	SEOOW	125	15	74	34	5
L 4545 123 3A-RP	Outlet straight	12	3.32	3	45	14	SJE00W	125	20	28	13	1
L 5550 123 3A-RP	blade plug NEMA 5-20P,	12	3.32	3	50	15	SJE00W	125	20	44	20	3
L 70075 123 3A-RP	Inlet Single Receptacle	12	3.32	3	75	23	SEOOW	125	20	70	32	5
L 70100 123 3A-RP	NEMA 5-20R	12	3.32	3	100	30	SEOOW	125	20	74	34	5
L 5750 103 4	RV plug NEMA TT-30P outlet, Flying lead inlet	10	5.37	3	50	15	SOOW	125	30	50	23	4

For indoor non-weathertight applications only. All models UL listed at 125 Volt 60 HZ single phase. See page 6 for guide arm positions. Swing brackets or pivot bases should be used if cords are pulled at more than 45°, see page 51.

Flying Lead Power Cord Reels

Flying Lead Model	Model		Co	rd Spe	cific	atio	ns	Volts/	Volts/	Ship Weig	Size Index	
with Cord	No Cord	AWG	mm²	# Cond	ft	m	Туре	Amps	Amps	lbs	kg	#
L 4025 163 X	L 4000	16	1.33	3	25	8	SJE00W	125 / 13	220/6.5	20	9	1
L 4035 163 X	L 4000	16	1.33	3	35	11	SJEOOW	125 / 13	220 / 6.5	21	10	1
L 4050 163 X	L 4000	16	1.33	3	50	15	SJEOOW	125 / 13	220 / 6.5	22	10	1
	L 4100	16	1.33	4	50	15	SJE00W	125 / 10	220/5	22	10	1
L 4525 123 X	L 4500	12	3.32	3	25	8	SJEOOW	125 / 20	220 / 10	20	9	1
L 4545 123 X	L 4500	12	3.32	3	45	14	SJE00W	125 / 20	220 / 10	22	10	1
	L 5000	10	5.27	3	35	11	SO	125 / 30	220 / 15	29	13	2
	L 5400	12	3.32	3	35	11	SJE00W	125 / 13	220/6.5	25	11	2
L 5550 123 X	L 5500	12	3.32	3	50	15	SJEOOW	125 / 20	220/10	35	16	3
L 70075 123 X	L 70075	12	3.32	3	75	23	SJE00W	125 / 20	220/10	69	31	6
L 70100 123 X	L 70100	12	3.32	3	100	30	SEOOW	125 / 20	220 / 10	73	33	6
L 5550 124 X	L 5500 124	12	3.32	4	50	15	SEOOW		600/16	43	20	3
L 70100 124 X	L 70100 124	12	3.32	4	100	30	SEOOW		600 / 16	75	34	6
L 5750 103 X	L 5700	10	5.27	3	50	15	SEOOW	125 / 30	220 / 15	37	17	4
	L 7000 🛺	6	13.3	4	35	11	SOOW		220 / 45	41	19	7
L 7050 104 X		10	5.27	4	50	15	SEOOW		600 / 20	65	29	7

For indoor non-weathertight applications only. All models UL listed at 125/220 Volt 60 HZ single phase. *Weight of model without cord. Reference page 6 for guide arm positions. Swing brackets or pivot bases should be used if cords are pulled at more than 45°, see

Visit reelcraft.com/quick-ship for a complete list of Quick Ship Reels - models that can be shipped same day when the order is received by 1:00 PM Eastern Time for quantities of 10 or fewer.

Heavy Duty Light Cord Reels | Series L 4000 / L 5000

Light Cord Reels

Model	Cord		Cor	d Spec	cific	atio	ns	Volts	Amns	Shipping Weight		Size Index
with Cord	Ending	AWG	mm²	# Cond	ft	m	Туре	Tolks	лиро	lbs	kg	#
L 4035 163 1	Incandescent lamp.	16	1.33	3	35	11	SJTOW	125	10	23	10	1
L 4050 163 1	Inlet straight blade	16	1.33	3	50	15	SJTOW	125	10	27	12	1
L 4050 A 163 5**	plug NEMA 5-15P	16	1.33	3	50	15	SJE00W	125	13	28	13	1
L 4035 163 1C	Incandescent lamp,	16	1.33	3	35	11	SJTOW	125	10	23	10	1
L 4050 163 1C	nlet twist lock plug NEMA L5-15P	16	1.33	3	50	15	SJEOOW	125	10	27	12	1
L 5245 A 163 6X**	Fluorescent lamp, Inlet straigt blade plug NEMA 5-15P	16	1.33	3	45	14	SEOOW	125	0.13	39	18	2
L 4035 163 10	LED lamp w/ outlet,	16	1.33	3	35	11	SJTOW	125	13	26	12	1
L 4050 163 10	Inlet straight blade plug NEMA 5-15P	16	1.33	3	50	15	SJTOW	125	13	28	13	1
L 4035 163 10C	LED lamp w/ outlet, Inlet twist lock plug	16	1.33	3	35	11	SJTOW	125	13	26	12	1
L 4050 163 10C	NEMA L5-15P	16	1.33	3	50	15	SJEOOW	125	13	28	13	1
L 4035 162 11	LED lamp, Inlet straight blade plug	16	1.33	2	35	11	SJTOW	125	0.3	26	12	1
L 4050 162 11	NEMA 5-15P	16	1.33	2	50	15	SJTOW	125	0.3	28	13	1

For indoor non-weathertight applications only. All models UL listed at 125 Volt 60 HZ single phase. Swing brackets or pivot bases should be used if cords are pulled at more than 45°, see page XX. See page XX for guide arm positions. **Models equipped with automatic on/off switch that activates power.





ı	Dimensions - Size Index													
		1		_	2	3	3	4						
Į		in	mm	in	mm	in	mm	in	mm					
	A	12 ⁷ /8	327	l	365	17 ⁵ /8	448	17 5/8	448					
	В	125/8	321	14 ¹ / ₄	362	16 ³ / ₄	425	16 ³ / ₄	425					
	C	8	203	93/4	248	93/4	248	93/4	248					
	D	21/2	64	21/2	64	21/2	64	21/2	64					
	E	93/8	239	101/2	267	101/2	267	12 ¹ / ₂	318					
	F	13/4	44	21/8	54	21/8	54	21/8	54					

	A
Ø .516 (4) Places	E L

	Dimensions - Size Index												
	;	5	(6	7								
	in	mm	in	mm	in	mm							
A	201/4	514	201/4	514	201/4	514							
В	193/4	502	193/4	502	193/4	502							
C	7 ¹³ / ₁₆	198	713/16	198	7 ¹³ / ₁₆	198							
D	37/8	98	37/8	98	37/8	98							
E	113/4	298	12 ¹ / ₂	318	14 ⁵ /8	371							

Lamp Specifications

#6 - Fluorescent Light



#1 - Incandescent Light (75 watt max) Single receptacle tool tap: Push-through switch, metal grounded guard



#5 - Incandescent Light (100 watt max) Rubber handle with vinyl-coated cage w/o switch or receptacle; Automatic on/off switch at reel guide arm; Complies with NEC #511-3, f., portable lighting equipment; meets OSHA requirements



Explosion proof 13 watt fluorescent hand lamp; Automatic on/off switch at reel guide arm; Suitable for Class 1, Div 1 group C and D locations Note: Reel is not explosionproof.



#10 - LED Light (930 lumens) Two ultra-high intensity 4-watt LEDs; Single 3-watt end spot light; Polycarbonate shatterresistant light tube; In-line tool tap, NEMA 5-15R configuration maximum 12 amp draw

#11 - LED Light (930 lumens) Two ultra-high intensity 4-watt LEDs; Single 3-watt end spot light; Polycarbonate shatterresistant light tube

Visit reelcraft.com/quick-ship for a complete list of Quick Ship Reels - models that can be shipped same day when the order is received by 1:00 PM Eastern Time for quantities of 10 or fewer.



Interactive Reel Catalog

Visit www.reelcraft.com/catalog for complete product specifications, available parts and accessories.

Prop 65: MWARNING: Cancer and Reproductive Harm www.P65Warnings.ca.gov.



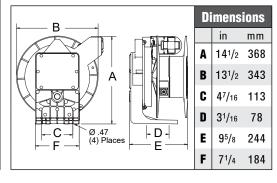
Specialty Cord Reels | Series L NM400 / LS 5000



NEMA 4 Power Cord Reels

Reelcraft's new Series L NM400 cord reels are NEMA 4 rated and designed for protection against water or dust, indoor and outdoor. The guide arm is adjustable every 5° over a 270° arc allowing for the exact configuration to suit a wide range of applications. The containerized drive spring allows for safer, easier handling during maintenance. The heavy duty cast aluminum design and powder coat finish combine to produce a rugged, corrosion-resistant product.

Model	Cord		Cord	Specif	icati	ions		Volts	Amps	THE	ping ight
with Cord	Ending	AWG	$\mathrm{mm^2}$	Cond.	ft	m	Туре	10110	7	lbs	kg
L NM450 163 X		16	1.31	3	50	15	SOW	600	9	43	20
L NM450 143 X		14	2.08	3	50	15	sow	600	13	48	22
L NM445 144 X		14	2.08	4	45	14	SOW	600	11	50	23
L NM425 123 X	Elving Lood	12	3.31	3	25	8	SOW	600	18	44	20
L NM450 123 X	Flying Lead	12	3.31	3	50	15	sow	600	18	50	23
L NM440 124 X		12	3.31	4	40	12	sow	600	14	50	23
L NM440 103 X		10	5.26	3	40	12	SOW	600	22	50	23
L NM430 104 X		10	5.26	4	30	9	SOW	600	16	50	23
All models UL listed at 125	All models UL listed at 125 Volt 60 HZ single phase.										



LS 5445 123 3A LISTED

Dimensions C F A В Ε D 143/8 141/4 93/4 21/2 $10^{1/2}$ 21/8 64 365 362 248 267 54

Stainless Steel Power Cord Reels

Reelcraft's new stainless steel power cord reels are designed for applications where corrosion or sanitation are a concern. The heavy gauge 304L polished stainless steel provides an easy to clean finish and superior corrosion resistance. A robust collector ring assures maximum conductivity current flow. All reels listed include a 4-5' pigtail, multi-positional guide arm, and adjustable cord stop. Models listed are for indoor, non-weathertight applications only.

	-										
Model	Cord		Co	rd Spe	cific	atior	ıs	Volts	Amps	Ship Wei	ping ight
with Cord	Ending	AWG	mm²	Cond.	ft	m	Type			lbs	kg
LS 5445 123 3	Single Receptacle	12	3.32	3	45	14	SJE00W	125	15	31	14
LS 5445 123 3A	Sillyle neceptacle	12	3.32	3	45	14	SJE00W	125	20	32	15
LS 5425 123 3M-WC*		12	3.32	3	25	8	SJE00W	125	15	30	14
LS 5445 123 3M-WC*	Medical Grade Receptacle	12	3.32	3	45	14	SJEOOW	125	15	32	15
LS 5415 123 3M		12	3.32	3	15	5	SJEOOW	125	15	28	13
LS 5425 123 3M		12	3.32	3	25	8	SJE00W	125	15	29	13
LS 5445 123 3M		12	3.32	3	45	14	SJE00W	125	15	31	14
LS 5445 123 7**	D	12	3.32	3	45	14	SJE00W	125	15	33	15
LS 5445 123 7A**	Duplex Box w/GFCI(F)	12	3.32	3	45	14	SJE00W	125	20	33	15
LS 5445 123 7B	Duplex Box	12	3.32	3	45	14	SJE00W	125	20	33	15
LS 5445 123 9	Triple Tap	12	3.32	3	45	14	SJE00W	125	15	32	15
LS 5445 123 9G**	Triple Tap w/GFCI(F)	12	3.32	3	45	14	SJE00W	125	15	33	15
LS 5400	Bare Reel	12	3.32	3	35	11	SJE00W	125	20	24	11
LS 5425 123 X	Flying Lead	12	3.32	3	25	8	SJE00W	125	20	27	12
LS 5445 123 X	riyiliy Leau	12	3.32	3	45	14	SJE00W	125	20	29	13

For indoor non-weathertight applications only, in non-hazardous areas. *Reel includes white cord and white electrical enclosure. The GFCI Receptacle is designed to protect from line-to-ground shock hazards. The Ground Fault Circuit Interrupter does not protect against short circuits or overloads; this is the function of the fuse or circuit breaker. Reference page 6 for guide arm positions. Swing brackets or pivot bases should be used if cords are pulled at more than 45°, see page 51.

> Prop 65: MWARNING: Cancer and Reproductive Harm www.P65Warnings.ca.gov.



Visit reelcraft.com/quick-ship for a complete list of Quick Ship Reels - models that can be shipped same day when the order is received by 1:00 PM Eastern Time for quantities of 10 or fewer.



Heavy Duty Cord and Cable Storage Reels

Hand Crank, Bevel Crank & Motor Driven

Keep long lengths of expensive electrical cord off the ground and out of harm's way with Reelcraft's expanded Series 30000 line, which includes cable storage reels and live power cord. The reels are designed to handle long lengths of 10/3, 12/3 and 16/3 cable.

Reelcraft's Series 30000 storage reels and live power cord reels are constructed of heavy gauge steel and are assembled with vibrationproof, self-locking fasteners to ensure assembly integrity. They undergo a five-stage cleaning process and are individually powder-coated for the highest quality, corrosion-resistant paint adhesion. Suited for indoor, non-weathertight applications only.

Cord/Cable Storage Reels

Cord and cable storage reels are used for storage, unwinding, and winding of conductive cord/cable. The reel is not intended to be live and the power source must be disconnected while reeling/de-reeling to avoid twisting the wires. Series 30000 cable storage reels are available in hand crank only.

Live Power Cord Reels

Live power cord reels have collector rings that allow the reel to wind/unwind the cord/cable with live current without twisting the wires. Live reels offer the advantage of using a reel as an effective piece of operating equipment rather than a simple device for the storage of cable or cord. Series 30000 live power cord reels are available in direct hand crank, bevel gear crank or electric motor-driven rewind.

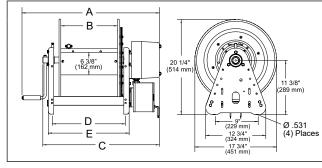




LE312 123 12D







	Dimensions - Size Index												
		1		2	2	;	3	4	ı	į	5		
		in	mm	in	in mm		mm	in	in mm		mm		
1	A	18 ¹ / ₄	464	241/4	616	293/8	746	293/8	746	25	635		
ı	В	6	152	12	305	12	305	12	305	12	305		
(C	N,	/A	N,	/A	233/4	603	233/4	603	233/4	603		
ı	D	93/4	248	15 ³ / ₄	400	15 ³ / ₄	400	15 ³ / ₄	400	15 ³ / ₄	400		
ŀ	E	11	280	17	432	17	432	17	432	17	432		

Model without Cable	Drive Type		Cord S	Specificat	ions		Volts	Amps	Ship Wei	ping ght	Size Index
WILIIUUL GADIE		AWG	mm²	# Cond.	ft	m			lbs	kg	#
CA30106-CS*	Hand Crank	10 12 16	5.211 3.131 1.0524	3 3 3	140 175 425	43 53 130	storage of	nis reel is for rage only. Not nded to be live.		17	1
CA30112-CS*	Hand Crank	10 12 16	5.211 3.131 1.0524	3 3 3	280 350 850	86 106 260	storage of	This reel is for storage only. Not intended to be live.		21	2
LB312 123	Bevel Crank	12	3.131	3	200	61	600	25	51	23	3
LB312 103	Bevel Crank	10	5.211	3	200	61	600	30	52	24	3
LC312 123	Hand Crank	12	3.131	3	200	61	600	25	50	23	4
LC312 103	Hand Crank	10	5.211	3	200	61	600	30	51	23	4
LE312 123 12D	2D Motor Driven**		3.131	3	200	61	600	25	68	31	5
LE312 103 12D	Motor Driven**	10	5.211	3	200	61	600	30	69	31	5

NOTE: Cord must be fully unspooled before use. Actual fill capacities vary with cord O.D. and jacket type. Consult manufacturer for applications requiring cord types other than SO, SOW, or SJO. Reel suited for indoor, non-weathertight applications only. *Power source must be disconnected while reeling/de-reeling. Through shaft on cable storage reels facilitates cable sizes up to .969" O.D. for other sizes, consult manufacturer. **All motor driven models are 12 V DC nonexplosion proof. Other motor options available upon request



Visit us at www.reelcraft.com/catalog

for complete product specifications, available parts and accessories.

Prop 65: MWARNING: Cancer and Reproductive Harm www.P65Warnings.ca.gov.



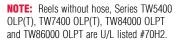
Visit Reelcraft.com/quick-ship for a complete list of Quick Ship Reels - models that can be shipped same day when the order is received by 1:00 PM Eastern Time for quantities of 10 or fewer.



Complete Welding Series | Series TW / STW / BA

(UL)LISTED









Model		ping ight	Hos I.D		Hos O.D		Ho: Len		Pres	sure	Hose Outlet	Reel Inlet	Model without hose	Ship Wei	ping ght	Size
with Hose	lbs	kg	in r	nm	in n	ım	ft	m	psi	bar	in	in	& bumper	lbs	kg	Index #
Oxygen / Acetylene (o	nly) H	ose R	eels													
TW5425 OLP	26	12	1/4	6	.530	13	25	8	200	14	9/16 - 18(F)	1/4 NPT(F)	TW5400 OLP	21	10	1
STW3450 OLP	29	13	1/4	6	.530	13	50	15	300	21	9/16 - 18(F)	9/16 - 18(M)				See pg. 21
TW7450 OLP	50	23	1/4	6	.530	13	50	15	200	14	9/16 - 18(F)	1/4 NPT(F)	TW7400 OLP 🦰	42	19	2
TWHD74050 OLP	50	23	1/4	6	.530	13	50	15	200	14	9/16 - 18(F)	1/4 NPT(F)	Not available with	out hos	se	2
TW7460 OLP	55	25	1/4	6	.530	13	60	18	200	14	9/16 - 18(F)	1/4 NPT(F)	TW7400 OLP 🦰	42	19	2
Series 30000 Hand Cra	nk		1/4	6	.530	13	125	38	200	14	9/16 - 18(M)	1/4 NPT(F)	BA36106 L 50 23		23	4
Series 30000 Hand Cra	nk		1/4	6	.530	13	250	76	200	14	9/16 - 18(M)	1/4 NPT(F)	BA36112 L	57	26	5
Welding Gas - Oxygen	/ Ace	tylene	, Map	p, P	ropane	, Nat	tural a	nd Fu	el Gas	(T-Gr	ade) Hose Red	els				
TW5425 OLPT	26	12	1/4	6	.530	13	25	8	200	14	9/16 - 18(F)	1/4 NPT(F)	TW5400 OLPT	22	10	1
TW7450 OLPT	50	23	1/4	6	.530	13	50	15	200	14	9/16 - 18(F)	1/4 NPT(F)	TW7400 OLPT	43	20	2
TWHD74050 OLPT	50	23	1/4	6	.530	13	50	15	200	14	9/16 - 18(F)	1/4 NPT(F)	Not available with	out hos	se	2
TW7460 OLPT	55	25	1/4	6	.530	13	60	18	200	14	9/16 - 18(F)	1/4 NPT(F)	TW7400 OLPT	43	20	2
TW84100 OLPT	101	46	1/4	6	.530	13	100	30	200	14	9/16 - 18(F)	9/16 - 18(M)	TW84000 OLPT	81	37	3
TW86050 OLPT	90	41	3/8	10	.625	16	50	15	200	14	9/16 - 18(F)	9/16 - 18(M)	TW86000 OLPT	86	39	3
TW86075 OLPT	99	45	3/8	10	.625	16	75	23	200	14	9/16 - 18(F)	9/16 - 18(M)	TW86000 OLPT	86	39	3

Acetylene and fuel gas (red) inlet 1/4" FPT / oxygen (green) inlet 1/4" FPT. 9/16-18 models above are B size. Acetylene/fuel gas side has a LH thread and the oxygen side has a RH thread. Models supplied less hose have male outlets. Maximum temperature 150 °F (65 °C). Reference page 6 for guide arm positions.

Inlet Hose Assemblies

Part	Hose I.D.	Le	ength	End Fittings	Pres	sure	Weight			
Number	in mm	ft	m	in	psi	bar	lbs	kg		
Twin Welding Oxygen/acetylene only (RM grade)										
S600100-2	1/4 dual 6	2	.61	9/16-18 LH/RH(M/F)	200	14	.70	.32		
S600100-4	1/4 dual 6	4	1.22	9/16-18 LH/RH(M/F)	200	14	1.12	.51		
S600100-6	1/4 dual 6	6	1.83	9/16-18 LH/RH(M/F)	200	14	1.90	.86		
Twin Welding	g Mapp, pro	pane	, natura	al and fuel gas (T-grade)					
S601031-2	1/4 dual 6	2	.61	9/16-18 LH/RH(F)	200	14	.70	.32		
S601031-4	1/4 dual 6	4	1.22	9/16-18 LH/RH(F)	200	14	1.12	.51		
S601031-6	1/4 dual 6	6	1.83	9/16-18 LH/RH(F)	200	14	1.90	.86		

	Hose Inlet Connecting Fittings - Optional									
Mod	Model No. Inlet Connection Fittings									
90°		, , , , , , , , , , , , , , , , , , , ,								
90-	S300091	OXYGEN B size 9/16 - 18 RH (M) x 1/4" NPT (M)								
Ctroight		OXYGEN B size 9/16 - 18 RH (M) x 3/8" NPT (M)								
Straight	261372	ACETYLENE/fuel gas - B size 9/16 - 18 LH (M) x 3/8" NPT (M)								

Hose supplied on oxygen/acetylene reels is twin-Siamese type meeting R.M.A. and C.G.A. type V.D., grade RM

Prop 65: 🗥 WARNING: Cancer and Reproductive Harm www.P65Warnings.ca.gov.

Hose Assemblies

Part Number		se D.	Len	gth	Pres	sure	End Fittings	Wei	ght		
	in			m	psi	bar	in	lbs	kg		
Twin Welding Oxygen/acetylene only (RM grade) - LH/RH(F)											
601032-25	1/4	6	25	8	200	14	9/16-18	6.5	3.0		
601032-50	1/4	6	50	15	200	14	9/16-18	12.1	5.5		
601032-60	1/4	6	60	18	200	14	9/16-18	13.3	6.0		
601032-100	1/4	6	100	30	200	14	9/16-18	24.2	11.0		
Twin Weldi	ng M	арр, р	ropane	e, nat	ural ar	nd fue	l gas (T-gra	de) - LH	/RH(F)		
601031-25	1/4	6	25	8	200	14	9/16-18	6.5	3.0		
601031-50	1/4	6	50	15	200	14	9/16-18	12.1	5.5		
601031-60	1/4	6	60	18	200	14	9/16-18	14.4	6.50		
601031-100	1/4	6	100	30	200	14	9/16-18	24.2	11.0		
Advise product to be handled, maximum temperature and pressure fitting size when ordering Caution: Be sure working pressure required does not exceed above ratings											

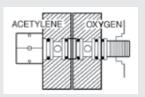
ordering. **Caution:** Be sure working pressure required does not exceed above ratings.

Visit reelcraft.com/quick-ship for a complete list of Quick Ship Reels - models that can be shipped same day when the order is received by 1:00 PM Eastern Time for quantities of 10 or fewer.



Features

- Designed to improve safety in the work area with an increase in productivity and efficiency
- Full flow shaft swivels
- Independent dual swivel body manufactured from aluminum and hard-coated for wear resistance assures positive separation of gases due to its unique design
- Double-sealed, O-rings prevent leakage
- Swivel body and inlet are both permanently identified with machined groves on the acetylene side to assure proper installation
- Durable abrasion and corrosion resistant baked-on red powder-coated finish
- Reel frame, spool and drum are fabricated of heavy gauge steel



Dual swivel is an exclusive Reelcraft design

Independent dual swivel body

manufactured from aluminum and hard coated for wear resistance. Assures positive separation of gases due to its unique design.

Double-sealed, special molded O-rings prevent leakage. Swivel body and inlet are both permanently identified with machined grooves on the acetylene side to assure proper installation. Available with TW5000 and TW7000 series reels.



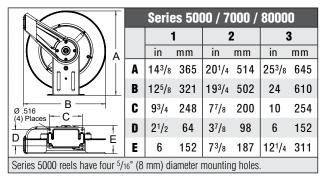


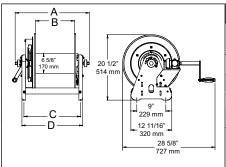
Dual welding. spring driven for high volume of gas

TW84100 OLPT Available in T grade only

"T" Grade Fuel Gas Reels

"T" grade hose reels are used for a wide variety of gases such as mapp gas, propane gas, natural gas and fuel gases. When ordering any welding hose reels you must specify the type of gas being used. To order "T" grade reels, add a suffix "T" to the TW models. Example - TW5425 OLPT.





Series 30000											
	4	1	į	5							
	in	mm	in	mm							
A	15 ⁵ /8	397	215/8	550							
В	6	152	12	305							
C	93/4	248	15 ³ / ₄	400							
D	11	280	17	432							
_	4	_ \									

Four 1/2" (12.7 mm) mounting holes. Overall length with crank handle removed is 173/4" (451 mm).

Visit reelcraft.com/quick-ship for a complete list of Quick Ship Reels - models that can be shipped same day when the order is received by 1:00 PM Eastern Time for quantities of 10 or fewer.



Interactive Reel Catalog

Visit www.reelcraft.com/catalog for complete product specifications, available parts and accessories. Prop 65: A WARNING:

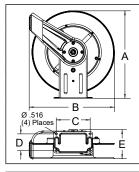
Cancer and Reproductive Harm www.P65Warnings.ca.gov.



Hand Crank / Spring Retractable Cable Welding Reels Series CEA / WC

- Designed to improve safety in the work area with an increase in efficiency and productivity
- Cable reels have a current path through a continuous 400 or 700 AMP, 90 V DC (maximum) rated enclosed slip ring
- · Keeps work area and vehicles better organized, resulting in better space utilization
- Stores cable when not in use, eliminating tangled, kinked welding cables
- Welding cable reels store work lead or electrode lead, up to #4/0, safely and effectively when not in use. Each lead requires a separate reel. When welding also refer to ANSI/Asc Z 49.1
- Maintains proper bend radius of cables, providing longer cable life





	Size Index												
		1	2	2	(3							
	in	mm	in	mm	in	mm							
A	201/4	514	201/4	514	253/8	645							
В	193/4 502		193/4	502	24	610							
C	77/8	200	77/8	200	10	254							
D	37/8	98	37/8	98	6	152							
E	13 ¹ / ₄	337	14	356	15 ⁵ /8	397							





Model

without cable

& bumper

CEA30006

CEA30012

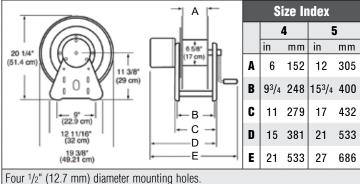
WC7000

WCH7000

WC80001

WC80002

WCH80001



#3/0

(85mm²)

50 15

75 23

ft

#4/0

(107mm²)

50 15

75 23

ft

Caution: If cable reels are to be used for extended periods of time, unwind all cable from reel to prevent heat build-up. For indoor non-weathertight applications only.

Cable Size	Bumper
#2, #1	1-HR1004-A
#1/0, #2/0, #3/0	1-HR1004
#4/0	2-HR1004-3

Prop 65: A WARNING: Cancer and Reproductive Harm www.P65Warnings.ca.gov.



Interactive Reel Catalog

#2

(34mm²)

m

ft

300 91 250 76 200 61 150 46

500* 152 500* 152 400 122

#1

(42mm²)

ft m ft

50 15

75

100 30

23 75 23

Visit www.reelcraft.com/catalog for complete product specifications, available parts and accessories.



Cable Size

#2/0

(67mm²)

m

91

15

23

ft

300

50

75

*May exceed maximum cable length allowable for most welding applications. **NOTE:** Each cable requires separate reel. Reference

#1/0

(54mm²)

50

m

15

Visit reelcraft.com/quick-ship for a complete list of Quick Ship Reels - models that can be shipped same day when the order is received by 1:00 PM Eastern Time for quantities of 10 or fewer.

Shipping

Weight

21

lbs

46

54 24 5

58 26

104 47

58 26

102 46

102 46

Amps

400

400

400

700

400

400

Index

4

1

2

3

3



Multiple Configurations | Safe-T-Reel Series

Hand Crank Reels Up to 150' fuel gas Up to 200' 12/3 cable



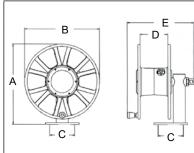
Ideal for applications where space, weight and flexibility are key, these reels are designed for manual winding of air/water/fuel gases hose, electric cord and welding cable. Versatile in function, select configurations to suit specific needs. Safe-T-Reels offer trouble-free management of large capacities of hose or cord.



Side-by-side combinations T-2462-0



Model without cable	AMP	Re Capa		Cal	ble	Shipp Wei		Size Index		
Without Capie		ft m		AWG	Cond	lbs	kg	#		
Single Power Cable - 3 Conductor										
T-1535-003	35	200	61	8	3	18.5	5	1		
T-1535-083-100*	33	100	30	8	3	50	23	1		
T-1535-103-200*	24	200	61	10	3	81	37	1		
T-1535-123-100*	25	100	30	12	3	46	21	1		
T-1535-123-200*	20	200	61	12	3	71	32	1		
*Includes cable.										



	Dimensions - Size Index								
		1		2		3			
1		in	mm	in	mm	in	mm		
	A	19	483	19	483	19	483		
	В	18	457	18	457	18	457		
	C	6	152	6	152	6	152		
	D	61/2	165	61/2	165	12 ¹ / ₂	165		
	E	15 ³ / ₄	401	16 ¹ / ₄	412	213/4	552		
	Foi	ır 1/2" (12 7 mn	n) diame	eter moi	ıntina h	oles		

Model without hose		se D.	Ho: O.I		Re Capa		Pres	sure		ping ight	Size Index
MICHOUL HOSE	in	mm	in	mm	ft	m	psi	bar	lbs	kg	#
Single Spool Air/	Water	Hose	Reels	Max	imum	tempe	rature ⁻	150 °F	(65 °C	;)	
T-1115-08	1/2	13	.844	21	150	46	300	21	18	8	1
T-1116-08	1/2	13	.844	21	250	76	300	21	22	10	3
T-1117-12	3/4	19	1.188	30	50	15	250	17	18	8	1
T-1118-12	3/4	19	1.188	30	75	23	250	17	22	10	3
Single Spool Oxy	gen/A	cetyle	ne T-Gı	ade S	eals	Maxi	mum te	empera	ture 1	50 °F	(65 °C)
T-1225-04	1/4	6	.530	13	150	45	200	14	19	9	2
T-1225-04-100T*	1/4	6	.530	13	100	30	200	14	44	20	2
T-1226-06	3/8	10	.625	16	100	30	200	14	19	9	2
*Includes hose.	*Includes hose.										

Detail of heavy duty shaft with tapered roller bearing for high rigidity



Shaft sizes are 1" to 1.25" in diameter, supported by tapered roller bearings with 2" to 2.3" housings.

T-1225-04-100T

Model without	AMP	Reel Capacity		Shipping Weight		Size Index		
cable		ft	m	lbs	kg	#		
Single Welding	Cable 6	00 V, 2/	'0 Cable	!				
T-1460-0	300	200	61	32	15	2		
Dual Side-by-S	ide Weld	ing Cab	le (2)	600 V, 2	/0 Cabl	е		
T-2462-0	250	200	61	51	23	5		
Dual Stacked \	Nelding (Cable (2	600 (V, 2/0 C	able			
T-2464-0	250	200	61	62	28	4		
Dual Side-by-S	Dual Side-by-Side Power Cable/Air Hose							
T-2735-2-0*	35	200	61	40	18	5		
1-2100-2-0	- 55	150	45	10	10			
*Air hose side has 1/2" (12.7mm) inlet.								

Dimensions - Size Index							
⊢ B →	E -		4		—B—		5
	D1		in	mm		in	mm
	() () () () () () () () () ()	A	38	965	A 200	19	483
		В	18	457		18	457
A	(T) (See	C	6	152	EDT E EDT	6	152
		D	61/2	165		61/2	165
C	C	E	16 ¹ / ₄	737	B (2)	29	737
Four 1/2" (12.7 mm)	diameter mounti	TCT					

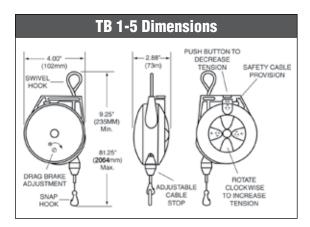
Caution: Compressed air hoses should not be converted to oxygen service. Compressed air hoses are often contaminated with an oil coating, which can react explosively when oxygen is introduced. Oxygen/Acetylene cannot be combined with welding cable or power cord. Note: Models listed are without hose and/or cable except where listed. Weights listed above are actual product weight without packaging materials. Safe-T-Reels are available with cable or hose and in various combinations. Please consult Reelcraft customer service for additional information.

Prop 65: 🗥 WARNING: Cancer and Reproductive Harm www.P65Warnings.ca.gov.

Visit Reelcraft.com/quick-ship for a complete list of Quick Ship Reels - models that can be shipped same day when the order is received by 1:00 PM Eastern Time for quantities of 10 or fewer.

Top Five Benefits

- 1. Balances the weight of assembly tools, making them nearly weightless
- 2. Reduces operator fatigue
- 3. Improves safety and ergonomics
- 4. Increases productivity by keeping tools positioned for immediate use with minimal operator motion
- 5. Reduces tool damage by preventing tools from being accidentally dropped

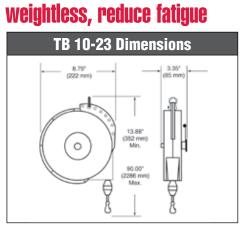


	Cable Length*		Shipping Weight		
lbs	kg	ft	m	lbs	kg
0.0 - 1.5	0.0 - 0.7	6	1.8	1.0	0.5
1.5 - 3.0	0.7 - 1.4	6	1.8	1.0	0.5
3.0 - 5.0	1.4 - 2.3	6	1.8	1.5	1
	lbs 0.0 - 1.5 1.5 - 3.0 3.0 - 5.0	0.0 - 1.5	Load Len lbs kg ft 0.0 - 1.5 0.0 - 0.7 6 1.5 - 3.0 0.7 - 1.4 6 3.0 - 5.0 1.4 - 2.3 6	Load Length* lbs kg ft m 0.0 - 1.5 0.0 - 0.7 6 1.8 1.5 - 3.0 0.7 - 1.4 6 1.8 3.0 - 5.0 1.4 - 2.3 6 1.8	Load Length* Wei lbs kg ft m lbs 0.0 - 1.5 0.0 - 0.7 6 1.8 1.0 1.5 - 3.0 0.7 - 1.4 6 1.8 1.0

*Cable lengths listed are "active" or "working" cable. Safety tool clip and cable stop included. Maximum temperature 150 °F (65 °C).

Model	Min - Max Load		Cable Length*		Shipping Weight		Ratchet Lock
	lbs	kg	ft	m	lbs	kg	LUGK
Constant Pu	II Reels - ma	y be adjusted to I	oalance	through 6	-18 in (15	2-457 mn	n) range.
TB 10	5.0 - 10	2.3 - 4.5	8	2.4	9	4	NO
TB 12	8.0 - 12	3.6 - 5.4	8	2.4	10	4.5	NO
TB 15	10 - 15	4.5 - 6.8	8	2.4	10	4.5	NO
TB 23	16 - 23	7.2 - 10.4	8	2.4	10	4.5	NO
Reels with F	Ratchet Loc	k - retract tool	upward	when ma	anually re	leased.	
TBL 10	5.0 - 10	2.3 - 4.5	8	2.4	9	4	YES
TBL 12	8.0 - 12	3.6 - 5.4	8	2.4	10	4.5	YES
TBL 15	10 - 15	4.5 - 6.8	8	2.4	10	4.5	YES
TBL 23	16 - 23	7.2 - 10.4	8	2.4	10	4.5	YES
*Cable lengths lis	sted are "active"	or "working" cab	le. Safet	y tool clip	and cable	stop inc	luded.

Medium Duty TB 05 Heavy Duty **TBL 10** Bumper - \$602413 **Safety Clip - 261241** Bright zinc plated steel cable and safety latch for tool attachment and other uses. Measures 2.375" (60 mm) long. Included with each model. Tool balancers make tools nearly





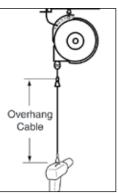
Optional Accessories

Cables can be combined for added length

Overhang Cable						
Model No. Length						
600605-3	3.0 ft / 91.5 cm					
600605-5	5.0 ft / 152.4 cm					
Safety Cable/Chain						
600603*	1.0 ft / 30.5 cm					
600604**	1.0 ft / 30.5 cm					
*Nylon covered steel cable (1 to 6 lbs models)						
**Steel link chain (1	**Steel link chain (10 to 23 lbs models)					



Strongly recommended, secondary steel cable or steel link chain. Prevents balancer from accidental fall. Balancers have extra holes for cable or chain.



Nylon covered steel cable with safety clip. Brings tools closer to work area without unwinding cable from reel or mounting reel at lower

Prop 65: 🗥 WARNING: Cancer and Reproductive Harm www.P65Warnings.ca.gov.



Visit reelcraft.com/quick-ship for a complete list of Quick Ship Reels - models that can be shipped same day when the order is received by 1:00 PM Eastern Time for quantities of 10 or fewer.



Maximum temperature 150 °F (65 °C)

Special Powder Coat Paint Colors

Special Powder Coat Paint ColorsCustomize your small or large frame reel color with special paint options

Reelcraft is most well-known for its bright red reels, but we also paint secondary colors and special order colors. Reelcraft uses a rigorous cleaning process on raw parts prior to paint. After this process is complete, parts are then coated with a high quality, durable polyester powder coat paint for a uniform, corrosion resistant finish that will last through years of service.

Reelcraft frequently paints secondary colors - white, black, blue and gray. There is no set-up charge for secondary colors, only a variable per unit charge. We thoroughly clean our booths and tools prior to painting special order colors therefore require a one-time set-up charge in addition to the variable per unit charge.



RT650-OLP-40BL



RT650-OLP-35BK



RT650-OLP

Primary Colors - NO CHARGE

Reelcraft is most well-known for its bright red reels, but we also paint gray on large frame reels at no extra charge. Gray must be specified at time of order.

Large Frame Reels



Gray **39GY** RAL 7035

Small Frame Reels



Secondary Colors

Reelcraft frequently paints secondary colors. There is no set-up charge for secondary colors, only a variable per unit charge and a possible increase in lead time. *Reels with secondary colors cannot be returned.

Large Frame Reels

White 17WH RAL 9003

Black **35BK** RAL 9005



Silver 37SR

Small Frame Reels

White 17WH RAL 9003

Black 35BK RAL 9005



Gray **39GY RAL 7035**

Special Order Colors

We thoroughly clean our booths/tools prior to painting special order colors and thus require a set-up charge in addition to the variable per unit charge. Contact Reelcraft for additional colors not listed. Be aware that special paint may add to lead time.

*Reels with special order colors cannot be returned

Large Frame Reels

Orange

550R

RAL 2009

Gray Primer **26GY**

Green

45GN

Sunshine Yellow 42YE RAL 1023 Bronze 47BZ

> Forrest Green **48GN**

igh Gloss
Black
Black
BL 9005
BRAL 9005
BRAL 9005

Green 20GN

Small Frame Reels

Silver 37SR

Gray Primer **26GY** Sunshine Yellow 42YE RAL 1023

Bronze 47BZ

High Gloss Black **43BK** Hunter Green **45GN** RAL 6004 Orange 550R RAL 2009

Forrest Green 48GN RAL 6006

Burgundy 12BG RAL 3003

Green 20GN

Rewind Motors

Part No.	Specification								
Electric Moto	Electric Motors								
S260409	Reversible type, 12 V DC 1/3 HP								
260450	Reversible type, 24 V DC 1/4 HP								
Explosion Pr	oof Electric Motors (Class 1 Group D Division 1)								
S260430	Reversible type, single phase, explosion proof 115 V AC 0.40 HP.								
S260626	24 V DC 2/3 HP. Electric motor reversible type. Explosion proof.								
S260583	12 V DC 2/3 HP. Electric motor reversible type. Explosion proof.								
Air Motors									
260428	4 AM delivers up to 1 ¹ / ₂ HP, 1/4" NPTF (F) inlet								
260429	6 AM delivers up to 4 HP, 1/2" NPTF (F) inlet								
Hydraulic M	Hydraulic Motor								
370066	1021 RPM, 668 lb-in, 2400 psi, 2.2 in ³ intermittent 1800 psi continuous								

Additional Accessories

Part No.	Specification	Use with Motor							
Control Val	Control Valves								
260454	Pneumatic on/off flow control valve assembly, 1/4" NPTF (F) inlet for 4 AM compressed air motors. Recommend using a filter, regulator, and lubricator with compressed air motors.	260428							
260455	Same as above with 3/8" NPTF (F) inlet and outlet for 6 AM motors.	260429							
Circuit Brea	Circuit Breaker								
S260422	40 AMP, manual reset button must be pressed firmly to reset	S260409 260450							
Starting So	lenoid								
S260426	12 V DC for activation of motor	S260409 S260583							
370018	24 V DC for activation of motor	260450 S260626							
Mounting B	racket								
260532	Combination for circuit breaker, solenoid and starting switch	4							

Operating Switches and Accessories

Ohei.ari	ing Switches and Accesso	
Part No.	Specification	Use with Motor
Push Butt	ton Switch	
S600870	115/230 V AC, 10 AMP fuse	S260430
600811	12/24 V DC, up to 1/3 HP, breaker and relay	S260409 260450
\$600808	600811 switch with bracket, 12/24 V DC	S260409 260450
600869	12/24 V DC, up to 2/3 HP	S260626 S260583
260424	Momentary contact with rubber cap, 12/24 V DC, non-explosion proof	Any DC motor
260425	Momentary contact, class 1 group D, 115/230 V AC. May also be used with solenoid for 12 or 24 V DC.	Any explosion proof motor
Speed Co	ntrol Switch	
600871	115/230 V AC, 10 AMP	\$260430
600866	12/24 V DC	Any DC motor
Push Butt	ton Switch with Speed Control	
S600872	115/230 V AC, 10 AMP	S260430
600873	115/230 V AC, 10 AMP fuse, forward/reverse adjustable speed control	\$260430
600867	DC, 25 AMP, up to 1/3 HP	S260409
600868	DC, 40 AMP circuit breaker, up to 2/3 HP	S260583
Junction	Вох	
370200	For explosion proof motor	Any explosion proof motor
Chain Sh	rouds	
S600518	Optional chain shroud for Series 30000 and Series 1200 reels.	
S261746	Optional chain shroud for Series 2400, 3700, and 3900 reels.	100

^{*}Reference reelcraft.com for detailed specifications.



Cancer and Reproductive Harm - www.P65Warnings.ca.gov.



Reel Accessories | Roller Hose Guides / Mounting Options

Roller Hose Guide Assemblies

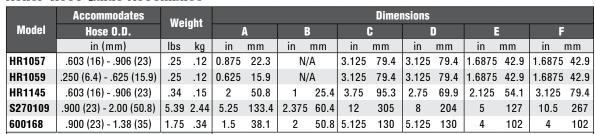


HR1057 / HR1059

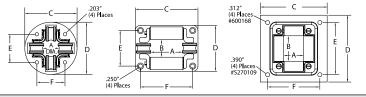


HR1145





These four-way roller guide assemblies are for use with reels on cabinet door openings and for similar locations where sharp edges may cut or damage the hose. The four-way design permits pulling or retracting hose at any angle. Model S270109 has nylon rollers mounted on an 11 gauge steel frame with pre-drilled mounting holes.



Note: A hose bumper should be used with the four-way roller hose guide assemblies to prevent damage to rollers and nozzles

Additional Accompanies

Additional Acces	SSOPIES Not intended for mo	obile applications.				
	340° Pivot Base	For Reel Series	Part #			
\$600608	Aligns reel to the direction of hose or cord run. May be mounted with reel upright or hanging. Weight 10 lbs (5 kg). Note: Use if hoses or	RT / 4000 / 5000 / 5005 / 7000 / HD70000	S600608			
	cords are pulled at more than 45°. Refer to www.reelcraft.com/ accessories for dimensional	80000 / D80000 / 30006	600801			
600801	information.	30012	600801-12			
600801-12	330° Pivot Base Aligns reel to the direction of cord run. Use if cords are pulled at more than 45°.	L NM400	263109			
Y	Wall-Mounted Universal	For Reel Series	Part #			
600992	Swing Bracket Bracket will pivot approximately	RT	600992			
	180°. All steel construction with a	4000 / 5000	600993			
	durable baked on powder coat finish. Weight 6 lbs (3 kg). Note: Use if hoses or cords are pulled at more than 45°.	RT / 4000 / 5000 / 5005 / 7000 / HD70000	600626			
600626	Note: Not for overhead mounting. Refer to www.reelcraft.com/ accessories for dimensional information.	80000 / D80000 / DP5000 / DP7000	600980			
	Top Mounting Channels and Beam Clamps 600370 Top channel and beam clamps - for one reel					



600295




Top channel and beam clamps - for one reel 600295 Top channel and beam clamps - for two reels For mounting Series 7000 reels to an I-beam or overhead support. Mounting channels can be mounted end to end to mount three or more reels. To permit the mounting of Reelcraft Series RT, 4000, 5000, 5005 and electric cord reels on mounting channel, an adaptor assembly must be used (#600230).

600230 Adaptor Assembly

Used with top channels and beam clamps only.

Roller Guide Assemblies





Spools and blocks are chrome-plated to resist corrosion and abrasion. Rollers speed handling and reduce wear on hose. All painted parts are finished with durable abrasion resistant baked-on powder coat. Delrin bearing surfaces give a quiet operation with minimum wear and all features combine to give trouble-free maximum service life.

For the special HDPE rollers, add a "U" at the end of the part number. (Example: S600693-1U)



`		,						
	e Reel ol Size	Bottom Wind Roller bracket assembly	Top Wind Roller bracket assembly	Multi Position Roller bracket assembly				
in	mm	model number	model number					
Series 30000 - Four Way Rollers								
6	152	S600693-1	S600692-1	S600533-1				
12	305	S600693-2	S600692-2	S600533-2				
18	457	S600693-3	S600692-3	S600533-3				
22	559	S600693-4	S600692-4	S600533-4				
28	711	S600693-5	S600692-5	S600533-5				
Serie	s 3000	0 - Three Way	Rollers					
6	152	S602132-1	S602133-1					
12	305	S602132-2	S602133-2					
18	457	S602132-3	S602133-3					
22	559	S602132-4	S602133-4					
28	711	S602132-5	S602133-5					

Bottom wind and top wind may be used with all models except bevel crank. Multi position may not be used on models with a chain guard or Series

Prop 65: 🗥 WARNING:

Cancer and Reproductive Harm - www.P65Warnings.ca.gov.

North America and Corporate Headquarters

2842 E. Business Hwy 30 Columbia City, IN 46725

Customer Service: 855-634-9109 Ph: 800-444-3134 • Fax: 800-444-4587 Ph: 260-248-8188 • Fax: 260-248-2605

reelcraft@reelcraft.com www.reelcraft.com

Latin America and the Middle East

Thompson International, Inc. P.O. Box 12958, Ft. Wayne, IN 46866 Ph: 260-489-1685 • Fax: 260-489-0203 info@t-i-i.com

www.reelcraft.com/latinamerica

Pacific Rim

P.O. Box 53776, Clark Freeport Zone Philippines 2023 Ph: +63 (45) 625-6624 Fax: +63 (45) 321-0643 rap@comclark.com

www.reelcraft.com/asia

Europe

Unit 17 ◆ Cronin Courtyard
Weldon South Industrial Estate
Corby ◆ Northamptonshire NN18 8AG
United Kingdom
Ph: +44 (0) 1536 406999
Fax: +44 (0) 1536 406777
europe@reelcraft.com

www.reelcraft.com/europe

China

Reelcraft Changzhou Co., Ltd.
Building C, No. 229 HeHai West Road
Changzhou, Jiangsu, China 213022
Ph: +86 (519) 8512 2391 ext. 8002
Fax: +86 (519) 8512 9309
rco@reelcraftchina.com
www.reelcraftchina.com

Australia

PO Box 6463 BC, Blacktown NSW 2148, Australia Ph: +61 (2) 9621 8988 Fax: +61 (2) 9621 7688 sales@recoila.com www.reelcraft.com

